

Catalogue of medicine cabinets, folding chairs, folding tables, furniture and wooden ware specialties, 1925-1926. 1925

Dillingham Manufacturing Company Sheboygan, Wisconsin: The Company, 1925

https://digital.library.wisc.edu/1711.dl/LHSLOGKN2CGUJ8H

This material may be protected by copyright law (Title 17, US Code).

Original material owned by Mead Public Library.

For information on re-use see: http://digital.library.wisc.edu/1711.dl/Copyright

The libraries provide public access to a wide range of material, including online exhibits, digitized collections, archival finding aids, our catalog, online articles, and a growing range of materials in many media.

When possible, we provide rights information in catalog records, finding aids, and other metadata that accompanies collections or items. However, it is always the user's obligation to evaluate copyright and rights issues in light of their own use.

1925

ESTABLISHED 1857

1926

DILLINGHAM

MANUFACTURING COMPANY

S R 684.1029 D584c

SHEBOYGAN, WISCONSIN U. S. A. SHEBOYGAN REFERENCE/BASEMENT S R 684.1029 D584c Dillingham Manufacturing Com

Dillingham Manufacturing Company Catalogue of medicine cabinets, fol ding chairs, folding tables, furnit ure and wooden ware specialties, 19



EPJOLADOP



CATALOGUE OF

Medicine Cabinets, Folding Chairs, Folding Tables
Furniture and Wooden Ware Specialties

1925-1926


DILLINGHAM MANUFACTURING CO.

SHEBOYGAN, WISCONSIN, U. S. A.

SALESROOMS

CHICAGO American Furniture Mart SAN FRANCISCO 608 Howard Street BOSTON 60 India Street






VIEW OF FACTORY AT SHEBOYGAN, WISCONSIN






DILLINGHAM DOVETAIL CONSTRUCTION





Blind Dovetail open



Blind Dovetail closed



Visible Dovetail closed

THE exclusive use of the blind and visible dovetail joints in the construction of all Dillingham cabinets and the knowledge of perfect enameling produces a product unrivaled in quality.

In addition to added strength this construction affords, it also provides a clear, smooth surface for the white enamel finish eliminating entirely the open joints so prominent and frequently seen on cabinets of cheaper and inferior manfacture.

The line of wall and recessed cabinets is extensive and complete—offering you a wide range of styles and prices to meet all your requirements in medicine and bathroom cabinets.




No. 863 MEDICINE CABINET

Size 13x5¼ inches. Height 16½ inches. Hardwood, Golden Finish. Hardwood Panel, 10x14 inches. Weight, one in a carton, 9 pounds.

No. 864 MEDICINE CABINET

Same Size and Finish as No. 863. Plain American Mirror, 10x14 inches.





No. 864½ MEDICINE CABINET

Size 13x5¼ inches. Height 16½ inches. White Enamel Finish. Plain American Mirror, 10x14 inches. Weight, one in a carton, 9 pounds.

No. 863½ MEDICINE CABINET

Same Size and Finish as No. 864½. White Enamel Wood Panel, 10x14 inches.



No. 867 MEDICINE CABINET


Size $13\frac{1}{2}x5\frac{3}{4}$ inches. Height $19\frac{1}{2}$ inches. Hardwood, Golden Finish. Hardwood Panel, 10x16 inches. Weight, one in a carton, 11 pounds.

No. 868 MEDICINE CABINET

Same Size and Finish as No. 867 Plain American Mirror, 10x16 inches.



Arrangement of Shelves



No. 8681/2 MEDICINE CABINET

Size 13½x5¾ inches. Height 19½ inches. White Enamel Finish.

Plain American Mirror, 10x16 inches. Weight, one in a carton, 11 pounds.

No. 8671/2 MEDICINE CABINET

Same Size and Finish as No. 868½. White Enamel Wood Panel, 10x16 inches.






Size 14x7 inches. Height 23 inches. Hardwood, Golden Finish. Hardwood Panel, 10x17 inches. Weight, one in a carton, 15 pounds.

No. 380 MEDICINE CABINET

Same Size and Finish as No. 375. Plain Plate Mirror, 10x17 inches. Weight, one in a carton, 17 pounds.



Arrangement of Shelves



No. 3801/2 MEDICINE CABINET

Size 14x7 inches. Height 23 inches. White Enamel Finish.
Plain Plate Mirror, 10x17 inches.
Weight, one in a carton, 17 pounds.

No. 375½ MEDICINE CABINET

Same Size and Finish as No. 380½. White Enamel Wood Panel, 10x17 inches. Weight, one in a carton, 15 pounds.



No. 871 MEDICINE CABINET

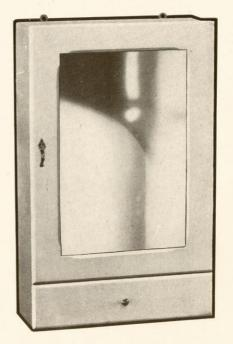
Size 16x7 inches. Height 26½ inches. Hardwood, Golden Finish. Hardwood Panel, 12x18 inches. Weight, one in a carton, 23 pounds.

No. 872 MEDICINE CABINET

Same Size and Finish as No. 871. Plain Plate Mirror, 12x18 inches. Weight, one in a carton, 26 pounds.



Arrangement of Shelves



No. 8721/2 MEDICINE CABINET

Size 16x7 inches. Height 26½ inches. White Enamel Finish. Plain Plate Mirror, 12x18 inches. Weight, one in a carton, 26 pounds.

No. 871½ MEDICINE CABINET

Same Size and Finish as No. 872½. White Enamel Wood Panel, 12x18 inches. Weight, one in a carton, 23 pounds.




No. 341 TOWEL CABINET
Size 15x6 inches. Height 21 inches.
Hardwood, Golden Gloss Finish.
Plain Plate Mirror 10x14 inches.
Compartments for Clean and Soiled Towels.
Shelf for Brush, Comb and Soap.
Nickel Plated Towel Rod.
Weight, one in a carton, 21 pounds.

No. 841½ TOWEL CABINET Same Size and Style as No. 841. White Enamel Finish.




Arrangement of Shelves



No. 848½ MEDICINE CABINET
Size 15¼x5¾ inches. Height 19 inches.
White Enamel Finish.
Plain Plate Mirror, 10x14 inches.
Weight, one in a carton, 18 pounds.

No. 848 MEDICINE CABINET

Same Size and Style as No. 848½. Made of Hardwood, Golden Gloss Finish.



No. 860½ MEDICINE CABINET

Size 12½x4½ inches. Height 15½ inches. White Enamel Finish.

Plain Plate Mirror, 9x12 inches.


Weight, two in a carton, 16 pounds.

No. 8621/2 MEDICINE CABINET

Same Size and Finish as No. 860½. Plain American Mirror, 9x12 inches.




Arrangement of Shelves



No. 866½ MEDICINE CABINET

Size 13x5¼ inches. Height 16½ inches. White Enamel Finish. Plain Plate Mirror, 10x14 inches. Weight, one in a carton, 11 pounds.



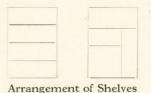
No. 870½ MEDICINE CABINET

Size 13½x5¾ inches. Height 19½ inches.

White Enamel Finish.

Plain Plate Mirror, 10x16 inches.


Weight, one in a carton, 15 pounds.



No. 874½ MEDICINE CABINET
Size 16x6 inches. Height 20 inches.
White Enamel Finish.
Plain Plate Mirror, 12x16 inches.
Weight, one in a carton, 17 pounds.

No. 874 MEDICINE CABINET

Same Size and Style as No. $874\frac{1}{2}$. Made of Hardwood, Golden Gloss Finish.

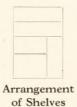



No. 8141/2 MEDICINE CABINET

Size 16x6½ inches. Height 22½ inches. White Enamel Finish.
Plain Plate Mirror, 12x14 inches.
Nickel Plated Towel Rod.
Weight, one in a carton, 20 pounds.

No. 814

Same Size and Style as No. 814½. Made of Hardwood, Golden Gloss Finish.



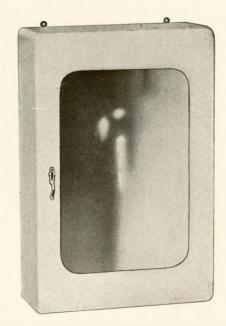


No. 844½ MEDICINE CABINET

Size 14x6 inches. Height 24 inches. White Enamel Finish. Plain Plate Mirror, 8x14 inches. Weight, one in a carton, 20 pounds.

No. 844

Same Size and Style as No. $844\frac{1}{2}$. Made of Hardwood, Golden Gloss Finish.




No. 8101/2 MEDICINE CABINET


Size 16x6½ inches. Height 24 inches. White Enamel Finish. Plain Plate Mirror, 12x18 inches. Weight, one in a carton, 24 pounds.

No. 810

Same Size and Style as No. 810½. Made of Oak, Golden Gloss Finish.



Arrangement of Shelves

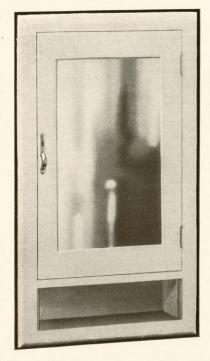


No. 8201/2 CORNER MEDICINE CABINET

Size $18x12\frac{1}{2}$ inches. Height $22\frac{1}{2}$ inches. White Enamel Finish. Plain Plate Mirror, 8x16 inches. Weight, one in a box, 29 pounds.

No. 820

Same Size and Style as No. 820½. Made of Hardwood, Golden Gloss Finish.



No. 8541/2 BATHROOM CABINET

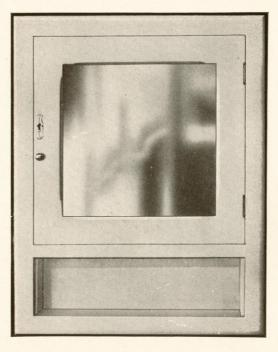
Size Outside 5x16 inches. Height 28½ inches. This Cabinet can be hung on wall or recessed in wall. Size of opening for Recessed Cabinet, 14x4 inches. 26½ inches high.

White Enamel Finish. Nickel Trimmings.

White Enamel Finish. Nickel Trimmings.
Plain Plate Mirror, 10x17 inches.
Weight, one in a box, 26 pounds.




Arrangement of Shelves



No. 855½ BATHROOM CABINET


White Enamel Finish. Nickel Trimmings.
Two Polished Plate Glass Shelves, 3½x17¾ inches.
Plain Plate Mirror, 14x14 inches.
Size, Outside 22x5 inches. Height 28¼ inches.
Size of opening for recessed Cabinet, 19½x4 inches.
26 inches high.





No. 8431/2 BATHROOM CABINET


White Enamel Finish. Nickel Trimmings.
Two Polished Plate Glass Shelves, 3½x13½ inches.
Plain Plate Mirror, 10x12 inches.
Size, Outside 17½x5 inches. Height 20 inches.
Size of opening for Recessed Cabinet 15½x4 inches.
17½ inches high.
Weight, one in a box, 21 pounds.



No. 8451/2 BATHROOM CABINET

White Enamel Finish. Nickel Trimmings.
Three Polished Plate Glass Shelves, 3½x15¾ inches.
Plain Plate Mirror, 12x16 inches.
Size, Outside 19½x5 inches. Height 24 inches.
Size of opening for recessed Cabinet, 17½x4 inches.
22 inches high.
Weight, one in a box, 28 pounds.







No. 846½ BATHROOM CABINET

White Enamel Finish. Nickel Trimmings.
Three Polished Plate Glass Shelves, $3\frac{1}{8}$ x17 $\frac{3}{8}$ inches.
Plain Plate Mirror, 14x20 inches.
Size, Outside, $21\frac{3}{4}$ x5 inches. Height, $27\frac{1}{4}$ inches.
This Cabinet can be hung on wall or recessed in wall.
Size of opening for Recessed Cabinet, 19x4 inches.
25 inches high.

Weight, one in a box, 44 pounds.

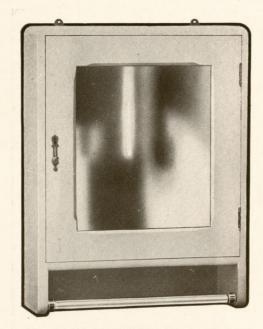


Arrangement of Shelves



No. 876½ MEDICINE CABINET
Size 18x6½ inches. Height 28 inches.
White Enamel Finish.
Plain Plate Mirror, 12x24 inches.
Weight, one in a box, 42 pounds.

DILLINGHAM Manufacturing Company Established 1857 SHEBOYGAN-WISCONSIN

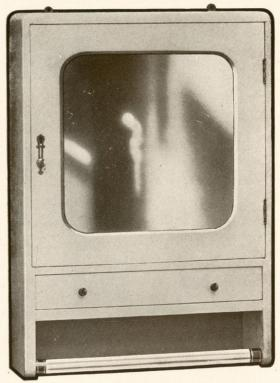


No. 8341/2 BATHROOM CABINET

Size 17½x5½ inches. Height 23¼ inches.
White Enamel Finish.
Plain Plate Mirror, 12x14 inches.
Two Polished Plate Glass Shelves, 4x15⅓ inches.
¾ inch Glass Towel Rod.
Nickel Plated Trimmings.
Weight, packed one in a box, 33 pounds.



Arrangement of Shelves



No. 836½ BATHROOM CABINET

Size 19x5½ inches. Height 27 inches.


White Enamel Finish.

Plain Plate Mirror, 14x14 inches.

Three Polished Plate Glass Shelves, 4x17¾ inch Glass Towel Rod.

Nickel Plated Trimmings.


Weight, packed one in a box, 42 pounds.



No. 8041/2 MEDICINE CABINET Size 27x7 inches. Height 24 inches. White Enamel Finish. Plain Plate Mirrors, 8x14 inches. Weight, one in a box, 52 pounds.



of Shelves



No. 8021/2 MEDICINE CABINET Size 33x7½ inches. Height 26 inches. White Enamel Finish. Plain Plate Mirrors, 10x14 inches. Weight, one in a box, 62 pounds.



DILLINGHAM POPULAR FOLDING CHAIRS

The Strongest, Most Comfortable Light Weight Folding Chairs Ever Made

IT HAS taken more than thirty-five years experience, the development of a great deal of special machinery and all the manufacturing resources of this 67 year old concern to bring the Dillingham folding chair up to its present high state of development.

Comfort, beauty and strength are built into them so that today they are the acknowledged leaders wherever comfortable, light weight, durable chairs are used or sold.

Massive steam presses, built especially for this one task, bend the back posts of birch. There is no breakage; no impairment of the perfectly shaped and finished legs. Any one of the chairs will hold the weight of two 200 pound men—and there is nothing to get out of order or to weaken as the chair undergoes useage.

Seats are curved to fit the body. So is the back. The chair is as comfortable as any ordinary chair—more comfortable, in fact, for the purposes for which it is used. The patented construction makes the pinching of ones fingers impossible. Dillingham folding chairs are light in weight too and easy to handle and pack.

Particular attention has been paid to their appearance. Finished regularly in Natural, Fumed, Antique Grey or Mahogany, they harmonize perfectly with the regular furnishings of the home.



PATENTED JUNE 14, 1922

A Section of No. 1150 Chairs

We can furnish our Nos. 1150, 1170½, 1170 and 1180 Chairs in sections of two, three, four or five as shown in above cut.



Patented June 14, 1922



SIX IN A BUNDLE

Back Posts Steam Bent.
Height open 34 inches, folded 37 inches.
Width of chair, 15½ inches.
Height of seat from floor, 18 inches.
Weight, each 7 pounds.
Made of Birch, Finished: Natural,
Fumed, Mahogany, or Antique Grey.



Patented June 14, 1922

No. 1150 IMPROVED FOLDING CARD CHAIR Slat Seat and Slat Back

The strongest, most comfortable light weight Folding Chair manufactured. Folds very compact and is absolutely noiseless. Our most popular chair. Suited for all purposes.

No. 1170 IMPROVED FOLDING CARD CHAIR Veneer Seat, Slat Back

The strongest, most comfortable light weight Folding Chair manufactured. Folds very compact and is absolutely noiseless. Expecially adapted for Lodges, Churches, Hotels and Club Rooms.



Patented June 14, 1922

37 inches.
Width of chair, 15½ inches.
Height of Seat from Floor,
18 inches.
Weight, each 7½ pounds.
Made of Birch, Finished:
Natural, Fumed, Mahogany,
or Antique Grey.

Back Posts Steam Bent. Height, open 34 inches, folded



Patented June 14, 1922

No. 1170½ IMPROVED FOLDING CARD CHAIR Veneer Seat, Slat Back

Seat covered with Green Brussels Carpet or Padded Seat covered with Brown, Green, Black or Grey Artificial Spanish Grained Leather.

The strongest, most comfortable light weight Folding Chair manufactured. Folds very compact and is absolutely noiseless. Especially adapted for Lodges, Churches, Hotels and Club Rooms.

No. 1180 IMPROVED FOLDING CARD CHAIR Upholstered Seat and Back


Ideal for renting purposes, where a high grade chair is desired, as the style and finish of this chair does not clash with the best of home furnishings. Seat and Back covered with Green Brussels Carpet or Padded Seat and Back covered with Brown, Green, Black or Grey Artificial Spanish Grained Leather.





No. 122 FOLDING CHAIR Slat Seat

Height, open 34 inches, folded 39 inches.
Width of chair, 16 inches.
Height of seat from floor, 17 inches.
Weight, each 7½ pounds.
Made of Birch, Finished Natural, Fumed,
or Mahogany.
Folds perfectly flat and is easily opened and closed.
Adapted for all purposes.





Steam Bent Back Posts.
Height, open 25 inches, folded 28 inches.
Width of chair, 14 inches.
Height of seat from floor, 14 inches.
Weight, each 4½ pounds.
Made of Birch, Finished Natural, Fumed or Red.
A good strong serviceable chair, adapted for use wherever the little folks are assembled.





No. 45-80

COMBINATION CARD AND LUNCH SET


FOUR NO. 1180 FOLDING CHAIRS Upholstered Seats and Backs ONE NO. 45 FOLDING TABLE Top Covered with Artificial Leather

Finished, Fumed, Mahogany or Antique Grey.
Chairs upholstered in brown, green, black or grey artificial leather.
Table Tops covered with brown, green, black or grey artificial leather.

Specify on your order finish wanted and color of upholstery.


FOUR CHAIRS AND ONE TABLE PACKED IN INDIVIDUAL CARTON





No. 121/2 FOLDING TABLE


Size 18x36 inches. Height 25 inches. Hardwood, Natural or Fumed Finish. Yard Measure. Rock Elm Wood Spring. Weight, packed six in a crate, 103 pounds.



No. 12 FOLDING TABLE


Size 18x36 inches. Height 25 inches. Hardwood, Striped Top. Natural Finish. Yard Measure. Rock Elm Wood Spring. Weight, packed six in a crate, 103 pounds.






No. 6 FOLDING TABLE

Size 23x40 inches. Height 27 inches.
Hardwood, Striped Top. Gloss Finish. Yard Measure.
Nickeled Chair Glides on Legs.
Knuckle Joint Braces.
Weight, six in a crate, 130 pounds.



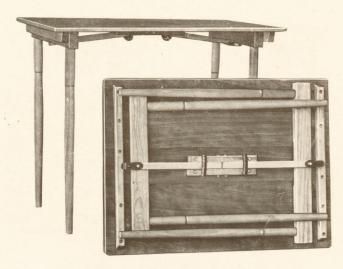
No. 49 FOLDING TABLE

Elm, Natural Finish. 1¾ inch Turned Hardwood Legs.
Four Rock Elm Wood Springs, or one Large Spring if preferred.
Size 28x46 inches. Height, 30 inches.
Weight, packed four in a crate, 168 pounds.




No. 14 FOLDING CARD TABLE

Size 24x32 inches. Height 28 inches. Hardwood, Natural or Fumed Finish. Rock Elm Wood Spring. Weight, six in a crate, 129 pounds.



No. 16 FOLDING CARD TABLE

Size 24x32 inches. Height 28 inches. Hardwood, Natural or Fumed Finish. Equipped with Our "Perfection" Table Spring. Weight, six in a crate, 129 pounds.



No. 13 FOLDING CARD TABLE

Size 30x30 inches. Height, 28 inches. Hardwood, Fumed or Natural Finish. Rock Elm Wood Springs. Steel Corner Irons on Legs.


No. 13½ FOLDING CARD TABLE

Style and Size Same as No. 13.

Top Covered with Green Windsor Felt or Artificial Leather.

Wood Bound Edges with Brass Corners and Nails to Match.

Weight, four in a crate, 101 pounds.




No. 15 FOLDING CARD TABLE

Size 30x30 inches. Height 28 inches. Especially Adapted for Renting Purposes. Hardwood, Natural or Fumed Finish. Equipped with Our "Perfection" Table Spring. Steel Corner Irons on legs. Weight, four in a crate, 104 pounds.


No. 17 FOLDING CARD TABLE

Size and Style same as No. 15. Made of Oak, Golden or Fumed Finish. Weight, four in a crate, 112 pounds.



No. 24 FOLDING CARD TABLE


Size 26x32 inches. Height 27 inches.
Finished: Fumed, Mahogany, or Antique Grey.
Top Covered with Green Windsor Felt, Brown, Green,
Black or Grey Artificial Spanish Grained Leather.
Knuckle Joint Braces. Brass Plated Corners.
Nickeled Chair Glides on Legs.
Steel Corner Irons on Legs.
Weight, six in a crate, 125 pounds.



No. 45 SPECIAL FOLDING CARD TABLE

Size 30x30 inches. Height, 27 inches. 13/4 inches Thick.
Finished: Mahogany, Fumed or Antique Grey.
Top Covered with Green Windsor Felt, Brown, Green, Black or
Grey Artificial Spanish Grained Leather.
Nickeled Chair Glides on Legs. Brass Trimmings.
Steel Corner Irons on Legs.
Weight, six in a crate, 118 pounds.

DILLINGHAM Manufacturing Company Established 1857 SHEBOYGAN-WISCONSIN



No. 42 FOLDING TABLE

Size 36 inches. Height 28 inches. Ash, Golden Gloss Finish. Rock Elm Wood Springs. Weight, two in a crate, 67 pounds.

No. 41 FOLDING TABLE

Size 30 inches. Height 28 inches.
Style and Finish Same as No. 42.
Weight, two in a crate, 53 pounds.
Also Furnished with Green Windsor Felt, Brown,
Green, Black or Grey Artificial Spanish Grained
Leather Tops.



CHILD'S FOLDING TABLE

Made of Hardwood, in Three Sizes.

No. 7. 14x22 inches. Height 14 inches.

No. 8. 16x24 inches. Height 17 inches.

No. 9. 18x28 inches. Height 19 inches.

Finished: Natural, Red, and White Enamel. Rock Elm Wood Spring.

Weight, No. 7, 92 lbs.; No. 8, 117 lbs.

Packed twelve in a crate.

Weight, No. 9, packed six in a crate, 72 pounds.



No. 330 BATHROOM STOOL

White Enamel Finish.

15 inches high. Top 12 inches Diameter.
Rubber Bumpers on Legs.
Weight, packed two in a carton, 10 pounds.



No. 300 BATHROOM STOOL

White Enamel Finish. Rubber Tips on Legs. 157/8 inches High. Top 12 inches Diameter. Weight, packed two in a carton, 14 pounds.

No. 3001/2 BATHROOM STOOL

Same as No. 300 with Smooth Cork Top, size 3/16 inch thick by $10\frac{1}{2}$ inches diameter.



No. 315 BATHROOM STOOL

Top finished with Pyroxyln Enamel.

Durable and Water-procf.

Legs and Dowels Hand Rubbed.

Rubber Tips on Legs.

16 inches high. Top 13¼ inches diameter.

Weight, one in a carton, 18 pounds.



No. 320 BATHROOM STOOL AND BLACKING CASE

Size 10¾x13¾ inches. Height 15 inches.

Hardwood White Enamel Finish.

Top when open supported by Safety Chain.

Adjustable Iron Foot Rest.

Raises 1½ inches above Top.

Rubber Bumpers on Legs.

Weight, two in a carton, 20 pounds.




No. 5001/2 BLACKING CASE

Size 10½x14 inches. Height 15 inches. Hardwood, White Enamel Finish. Weight, four in a crate, 48 pounds.

No. 500 BLACKING CASE

Same Size and Style as No. 500½. Hardwood, Fumed Finish.



No. 5501/2 BLACKING CASE

Size 11x16 inches.

Height to Top of Iron Foot Rest 17 inches.

Hardwood, White Enamel Finish.

Weight, two in a carton, 23 pounds.

No. 550 BLACKING CASE

Same Size and Style as No. 550½. Hardwood, Fumed Finish.




No. 505 BLACKING CASE

Size 13x13 inches. Height $14\frac{1}{2}$ inches. Hardwood, Fumed Finish. Rubber Bumpers on Legs Weight, two in a carton, 20 pounds.

No. 5051/2 BLACKING CASE

Same Size and Style as No. 505. White Enamel Finish. Rubber Bumpers on Legs.




No. 510 BLACKING CASE

Size 10¾x14¾ inches. Height 14 inches. Hardwood, Fumed Finish. Weight, two in a carton, 18 pounds.

No. 5101/2 BLACKING CASE

Same Size and Style as No. 510. White Enamel Finish.



No. 551/2 INVALID OR BREAKFAST TRAY

Size 16x24 inches. Height 10¼ inches. Finished with White Pyroxyln Enamel.

No. 55 INVALID OR BREAKFAST TRAY

Finished Fumed or Mahogany with Clear Lacquer.

Made of Birch, Size and Style same as No. 55½.

Weight, six in a crate, 43 pounds.

An Ideal Combination for the sick room.
A No. 55½ Invalid
Tray and a No. 426½
Commode.
Finished to match
your Bedroom
Furniture.



No. 426½ COMMODE

Size 16½x16½ inches. Height 17 inches.


Made of Birch.

Finished with White Pyroxyln Enamel.

Equipped with a No. 2—Odorless White Porcelain
Pan with Bail.

Weight, two in a crate, 54 pounds.

WOLLBATH WARE



LAP BOARD

Size 20x36 inches. 3/8 of an inch Thick. Yard Measure Stamped into the Wood.

No. 1—Plain White Basswood.

No. 2—Natural Finish, Varnished.

No. 3—Striped Finish, Varnished.

Weight, twelve in a crate, 60 pounds.



No. 1 WHITE PORCELAIN COMMODE PAN, WOOD LID

Diameter Under Rim $8\frac{3}{8}$ inches. Height $7\frac{1}{2}$ inches. This Pan used in our No. 425 Commode.



No. 2 ODORLESS WHITE PORCELAIN COMMODE PAN. WITH PAN

Rim has Deep Inset to Hold Water: The Cover, Set in this, Makes it Absolutely Odorless.

Diameter Under Rim $8\frac{3}{8}$ inches. Height $7\frac{1}{2}$ inches. This Pan used in our No's. 426, $426\frac{1}{2}$, 465, 720 and 725 Commodes.



No. 425 COMMODE

Size 16½x16½ inches. Height 17 inches. Hardwood, Golden Gloss Finish. Equipped with a **No. 1**—White Porcelain Pan. Wood Lid.

No. 426 COMMODE

Size and Style Same as No. 425.
Equipped with a **No. 2**—Odorless White Porcelain
Pan with Bail.
Weight, two in a crate, 54 pounds.



No. 465 COMMODE

Size 17x17 inches. Height 16¾ inches.
Oak, Golden, Gloss Finish.
Equipped with a No. 2—Odorless White Porcelain
Pan with Bail.
Weight, one in a crate, 31 pounds.



No. 720 COMMODE

Size 16x21³/₄ inches. Height 25¹/₄ inches.
Ash, Golden Gloss Finish.
Equipped with a **No. 2**—Odorless White Porcelain Pan with Bail.
Weight, one in a crate, 42 pounds.



Size 17½x245% inches. Height 35 inches.
Oak, Golden Polished.

Equipped with a No. 2—Odorless White Porcelain Pan with Bail. Weight, one in a crate, 44 pounds.





No. 1 SOLID COMFORT LAWN CHAIR

Size: Length 52 inches, Width 23½ inches.
Birch, Natural Finish. Tinned Rivets and Burrs.
Covered with Fancy Striped Canvas.
Weight, twelve in a crate, 115 pounds.



No. 3 SOLID COMFORT LAWN CHAIR WITH ARMS

Size: Length 52 inches, Width 27 inches.

Birch, Natural Finish. Tinned Rivets and Burrs.

Covered with Fancy Striped Canvas.

Weight, twelve in a crate, 142 pounds.



No. 2 CAMP STOOL

Size of Seat 11x13 inches.

Height to Seat 17 inches.

Height to Top of Back 30 inches.

Made of Hardwood, Seat Made of Fancy Striped Canvas.

Weight, twelve in a crate, 65 pounds.




No. 1 CAMP STOOL

Size of Seat 11x13 inches.

Height to Seat 17 inches.

Made of Hardwood. Seat Made of Fancy Striped Canvas.

Weight, twelve in a crate, 46 pounds.




PEERLESS CLOTHES DRIERS

Hardwood Posts Connected with Malleable Iron Caps. Strong and Cannot Get Out of Order.

Made in Three Lengths, 4, 5 and 6 foot, with Three or Four Sections.

No. 2—4 feet High, 4 Section.	Weight 10 Pounds Ea	ch.
No. 3—5 feet High, 4 Section.	Weight 15 Pounds Ea	ch.
No. 4—4 feet High, 3 Section.	Weight 7½ Pounds Ea	ch.
No. 5—5 feet High, 3 Section.	Weight 11 Pounds Ea	ch.
No. 7—6 feet High, 4 Section.	Weight 20 Pounds Ea	ch.
No. 8—6 feet High, 3 Section.	Weight 15 Pounds Ea	ch.

Packed three in a bundle.



No. 6 CLOTHES DRIER

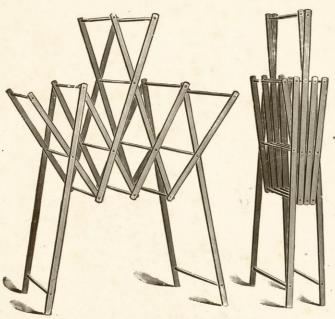
Size 41x65x6 inches When Closed.

Adjustable to Three Heights, 52, 57 and 61 inches.

Drying Capacity 48 feet.

Made of Hardwood, Very Strong and Easily Opened and Closed.

Weight, three in a bundle, 43 pounds.



No. 9 CLOTHES DRIER

Size 34x58x6 inches When Closed.

Adjustable to Any Height Between 58 and 64 inches.

Drying Capacity 40 feet.

Made of Hardwood, Very Strong and Convenient.

Weight, three in a bundle, 36 pounds.



No. 90 COMBINATION STEP LADDER AND CHAIR


Height 35½ inches. Width 16 inches.

Depth 13¼ inches.

Hardwood, Natural Gloss Finish.

Weight, two in a crate, 38 pounds.





DOMESTIC FOLDING IRONING TABLE

Size: Top 15x58 inches.


Height Adjustable to either 30 or 33 inches.

White Basswood Top. Hardwood Legs.

Well Made, Strong and Compact.

The Best Selling Table on the Market.

Weight, six in a crate, 109 pounds.





SKIRT BOARDS

Made of White Basswood. Tongued and Grooved. Well Shaped and Finished. Packed One-half Dozen in a Crate.

		Sh	ipping Weight
Length	Small End	Large End	Per Dozen
3 feet	4 inches	8 inches	40 pounds
$3\frac{1}{2}$ feet	5 inches	9 inches	50 pounds
4 feet	6 inches	10 inches	64 pounds
$4\frac{1}{2}$ feet	7 inches	11 inches	80 pounds
5 feet	8 inches	12 inches	97 pounds
$5\frac{1}{2}$ feet	9 inches	13 inches	116 pounds
6 feet	10 inches	14 inches	142 pounds
5 feet Extra Wide	9 inches	14 inches	108 pounds
5½ feet Extra Wide	10 inches	15 inches	122 pounds
6 feet Extra Wide	11 inches	16 inches	150 pounds

DILLINGHAM Manufacturing Company Established 1857 SHEBOYGAN-WISCONSIN





BIRCH MEAT BOARDS

No. 19. 7x16 in., Handled. No. 17. 9x13 in.

No. 20. 9x20 in., No. Handled.

No. 18. 8x15 in.

Packed one dozen in a crate.



BIRCH OVAL FISH PLANKS

No. 9. $5\frac{1}{2}x$ 9 inches.

No. 10. $7\frac{1}{2}$ x12 inches.

No. 11. $8\frac{1}{2}$ x14 inches.

No. 12. $9\frac{1}{2}x16$ inches.

No. 13. $10\frac{1}{2}$ x18 inches.

No. 14. 12 x 20 inches.


Packed one dozen in a crate.



BREAD PLATE

Size: 10³/₄ inches Diameter. ³/₄ inch Thick. Made of Birch.

Weight, twelve in a crate, 35 pounds.



No. 140 CEREAL JAR RACK

Size 36x6½ inches, 16½ inches High.

Made of Birch.


Finish: Natural.

Weight, two in a carton, 20 pounds.

No. 140½

Size Same as No. 140. White Enamel Finish.


DILLINGHAM Manufacturing Company Established 1857 SHEBOYGAN-WISCONSIN



BIRCH BREAD BOARDS

- No. 2—16x22 inches. Weight, 85 lbs.
- No. 3—18x24 inches. Weight, 102 lbs.
- No. 4—20x27 inches. Weight, 123 lbs.
- No. 5—20x30 inches. Weight, 144 lbs.

Packed one dozen in a crate.



BIRCH RIMMED BREAD BOARDS


- No. 22—16x22 inches. Weight, 103 lbs. No. 23—18x24 inches. Weight, 125 lbs.
- No. 24—20x27 inches. Weight, 150 lbs.
- No. 25—20x30 inches. Weight, 165 lbs.



BIRCH MEAT BOARDS

- No. 15—12x18x1¼ in. Ends Cleated. Weight, 87 pounds.
- No. 16—12x16x7/8 in. Ends Cleated. Weight, 45 pounds.

Packed one dozen in a crate.

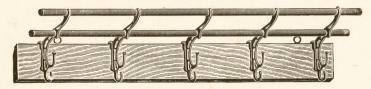


BIRCH RIMMED NOODLE BOARDS

- No. 32—16x22 inches. Weight, 102 lbs.
- No. 33—18x24 inches. Weight, 120 lbs.
- No. 34—20x27 inches. Weight, 146 lbs.
- No. 35—20x30 inches. Weight, 160 lbs.

Packed one dozen in a crate.





No. 1 HAT AND COAT RACK

Hardwood, Golden Finish. Hooks Malleable Iron and Tinned.

- 4 Hooks, 24 inches Long. Weight, 47 pounds.
- 5 Hooks, 31 inches Long. Weight, 50 pounds.
- 6 Hooks, 38 inches Long. Weight, 53 pounds.

Packed K. D., one dozen in a box.



No. 2 HAT AND COAT RACK

Hardwood, Golden Finish.

Hooks Malleable Iron and Tinned.

- 4 Hooks, 24 inches Long. Weight, 29 pounds.
- 5 Hooks, 31 inches Long. Weight, 30 pounds.
- 6 Hooks, 38 inches Long. Weight, 32 pounds.

Packed K. D., one dozen in a box.



WE MANUFACTURE A FULL LINE OF

HOUSEHOLD REFRIGERATORS AND ICE CHESTS

Illustrated Catalogue and Price List Mailed on Application

DILLINGHAM MANUFACTURING CO.

SHEBOYGAN, WISCONSIN

NET PRICE LIST

SEPTEMBER 1st, 1926

FOR CATALOGUE OF FURNITURE SPECIALITIES 1925-1926
PRICES SUBJECT TO CHANGE WITHOUT NOTICE

Dussen	MEDICINE CABINETS								
Page		Finish	Price Each		No.	Finish	Price Each		
6	375			8			\$ 4.00		
6		Enamel		8			4.00		
6	380	Golden		13 13	8551/2	Enamel	5.75 7.25		
6	380 1/2	Enamel	4.25	9	8601/2	Enamel	2.50		
17	8021/2	Enamel	11.80	9			1.85		
17		Enamel		4	863	Golden	2.00		
12 12	810	Golden Enamel	6.00	4			2.00		
11	814			4	864	Golden	2.15		
11		Enamel		4 9			2.15		
12		Golden		5		Golden			
12		Enamel		5		Enamel			
16	8341/2	Enamel	7.00	5	868	Golden	2.75		
16	8361/2	Enamel	8.50	5	8681/2	Enamel	2.75		
8	841	Golden	4.25	10	8701/2	Enamel	3.50		
8	8411/2	Enamel		77	871	Golden	4.50		
14		Enamel		7			5.75		
11	844	Golden	5.50	7	8721/9	Enamel	5.75		
11		Enamel		10	874	Golden	4.75		
14	845 1/2	Enamel	6.50	10	8741/2	Enamel	4.75		
15		Enamel		15			8.00		
	866 ¹ / ₂ 866 ¹ / ₂ 866 ¹ / ₂	Enamel—T Enamel—T	wo Plate Glass wo Plate Glass wo Plate Glass	Shelves Shelves Shelves	, Lots o	of 12 of 25	2.95 2.75		
INV	ALID	OR BREAKF	AST TRAY		BATI	H ROOM	CHAIRS EACH		
99		Fumed	DOZEN		325	Enamel	\$ 4.00		
33	55	rumed			525	Enamel v	vith Foot		
33		White Laquer				Rest att	tachment 5.00		
33	551/2	Blue, Green, Orchid or	Ivory			COMMO	DES		
		Laquer	26.00	. 05	495		EACH \$ 4.90		
		Baque	AT BEN COMPA	35 35	425	Golden	5.75		
		LAP BOARD	S	33		White Lac	quer 6.25		
34	1	Plain White	DOZEN	35	465	Golden	6.75		
34	2	Natural	11.00	36	720	Golden	8.50		
34	3	Striped		36	725		11.00		
54	3	Surpeu	13.00	34	1		de Pan,		
	BAT	H ROOM ST		34	2		Pan, with		
29	330	Enamel	EACH \$ 1.25	94	-	Bail and	d Odorless		
		Enamel					1.70		
29	300				RI	ACKING			
29		Enamel		00.			EACH		
30	315	Enamel		31	500		\$ 1.25		
30	320	Enamel	3.00	31 32		Enamel	1.50		
17	Dlara C	Smoon Dinl- O-	sobid on Trans	32	510 5101/6	Enamel			
		Green, Pink, Or		32	505		2.00		
		Finishes on No.	300 or 300½	32		Enamel	2.25		
	ld 30c.			31	550	Golden	2.25		
On 1	No. 31	5 add 40c.		31	5501/2	Enamel	2.50		

SEPTEMBER 1st, 1926

							_
Page	e No.		Price		No.	Pri	
	Yanga k	LAWN CHAIRS		EX	TRA	WIDE SKIRT BOARDS	S
		LAWIT CIMILE	-			- Dog	zon
			Dozen	41	5 ft.	9 x 14 inches \$12.	
37	1	Natural	\$14.00				
37	3	Natural with Arm	is 17.00	41	51/2 f	t. 10 x 15 inches 15.	.15
200	1-3	Natural Extensi	on	41	6 ft.	11 x 16 inches 17.	.85
		Foot Rest	4.00				
	111	Green	18.00	B	IRCH	OVAL FISH PLANKS	
	333	Green with Arms	21.00	Sales Variety		Do	TON
111	-333	Green Extensi		42	0	$5\frac{1}{2} \times 9$ \$ 2.	
111	1-333	Foot Rest			9	$7\frac{1}{2} \times 12$ 3.	.20
		FOOL Rest	0.00	42	10		.00
				42	11		
		CAMP STOOLS		42	12		.00
			Dozen	42	13		.85
00		Matumal		42	_14	12 x 20 7.	.00
38	1	Natural	1- C 00	42			.00
38	2	Natural with Bac	0 00		Chees	se Plate 7" Diam 2.	.80
	11	Green	6.00				
	22	Green with Back	7.20		RIRC	H BREAD BOARDS	
	JUVE	NILE CAMP STO	OLS		Direc		
	88	Red Art. Lea. Sea		40		16 x 22 \$ 9.	
	88	Green, Green strip		43	2		
		Canvas Seat		43	3	18 x 24 11.	
	8	Table to Mate	h,	43	4	20 x 27	.95
		Red or Green	13.00	43	5	20 x 30 15.	.50
		STATES PRIEDS	via a per	BIR	CH R	IMMED BREAD BOARI	DS
	C	LOTHES DRIERS	,			Do	zen
			Dozen	43	22	16 x 22 \$10.	75
39	2	4 ft. 4 Sec	\$17.50	43	23	18 x 24 13.	10
39	3	5 ft. 4 Sec	20.00			20 x 27 16.	20
39	4	4 ft. 3 Sec	15.50	43	24	20 x 30	.20
39	5	5 ft. 3 Sec		43	25	20 X 30 18.	.00
	6	5 10. 5 Dec	15.50				
39	7	6 ft. 4 Sec.	23.00	I	BIRCI	H RIMMED NOODLE	
39		6 ft. 3 Sec	21.00		SEQ.	BOARDS	
39	8	6 1t. 5 Sec	14 50				
40	9		14.50			Do	zen
				43	32	16 x 22 \$10	
	STE	P LADDER CHA	IR	43	33	18 x 24 13	
			Dozen	43	34	20 x 27 16	
40	90	Natural		43	35	20 x 30 18	.00
40	901	Enamel	36.00				
40	307	2 Emainer			BIR	CH MEAT BOARDS	
	Total Control				Dire		
	CE	REAL JAR RACK	.5	10	1-	10 - 10 - 11/	zen
			Dozen	43	15	12 x 18 x 1½\$ 8 12 x 16 x 7/8	.50
44	140	Natural	\$26.00	43	16	12 X 16 X /8 7	.25
44	1401	Enamel	30.00	42			.00
11	210/			42	18		.25
15 9		NO IDONING T	ADIE	42			.50
I	FOLDI	NG IRONING T	ABLE	42	20	9 x 20 Handled 5	.00
			Dozen				
41	Dom	estic	\$22.00	NO	1 H	AT AND COAT RAC	KS
				110.			
							zen
	AND THE	SKIRT BOARDS		44	4	Hooks Golden \$10	.00
	Long	th Width	Dozen			Hooks Golden 11	.00
41	Delig Leng	1 × & inches	\$ 5.00	44	6	Hooks Golden 12	.00
41	311.	4 A O Inches	6.00				
41	31/21	Grandingham	7.00	NO.	2 H	AT AND COAT RAC	KS
41	4 It.	0 X 10 Inches	0.00	SAN S			ozen
41	41/21	t. 7 x 11 inches	9.00	44		Hooks Golden \$ 6	
41	5 ft.	8 x 12 inches	11.00	44	4	Hooks Golden 7	50
41	51/2	th Width 4 x 8 inches 5 x 9 inches 6 x 10 inches 7 x 11 inches 8 x 12 inches 10 x 14 inches	13.30	44	5	Hooks Golden	50
41	6 ft.	10 x 14 inches	15.85	44	6	Hooks Golden 8	.50
100000							

FOLDING CHAIRS

Page	No.	o. Finish					
		Natural	Fumed	Mahogany, Antique Grey or Black			
19	1150	\$18.00	\$19.00	\$20.00	Dozen		
19	1170		19.00	20.00	"		
20	11701/2	Art'f. Leather Padded Seat 24.00	25.00	26.00	"		
20	11701/2	Carpet Seat 27.00	28.00	29.00	"		
20	1180	Art'f. Leather Padded Seat and Back 28.00	29.00	30.00	"		
20	1180	Carpet Seat and Back 32.00	33.00	34.00	"		
21	122	1/33 13.00	14.00	15.00	"		
21	124		14.00	15.00	"		
18	Assemb	oling Chairs in sections (additional)		4.00	"		
		See Last Page for Quantity	Prices				

FOLDING TABLES

Page	No.	Finish	Price Dozen	Page	No.		Price Dozen
23	12	Natural Stripe	ed \$20.00	28	41	Golden	\$36.00
23	121/9			28	41	Felt or Leather	47.00
25	14	Natural or Fu		28	42	Golden	42.00
25	16	Natural or Fu		28	42	Felt or Leather	55.00
				28	7	Natural	
26	13	Natural or Fu		28	7	Red	
26	131/2	Felt or Leathe		28	7	Enamel	13.50
26	15	Natural or Fu		28	8	Natural	12.50
26	17	Golden or Fur		28	8	Red	13.00
24	6	Natural Stripe		28	8	Enamel	17.50
24	49	Natural		28	9	Natural	14.50
27	24	Fumed, Maho		28	9	Red	15.25
		Antique Gre	ey 33.00	28	9	Enamel	20.25
27 4	5 Fu	med, Mahg., E	Black or Grey	Top 30	x 30",	Less than ½ dozen	\$42.00
4	5 Fu	med, Mahg., E	Black or Grey	, Top 30 :	x 30.',	½ to 1 dozen	39.00
4	5 Fu	med, Mahg., F	Black or Grey	Top 30 2	x 30".	1 dozen	36.00
4	6 Fu	med, Mahg., E	Black or Grey	, Top 30 :	x 36"		45.00
4	7 Fu	med, Mahg., E	Black or Grey	, Top 30 :	x 42"		48.00
			ee Last Page	5 - 105			

COMBINATION CARD AND LUNCH SETS

Four No. 113	80 Folding Chairs Upholstered Seats and Backs.
One No. 45,	46 or 47 Folding Table, Artificial Leather Covered Top.
No. 45-80	Mahogany, Black, Grey or Fumed, Top 30 x 30"

22	No. 45-80	Mahogany, Black, Grey or Fumed, Top 30 x 30"	13.00
22	No. 46-80	3 (1 D) 1 C D 1 D 00 000	13.50
22	No. 47-80	TITLE TO THE TOTAL OF THE TENT	14.00
	Four No. 115	O Folding Chairs Slat or Veneer Seat and Slat Back	

One No. 45, 46 or 47 Folding Table, Artificial Leather Covered Top.

No. 45-50	Manogany, Black, Grey or Fumed, Top 30 x 30"
No. 46-50	Mahogany, Black, Grey or Fumed, Top 30 x 36"
No. 47-50	Mahogany, Black, Grey or Fumed, Top 30 x 42" 10.85

No. 1180 Chairs upholstered in brown, green, black, red, blue or grey artificial leather.

Table Tops covered with brown, green, black, red, blue or grey artificial leather. Specify on your finish wanted and color of upholstery.

All Sets except 47-50 and 47-80 are packed complete in carton.

SPECIAL QUANTITY FOLDING CHAIR AND TABLE PRICE LIST

Effective Sept. 1, 1926 and subject to change without notice.

		00.020									
CHAI	RS						T	1	BLE	S	
Chairs No. 122 and No. 124						No	. 14 \	Voc	od Top	Table	
		Per Doz. I							100	. Fumed	or Mah.
	Natural	Fumed M	Ant.Grey	Lots	of	1	dozen	or		\$24.00 1	
From 1 to 100 Chairs (inclus.)	\$13.00	\$14.00	\$15.00	"	"	2	66			23.50	"
" 101 to 200 " "	12.50	13.50	14.50	**	**	3	46			23.00	44
" 201 to 300 " "	12.00	13.00	14.00	"	**	4	**			22.50	"
" 301 to 400 " "	11.50	12.50	13.50	"	66	5	"	44	more	22.00	"
Over 400	11.00	12.00	13.00								
V 4450 CL + C + 1N	1170 1	7	attibent a	No	10		IN La	1	2 W	d Ton T	ablas
No. 1150 Slat Seat and No.				140	. 10	a	na INC). 1		d Top T	
	Naturai	Fumed M	int. Grey	Lota		1	dogon			t. Fumed	
	***	- S	or Black	Lots	66	2	dozen	or	less	\$27.00 I 26.50	"
From 1 to 100 Chairs (inclus.)		\$19.00	\$20.00	44	46	3	**			26.00	**
101 to 200	17.25	18.25 17.50	19.25 18.50	44	**	4	16			25.50	"
201 to 300	16.50 15.75	16.75	17.75	- 46	66	5	**	**	more	25.00	44
901 to 400 " " " " " " " " " " " " " " " " " "	15.00	16.00	17.00						the M		
Over 400	10.00	10.00	00.8								
No. 11701/2 Artificial Lea	ther P	added Se	at			N	o. 15 \	Wo	od Top	Table	
110. 1170/2 Intellicial 200		Fumed M		TS _ 68	TI.		eno l		DOMESTIC:	t. Fumed	
	1100010		Ant.Grey or Black	Lots	of		dozen	or	less	\$30.00	Per Doz.
From 1 to 100 Chairs (inclus.)	\$24.00	\$25.00	\$26.00	"	**	2 3	"			29.50	"
From 1 to 100 Chairs (inclus.) " 101 to 200 " "	23.25	24.25	25.25	"	66	4	44			28.50	"
" 201 to 300 " "	22.50	23.50	24.50	"	**	5	46	66	more	28.00	"
" 301 to 400 " "	21.75	22.75	23.75			0	100		more	20.00	
Over 400 "	21.00	22.00	23.00								
	a s			A ATTEN	1	No	24 C	ove	ered To	op Table	75
No. 1170½ Car	pet Sea	t							Fu	med Mah	or Grey
From 1 to 106 Chairs (inclus.)	\$27.00	\$28.00	\$29.00	Lots	of	1	dozen	or	less	\$33.00	Per Doz.
" 101 to 200 " "	26.25	27.25	28.25	"	66	2	44			32.50	"
" 201 to 300 " "	25.50	26.50	27.50	**	66	3	"			32.00	"
" 301 to 400 " "	24.75	25.75	26.75		"	4	**			31.50	"
Over 400 "	24.00	25.00	26.00	Zao ila	66	5	66	**	more	31.00	46
	Private	ziitaaa	inst our								
No. 1180 Artificial Leather,					N.	NIO	15.0		mad T	op Table	
	Natural	Fumed N	Ant.Grey			INO	. 45 C	OVE		Fumed M	
			or Black							Grey of	
From 1 to 100 Chairs (inclus.)		\$29.00	\$30.00	Lots					2 doze	n \$42.00	
" 101 to 200 " "	27.00	28.00	29.00	"	"	1/2	dozer	1	32.0	39.00	"
" 201 to 300 " "	26.00	27.00	28.00	self "	66	1	**			36.00	"
301 to 400	25.25	26.25	27.25	iela "	"	Z	**			35.50	"
Over 400 "	24.50	25.50	26.50	"	"	0	"			35.00	
N. 1100 C		Dool-		"		4 5	**			34.50	
No. 1180 Carpet S			001 00	TO THE REAL PROPERTY.	100	5				34.00	
From 1 to 100 Chairs (inclus.)		\$33.00	\$34.00								
101 to 200	31.00	32.00 31.00	33.00								
201 to 300	30.00 29.25	30.25	32.00 31.25								
" 301 to 400 " " Over 400 "	28.50	29.50	30.50								
Over 300	20.00	23.00	00.00								

NOTE—No additional charge made for stenciling name on every chair. TERMS—60 days net, 2% for cash in 10 days, f. o. b. Sheboygan, Wis.

