

# Wisconsin [men's] basketball 1980-81. 1980

Madison, Wisconsin: UW Sports News Service, 1980


https://digital.library.wisc.edu/1711.dl/62X7CYZCX7PUD83

http://rightsstatements.org/vocab/InC/1.0/

The libraries provide public access to a wide range of material, including online exhibits, digitized collections, archival finding aids, our catalog, online articles, and a growing range of materials in many media.

When possible, we provide rights information in catalog records, finding aids, and other metadata that accompanies collections or items. However, it is always the user's obligation to evaluate copyright and rights issues in light of their own use.





UNIVERSITY OF WISCONSIN SPORTS NEWS SERVICE

# UNIVERSITY OF WISCONSIN GENERAL INFORMATION

LOCATION-Madison, Wis. 53706

FOUNDED-1848

ENROLLMENT-41.349

CHANCELLOR-Irving Shain

FACULTY REPRESENTATIVE—Prof. Frank J. Remington

CHAIRMAN ATHLETIC BOARD-Prof. David W. Tarr

ATHLETIC DIRECTOR-Elroy L. Hirsch

ASSOCIATE ATHLETIC DIRECTOR—Otto Breitenbach

ASSISTANT ATHLETIC DIRECTOR—John Robert F. Lee

WOMEN'S ATHLETIC DIRECTOR—Kit Saunders

HEAD BASKETBALL COACH-William L. "Bill" Cofield

ASSISTANT COACHES-Bo Ryan, Ken Johnson, Don Gosz

ATHLETIC TICKET MANAGER—Oscar Damman

HEAD ATHLETIC TRAINER—Gordon Stoddard

ATHLETIC EQUIPMENT SUPERVISOR—Harold Anacker

ATHLETIC CONFERENCE—Intercollegiate Conference of Faculty Representatives (Big Ten)

COLORS-Cardinal and White

UNIFORMS—Home: White with Red Numerals and Lettering, and Red and White Trim.

Road: Red with White Numerals and Lettering, Red and White Trim.

TEAM NICKNAME—Badgers

FIELDHOUSE—Wisconsin (12,204)

LARGEST CROWD AT WISCONSIN FIELDHOUSE—14,000 (Wisconsin 36, Pittsburgh 30) NCAA Regional Championship Game. March 22, 1941 (equalled on five other occasions)

GAME TIMES—Preliminary Games will start at 11:15 a.m. for Saturday afternoon games and at 5:15 p.m. for evening games. Varsity Games are scheduled for 1:35 p.m. for Saturday afternoons and 7:35 p.m. for evening contests.

#### SPORTS INFORMATION STAFF—

Jim Mott, Director (Home 233-5009)	262-1811
Bob Leu, Radio-TV Director (Home 271-8633)	262-1811
Cary Dresen, Secretary	262-1811
Telecopier Number AC 608	262-1811
Sports Hotline AC 608	262-1812

BROCHURE EDITORS—Jim Mott, Paul Varney

# BADGER FACTS ..... FAST

University of Wisconsin Division of Intercollegiate Athletics 1440 Monroe Street Madison, WI 53706 Telephone Directory AC 608		Ken Johnson, Basketball Assistant Robert Johnson, Hockey Coach Duane Kleven, Wrestling Coach Cliff Knox, Football Assistant Wayne Kuckkahn, Ticket Sales Asst.	262-4598 262-3932 262-4399 262-1861 262-6364
ver social and waters levels	Office	Steve Land, Baseball Assistant	262-7869
Name and Position	Telephone	John Robert E. Lee, Asst. Athletic Dir.	262-0553
Harold Anacker, Equipment Manager	262-3633	Robert Leu, Radio-TV Director	262-2255
George 'Buck' Backus, "W" Club	257-7717	Dave McClain, Head Football Coach	262-1861
Otto K. Breitenbach, Associate Ath. Dir.	262-1881	Daniel McClimon, Head Cross Country	
Dr. William G. Clancy, Team Physician	263-1356	and Track Coach	262-4397
William L. 'Bill' Cofield,		Thomas Meyer, Baseball Coach	262-7869
Head Basketball Coach	262-4597	James Mott, Sports Information	263-4430
Oscar C. Damman, Ticket Sales Mgr.	262-1600	Terry Murawski, FB Admin. Asst.	262-1861
Gerald E. Darda, Diving Coach	262-5788	Mike Nelson, Football Assistant	262-1861
Albert Dockery, Track Assistant	262-4398	Ed Nuttycombe, Track Assistant	262-4398
William Dudley, Football Assistant	262-1861	Bob Palcic, Football Assistant	262-1861
Jerry Fishbain, Football Adm. Assistant	262-1861	John Pettinger, Swimming Coach	262-5788
Tam Flarup, Women's SID	263-5502	Mark Pflugheoft, Gymnastics Coach	263-7886
Anthony Gillham, Fencing Coach	271-2264	Bill Reddan, Soccer Coach	263-1745
Sid Goman, Maintenance Supervisor	262-3631	Mario Russo, Football Assistant	262-1861
Don Gosz, Basketball Assistant	262-4598	William 'Bo' Ryan, Basketball Assistant	262-4598
Doug Graber, Football Assistant	262-1861	Kit Saunders, Women's Ath. Dir.	263-5580
Russ Hellickson, Wrestling Assistant	262-3586	Denny Schackter, Tennis Coach	262-6370
Dennis Helwig, Assistant Trainer	262-3630	Richard M. Schrock, Business Manager	262-0354
Jim Hilles, Football Assistant	262-1861	Grant Standbrook, Hockey Assistant	262-5789
Elroy L. Hirsch, Athletic Director	262-2311	Gordon Stoddard, Head Trainer	262-3630
Randall Jablonic, Crew Coach	262-4954	Dennis Tiziani, Golf Coach	241-4601
Arnold Jeter, Football Assistant	262-1861	LaVern Van Dyke, Grants-In-Aid	262-4985
Diane Johnson, Dir.,	000 1011	Alan Zussman, Student Personnel	262-0748
Student Personnel	262-1914	Services	202 0740
atomic in arrival of oggazionero bost-consistently intellar anaecial.	Table of	Contents	
Elroy Hirsch	5	Wisconsin Fieldhouse Records	69
Head Coach Bill Cofield		Individual Single Game Records	69
Bo Ryan and Ken Johnson		Individual Single Season Records	
Don Gosz, Jim Bosanny, Kent Evenst		Individual Career Superlatives	
The state of the s		Team Single Game Records	
Todd Kuckkahn, Student Managers .			
Wisconsin Fieldhouse		Team Single Season Records	
1980-81 Season Outlook		Miscellaneous Records	
Wisconsin Player Profiles		Wisconsin All-Americans	
1980-81 Team Picture	24	Wisconsin Awards	77
Alphabetical & Numberical Roster	25	Wisconsin Invitational All Tournament	
1979-80 Final Statistics	26	Teams	78
1980 Big Ten Statistics	28	All-Time Conference Standings	79
Badger Flashback		Big Ten Past Champions	
1980-81 Basketball Opponents		Big Ten Individual Records	80
Wisconsin All-Time Record		Big Ten Team Records	
All-Time Records With 1980–81		Big Ten Non-Conference Schedule :	
Opponents		Big Ten Tournament Schedule	
Wisconsin Home Attendance		Big Ten Conference Schedule	
Wisconsin Coaches Records	67	1980-81 Wisconsin Schedule	BC
Wisconsin Career Scoring and			

# **COVERING THE BADGERS**

PRESS ROW: Wisconsin's working facilities for press-radio-television are located on the west side of the Wisconsin Fieldhouse.

WORKING TICKETS: All requests for Press Row tickets must be placed with the Sports Information Office. Upon acceptance of applications, appropriate tickets are either mailed or held for pickup at the Press Will Call window at Gate 2. Working press tickets contain assigned seat locations. Telecopier service will be available to members of the working press by the appropriate servicing organizations.

RADIO: Each station admitted for broadcasting will be issued three tickets. Radio facilities are located in the second balcony of the west side. Tickets are mailed upon acceptance. If tickets are not mailed, they may be picked up in advance at the Sports Information Office, or from the Press Will Call

window.

PHOTOGRAPHERS: Floor passes are limited to daily newspaper, wire service, and television photographers. Photographers may work from either the north or south ends and the west side of the court.

PARKING: A limited number of parking passes for Lots 18 and 19 are available

to working people only. They will be issued as requested.

PLAYER INTERVIEWS: Media representatives may interview Wisconsin players in the Reinke Room after each game in the Wisconsin Fieldhouse following interviews of both coaches.

Players also are available for interviews each day prior to practice in the Fieldhouse (dependent upon class schedules). Practice starts each day at 2:45 p.m. and ends at 5:15 p.m. Requests should be made through the Sports Information Office in advance.

COACHES INTERVIEWS: Bill Cofield will meet with media representatives following each game after a short cooling off period in the Reinke Room

of the Wisconsin Fieldhouse.

Best time to interview Coach Cofield on a daily basis is prior to practice at 2:00 p.m. in the Fieldhouse. He can also be reached at his office telephone (AC 608 262-4597) from 11:00 a.m. to 12:30 p.m. daily, and following practice by calling the Fieldhouse Coaches Office (AC 608 263-6943).

YOUR HOSTS in Wisconsin Fieldhouse and at all University of Wisconsin athletic events are Jim Mott, Sports Information Director, and Bob Leu, Radio-TV Director.

Jim Mott is a Madison native and has B.A. degrees in Zoology and Journalism from the University of Wisconsin. As an undergraduate, he served as Wisconsin's basketball team manager for four years, earning a major "W" award for his work.

Jim is a past president of the College Sports Information Directors of America (CoSIDA) and the Madison Pen and Mike Club. He was named to the CoSIDA Hall of

Fame in 1979.

He and his wife **Dorothy** are the parents of three sons—**William 18, David 15,** and **Eric 13.** 

**Bob Leu** joined Wisconsin's Athletic Department staff as Radio-TV Director in September, 1973 from WHA-TV where he had served as producer-director and director of sports.

He's a Milwaukee native and a 1960 graduate of the University of Wisconsin with a

Bachelor of Arts degree in speech.

**Bob** is the producer of Wisconsin's post-season football, basketball, and hockey highlight films, does color commentary on the Badger football broadcasts, and is the producer-host of Badger Football which is seen each season on the state's public television stations.

He and his wife Janis are the parents of daughters Dawn 21, Amie 18, and a son Adam 9.

Bob is a past president of the Madison Pen and Mike Club.

Their offices are in Camp Randall Stadium. Telephone AC 608 262-1811. Mailing address is: 1440 Monroe Street, Madison, WI 53706.

# Hirsch Guides Wisconsin Athletic Program

Elroy Hirsch is in his 12th year as Wisconsin's Director of Athletics and he's the guiding force behind one of the finest athletic programs for men and women in the United States today.

A study of Wisconsin's Big Ten participation in 15 sports for men and 12 for women listed the Badgers fifth overall in men's and fourth in women's competition for the 1979-80

school year.

The Wausau native came back to Wisconsin — where he gained collegiate fame as a star sophomore running back in leading the Badgers to a No. 3 ranking during the 1942 football season — from the Los Angeles Rams on February 28, 1969.

His original appointment as athletic director slated to end in 1979, was first extended in 1974 by the school's athletic board through June 30, 1984, and again in April, 1979 through June 30, 1988 by Chancellor Irving Shain upon recommendation of the Athletic Board.

Athletic Board Chairman Professor Frederick W. Haberman, commented, "This extension is, of course, a mark of confidence by our university administration and by the Athletic

Board.

"Mr. Hirsch has earned our support. His services to the Division of Intercollegiate Athletics and to the University in general are very valuable. Under his leadership we have never had a deficit budget, we have been phenomenally successful at the box office, we have received more private funds than ever before, we have upgraded the physical plant considerably, we have maintained competitive status in almost all our sports and we have been consistently free of scandal.

"He has presided over a program that is educationally responsible and fiscally efficient and has done so with dignity that befits a great

university."

Chancellor Shain stated in a letter to Hirsch, "I am very pleased to take this present action. My own observations certainly support the opinion of the Athletic Board that you are one of the outstanding athletic directors, not only in the Big Ten, our 'home' conference, but also in the country at large. I am personally, as well as professionally, delighted to have you as a member of our university staff."

Hirsch commented, "I'm extremely pleased with the decision. It's just wonderful."

He said his major objectives for the decade ahead are "coping with inflation and acquiring proper funding for women's athletics. My other ambition is to have Wisconsin in a football bowl game."



Following the 1942 season when the Badgers posted an 8-1-1 record, Elroy played at Michigan in 1943 as a Marine trainee, — football, basketball, track and baseball — to become the only athlete at Michigan ever to win an "M" in four sports in one season.

Eiroy had a highly successful professional football career that started in 1946 as a half-back with the Chicago Rockets of the post-war All-American Conference. Later, he put in nine great seasons with the Los Angeles Rams as

one of the all-time great ends.

He's been named to the Wisconsin Athletic Hall of Fame, (1965), to professional football's Hall of Fame in Canton, Ohio (1968), to the National Football Hall of Fame in New York (1974), and to the Madison Sports Hall of Fame (1977).

He's also a member of the all-time NFL All-Star team for his play as end and flanker with the Los Angeles Rams that served to change the game from one of two-way players to offensive and defensive specialists under free substitution.

Elroy and his wife, Ruth, have two children — son Win Stephen, Los Angeles, and daughter Patricia Caroline, a senior at Wisconsin.

# HEAD COACH BILL COFIELD

William L. "Bill" Cofield begins his fifth season as head baskethall coach at the University of Wisconsin. His 1979-80 unit posted a 15-14 overall record, the first winning team the Badgers have had since 1973-74 The Badgers also posted a 7-11 conference record and recorded six wins against post-season tournament teams

Bill, a 40-year-old native of Carrier Mills, Illinois, became the Badgers ninth basketball coach on March 16. 1976 and has posted a 46-64 record in his four years.


This past summer he spent two weeks in Managua. Nicaragua instructing physical education teachers and coaches on the fundamentals of coaching a basketball

Bill played collegiately at Casper Junior College in Casper, Wyoming and McKendree College in Lebannon, Illinois, where he earned a Bachelor of Arts degree in Physical Education. He received his master's degree in Physical Education from Kentucky in 1967.

His first coaching assignment was at H.E. Davis Junior High School in Cleveland, Ohio in 1963. After two years he was named to coach East-Technical High School in Cleveland, where his team went 20-1 in 1965-66.

His first year of collegiate coaching came at Kentucky State College, where he spent one year as an assistant before being named to head the Lincoln University of Pennsylvania team. His two-year record of 38-12 included two conference championships and NAIA play-off berths. His 1968-69 team reached the NAIA finals

Bill moved to Praire View A&M in Prairie View, Texas and posted a 57-48 record in four years. His 1972-73 squad went 19-8 and placed second in the Southwestern Athletic Conference



Cofield became the nation's first black athletic director and head coach at a predominately white institution of higher learning by accepting both positions at the College of Racine in 1973. Following a 14-15 season the school went out of business.

Bill joined the University of Virginia staff, where he served as an assistant under head coach Terry Holland for two seasons prior to accepting the Wisconsin job.

Bill and his wife Shirlie are the parents of three daughters, Kimberly 19. Staci 18. Kena 16 and a son Clay

15


#### THE COFIELD RECORD

YEAR SCHOOL 1967-68 Lincoln (PA) University 1968-69 Lincoln (PA) University 1969-70 Prairie View A&M 1970-71 Prairie View A&M 1971-72 Prairie View A&M 1972-73 Prairie View A&M	RECORD 19- 3 19- 9 10-17 14-12 14-11 19- 8
1973-74 College of Racine 1976-77 University of Wisconsir 1977-78 University of Wisconsir 1978-79 University of Wisconsir 1979-80 University of Wisconsir	8-19
Total 11 Years	155-130

\*Minnesota forfeited two games to Wisconsin

# Meet the Staff

# ASSISTANT COACH WILLIAM "BO" RYAN



William "Bo" Ryan joined the Wisconsin basketball program on the same day that Bill Cofield accepted the head coaching job.

The 32-year-old Chester, Pennsylvania native was head coach at Sun Valley, Pennsylvania High School when he accepted the Wisconsin job. He had previously served as an assistant to Cofield at the College of Bacine in 1973-74

Bo was in charge of the Wisconsin defense last season, which held opponents to 65.9 points per game, a mark that has been bettered only once in almost thirty years. The Badgers limited Big Ten opponents to just 65.3 points, their best effort since the 1952 campaign.


After Cofield named two new assistants this spring, he named **Bo** the top assistant and coordinator of recruiting for the Wisconsin program.

**Bo** was a high scoring guard for Wilkes College in Wilkes-Barre, Pennsylvania for four years. He was captain and Most Valuable Player during his senior year. He still holds two school records—most points scored in a conference game (43) and most field goals scored in a single game (18). He graduated in 1969 with a degree in Business Administration and later did graduate work at Villanova.

In 1975 **Bo** was named Delaware County Coach of the Year as he guided the Sun Valley team to a second place Philadelphia Suburban 2 League finish despite the fact that his tallest starter was 6-1. The 1976 squad was the first Sun Valley team ever to appear in the state tournament.

Bo and his wife Kelly have three children—Megan 5, William Francis III 2 and Matthew, eight months.

# ASSISTANT COACH KEN JOHNSON



Ken Johnson was named to the Wisconsin coaching staff on May 15 and begins his first year with head coach Bill Cofield.

The 36-year-old **Johnson** had been head coach at Elgin Larkin High School in Elgin, Illinois since 1973 and prior to that had been an assistant (1966-69) and head basketball coach (1969-73) at Hinsdale Central High School in Hinsdale, Illinois. His overall coaching record stands at 169-106, including a 101-42 mark at Hinsdale.

Johnson is a 1966 graduate of UW-La Crosse with a Bachelor of Science degree in English, and received his master's degree in Educational Administration in 1978. He played on the UW-La Crosse basketball team

which reached the NAIA tournament in Kansas City in 1964 and 1965.

Ken and his wife Vicki Marie are the parents of one son, Chad Ryan, 2.

# ASSISTANT COACH DON GOS7

Don Gosz joins the Wisconsin basketball staff on a part-time basis as an assistant coach and scout. He replaces former assistant coach Todd Landrum, who accepted a position at Ohio State.

Gosz. a 1960 graduate of UW-Oshkosh with Bachelor of Science degrees in History, English and Physical Education, ended his 19-year high school

coaching career with a 256-203 record.

Most recently Gosz coached at Whitefish Bay Dominican High School. where his last three teams compiled a 72-3 record. His overall five year mark at Dominican was 99-22. His 1978 and 1979 teams were WISAA Class A state champions, with his 1980 squad finishing third.


His previous coaching jobs included stints at St. Mary's Springs High

School in Fond du Lac and Prairie du Chien Campion.

He and his wife Fritzi have four children—Gary 18. Jim 17. Michael 13 and Kari 10



Don Gosz



Jim Bosanny

# ATHLETIC TRAINER JIM BOSANNY

Jim Bosanny is in his third season as the head basketball trainer for the Badgers. Jim has been a member of the Wisconsin training staff for six vears, the first four as a student assistant.

A native of Monroe, Jim is a 1977 graduate of Wisconsin with a degree in physical education. He is certified by the National Athletic Trainers Association (NATA). In addition to his duties, he is the coordinator of all the team's meals

Jim and his wife Vicki are the parents of a son, Matthew, nine months.

# VARSITY RESERVE COACH KENT EVENSTAD

Kent Evenstad is in his second year with the Badger basketball program as head coach of the Varsity Reserve squad. Last year Kent led his team to a 13-2 record.

Kent was on the Luther College varsity basketball team four years and the track team two years while in college. He received his bachelor's degree in Mathematics in 1957 and he received his master's degree from the University of Wisconsin in 1964.

He spent three years at Fennimore High School, where he taught and was the head basketball coach. Following that he went to Monona Grove High School as an instructor and assistant coach. As coach of the sophomore squad Kent had a 77 percent winning percentage in 17 years. His last three teams went 45-9 and his worst season at Monona Grove was 12-6.

Besides coaching basketball, he assisted with the football program for 17

years and he has taught for 20 years.

He and his wife Carolyn are the parents of sons Bruce 21 and John 14.



Todd Kuckkahn



Stu Heifetz

# GRADUATE ASSISTANT TODD KUCKKAHN

**Todd Kuckkahn** joins the Badger coaching staff for the 1980-81 season as a graduate assistant. A 1980 graduate of the University of Wisconsin with a bachelor's degree in Secondary Education, **Todd** spent four years as a student manager of the basketball team.

Todd will assist Varsity Reserve head coach Kent Evenstad, where his duties will include coaching and scheduling.

### STUDENT MANAGER STU HEIFETZ

Stu Heifetz begins his fourth year with the Badger basketball program. Stu is a 1978 graduate of Madison West High School and is currently a junior majoring in Communication Arts at the University of Wisconsin. Stu assisted the Badgers as a high school senior and worked with the varsity program last year. Stu would like to go into sports broadcasting after he finishes college.



**Gary Weber** 



Andy Gloor

# STUDENT MANAGER GARY WEBER

Gary Weber starts his fourth year with the Badger basketball program. He served one year with the Varsity Reserve program and has spent the last two seasons with the varsity. Gary is a senior from Chilton majoring in Education. Gary hopes to enter the high school coaching ranks after school.

# STUDENT MANAGER ANDY GLOOR

Andy Gloor begins his third season with the Badger program. He spent the past two years working with the Varsity Reserve program and will work with the varsity squad this year. Andy is a junior Journalism major from Brown Deer. Andy would like to pursue a career in news broadcasting after graduating from Wisconsin.

# HISTORY OF THE WISCONSIN FIELDHOUSE

The Wisconsin Fieldhouse was a project of then Athletic Director George Little when he arrived at Wisconsin in 1925 and it became a reality in 1930.

In 1927, Little proposed to the athletic council and regents the plan under whiich the fieldhouse was to be constructed. This proposal met the approval of the board, after two previous attempts had failed; one of those having passed the legislature only to be vetoed by Governor Zimmerman.

The original layout had contemplated a \$650,000 building to house both an indoor training facility for intercollegiate teams and the required program of physical education. The portion to be used for intercollegiate athletics was estimated at \$385,000.

This intercollegiate portion is represented in the present facility that houses both the basketball teams and wrestling squad. Its actual cost was somewhat more than estimated totaling \$434,000 with construction completed in September of 1931.

The structure would be a part of Camp Randall Stadium, standing on the south end of the field, with concrete stands built against its north wall. The fieldhouse contained a basketball floor with a seating capacity of 12,000, a complete track facility, and room for indoor football and baseball training.

In April of 1976, the state Building Commission approved \$718,000 for the renovation of the fieldhouse. The project was aimed mainly at improving the seating facility and allowing for other activities to be presented in the building. Permanent bleachers were added to the north, south, and west sides of the court with portable seats and a stage area on the east side. This effort brought the seating capacity to 12,204. New locker rooms and a training facility were constructed under the west side seats and the existing locker rooms were renovated. A new lighting system was added in 1977 to make the Wisconsin Fieldhouse one of the best facilities in the Big Ten.



# 1980-81 WISCONSIN BASKETBALL OUTLOOK

The Badgers posted a 15-14 overall record in 1979-80 to mark the first winning season since the 1973-74 campaign went 16-8. The Badgers compiled a 7-11 record in the Big Ten campaign for an eighth

place finish.

The Badgers lost five lettermen from last year's squad, most notably 6-7 forward Joe Chrnelich and 6-1 quard Wesley Matthews. Chrnelich ended his four-vear Badger career as the school's second leading rebounder and seventh leading scorer, Matthews, who passed up his senior campaign to apply for the NBA draft as a hardship case, became the school's second leading scorer in under three seasons

Matthews cashed in on his NBA gamble, as he was the fourteenth player chosen in the draft by the Washington Bullets Matthews became only the third Badger basketball player to be chosen on the first round of the NBA draft. Chrnelich also make some impressions, as he was chosen on the fourth round by the New York Knicks and promptly opened some eves in the California Summer League.

Also gone from last year's squad are guards Arnold Gaines and Bob Jenkins, and center Mark Newburg. Gaines was co-captain as a junior and the team MVP his sophomore year, Jenkins and Newburg spelled

relief off the bench.

The Badgers return a solid nucleus of three starters despite their heavy loss. Seniors Claude Gregory, Larry Petty and Dan Hastings are back for their final year after starting all of last season. Gregory and Petty have played in 83 games to date (fourth on the all-time list), while Hastings has appeared in 78 games.

The Badgers return five other lettermen that were the heart of the Badger bench last season. The list includes quards John Bailey and Greg Dandridge, and forwards Keith Mitchell, Mike Kreklow and Garv 7inkgraf

Claude Gregory is a definite all-American candidate and the Wisconsin attack will be centered around him. The 6-8, 220 pound Gregory has moved into fifth place in both scoring and rebounding on the all-time Badger list. Barring injuries. Gregory should move to the top spot in both categories sometime this year.

Gregory averaged 18.4 points per game, second on the team to Matthews' 19.6, and led the team in rebounding for the second straight year. He finished sixth in the Big Ten scoring derby and tied for third in rebounding. He was a third team all-Big Ten choice last year.

The man in the middle was the key to the Badgers' defensive success last year. At 6-9, Larry Petty is not a top offensive threat, but his continuous improvement on defense kept the Badgers in most of their games last year. Petty averaged 8.7 points and 6 rebounds a game, but more importantly, opponents shot just .462 and scored 65.9 points per game.

Captain Dan Hastings started 25 of the 27 games he played in last season and averaged 6.3 points. He finished second to Matthews in assists and was the most dependable ball handler on the team. His poise and leadership ability should be evident throughout the 1980-81

season.

Junior John Bailey and sophomore Greg Dandridge could find themselves starting much of the season after having good years in 1979-80. Dandridge, the former

# 1980-81 WISCONSIN BASKETBALL OUTLOOK

state "Player of the Year" is the best defensive guard on the squad and is one of the best ball handlers in the Badger lineup. Dandridge is being groomed for the point guard spot this fall and is expected to be a starter this winter.

Bailey has as much ability as anyone on the squad, but must work on his consistency on both ends of the floor to become effective. In his only start of the year, John scored eight points on long shots. Bailey is tabbed for action at the wing position.

Playing at the other wing may be sophomore forward Mike Kreklow. Kreklow, the runner-up to Dandridge for "Player of the Year" honors, saw action in 24 games last year. Kreklow has outstanding ability and is the team's best shooter. He will be Wisconsin's "designated shooter" this winter.

Wisconsin has led the Big Ten in rebounding the past two years, but with Chrnelich gone, the team lacks depth at the power positions. Keith Mitchell and Gary Zinkgraf are returning lettermen, but neither one is ready to step into a starting role.

Mitchell played in every game last year at both forward and center. He has the physical ability to make contributions at both ends of the court this year.

Zinkgraf has seen action in just nine games in his first two years. Severe ankle injuries have plagued Zinkgraf throughout his career. Despite the pain, Gary scored 6 points and had 6 rebounds in eleven minutes against Morgan State last year. He is recovering from corrective surgery and could become a major factor in the next two seasons.

The Badgers looked to the forward position when they signed recruits this spring. 6-8 James

Hildebrand, built in the mold of Michigan State's Ron Charles, is a great jumper and has all the tools to become a good player as a freshman. He averaged 15 points a game last year and was named to a high school all-American team.

Herb Lake, at 6-6 can play either forward or guard, but with his ball handling ability and quickness, he will be tried at guard. He averaged 25 points a game last year and was a high school all-American. He is expected to make a major contribution as a freshman.

Leroy Stahl is 6-7, but weighs just 180 pounds. He needs to work on the weights and be more physical to become a quality Big Ten forward. He has a soft shooting touch and is a good jumper.

Dwayne "Pete" Renfroe is the only pure guard signed by the Badgers. At 6-3, he has excellent speed and quickness. He is an intelligent player who needs only experience to become a top player for the Badgers.

The Badgers played a difficult schedule last year, but fared well against some of the stronger teams. Post-season tourney teams beaten by the Badgers included Marquette, Indiana, Ohio State, Minnesota and Iowa. Wisconsin recorded a 7-11 mark against eleven tournament-bound foes and lost five of the games by five points or less. On the season, the Badgers lost four overtime games and five others by five points or less.


Included in the 1980-81 schedule is an 18 game Big Ten slate, plus appearances in the Wisconsin Invitational and First Union Invitational, along with non-conference foes Alabama, Ball State, Texas Southern, Central Michigan and Marquette.

# **BADGER PROFILES**

JOHN BAILEY JR. G 6-3 175 Jr Macon, GA (Northeast)

For the second straight year John was primarily used as a backup to Wes Matthews at one guard spot, playing in 24 games . . . His only start came in the final game at Northwestern, where he scored eight points . . . His best performance as a Badger came in the Morgan State game where he made 6 of 8 field goals and scored a career high 13 points . . . John had his career best in assists in the Northwestern game and tied his career high in rebounds four times ... Prime candidate for a starting berth in 1980-81 ... His .532 shooting average was second best on the team ... He played in ten games as a freshman . . . First team of all-Georgia squad as a high school senior . . . He averaged 18 points, nine rebounds and 4.5 assists as his team went 25-4 ... Finished second in the MVP

Birthdate was February 5, 1960



balloting in the Georgia all-star game with 25 points and 7 assists . . . High school coach was Walter Johnson . . . Enrolled in Agricultural and Life Sciences.

COACH COFIELD SAYS: John is one of the most talented players on the team. He has speed, quickness and good leaping ability. He added necessary strength and weight during the off-season. He needs consistency both offensively and defensively in order to make outstanding contributions to our team. He has all the tools to become an excellent player.

				C	ARE	ERF	RECO	RD					
SEASON	G	FG	FGA	PCT	FT	FTA	PCT	REB	AVE	A	PF	PTS	AVE
1978-79	10	3	13	231	8	9	889	3	0.3	6	14	14	1.4
1979-80	24	25	47	532	8	12	667	9	0.4	18	39	58	2.4
SWA 3	34	28	60	467	16	21	762	12	0.4	24	53	72	2.1

### **BIG TEN ONLY**

SEASON	G	FG	FGA	PCT	FT	FTA	PCT	REB	AVE	A	PF	PTS	AVE
1978-79	6	3	7	429	2	3	667	1	0.2	2	5	8	1.3
1979-80			25	440	6	7	857	5	0.3	9	25	28	1.9
	21	14	32	438	8	10	800	6	0.3	11	30	36	1.7

#### CAREER BESTS


Most Points: 13 vs. Morgan State, December 23, 1979

Most Rebounds: 2 on five separate occasions Most Assists: 3 vs. Northwestern, March 1, 1980

Most Field Goals: 6 vs. Morgan State, December 23, 1979 Most Free Throws: 5 vs. Michigan State, February 14, 1980

#### GREG DANDRIDGE G 6-2 190 So Milwaukee, WI (Whitefish Bay Dominican) Birthdate was March 10, 1961

Gred played in 21 games as a freshman and started the first game against Illinois. He had a career high 3 assists, 2 rebounds and 2 steals to go along with 2 free throws in that game . . . He scored a career high coming off the bench in the finale at Northwestern with 10 points ... Greg should see considerable action this season . . . He is a good free throw shooter and a team player . . . Good ball handler and passer ... As a high school senior he was selected by HERTZ as the Wisconsin player of the year ... All-state on both polls . . . Second and third team all-state as a junior . . . Named to the high school all-American team as a senior ... Dominican's MVP for two years ... He led the team to 48 straight wins and two state WISAA championships



Averaged 15.5 points, four assists and 7 rebounds his final season . . . Played in the second annual state high school all-star game . . . High school coach was Don Gosz ... Enrolled in Pre-Business.

COACH COFIELD SAYS: Greg added weight and strength during the off-season. He is the best defensive guard we have. He will become an outstanding floor leader. He is extremely intelligent and understands the relationship of the clock to the game. He is an excellent penetrator and needs only to improve his jump shot range and get more experience.

# CAREER RECORD

SEASON	G	FG	FGA	PCT	FT	FTA	PCT	REB	AVE	A	PF	PTS	AVE
1979-80	21	10	26	385	8	11	727	14	0.7	16	24	28	1.3

# **BIG TEN ONLY**

SEASON	G	FG	FGA	PCT	FT	FTA	PCT	REB	AVE	A	PF	PTS	AVE
1979-80	12	7	17	412	8	10	800	7	0.6	8	19	22	1.8

#### CAREER BESTS

Most Points: 10 vs. Northwestern, March 1, 1980

Most Rebounds: 3 vs. Eastern Michigan, December 12, 1979 Most Assists: 3 vs. Nebraska, December 27, 1979 and vs. Illinois,


January 19, 1980

Most Field Goals: 3 vs. Northwestern, March 1, 1980 Most Free Throws: 4 vs. Northwestern, March 1, 1980

#### CLAUDE GREGORY F 6-8 220 Sr Washington, D.C. (Coolidge)

Birthdate was December 26, 1958

senior all-American candidate. Claude played in every game last year and started all but one game . . . His 18.4 scoring average ranked second on the squad, while he again led the team in rebounding with 254 . . . He finished sixth in Big Ten scoring at 17.7 and tied for third in rebounding at 8.8 . . . Third team all-Big Ten pick by UPI and honorable mention AP ... Ranks fifth on the Badger all-time scoring and rebounding lists ... Should become the all-time leading scorer sometime in January and the all-time rebounding leader late in the season . . . Ranked 11th in Big Ten scoring and tied for third in rebounding as a sophomore . . . Averaged 15.1 points as a sophomore ... Named SPORTS IL-LUSTRATED "Player of the Week" twice in the last two seasons ... Scored a



career high 31 points against Nebraska in the Rainbow Classic last winter and won the Classic scoring title over Louisville all-American Darrell Griffith...Scored in double figures in every game but two last year and had 13 games of 20 + points... High school coach was Frank Williams... Enrolled in Agricultural and Life Sciences.

COACH COFIELD SAYS: I expect Claude to be one of the most outstanding power forwards in the country this season. He needs only to improve his consistency on defense. He is a tremendously powerful and extremely physical power forward. While he is a good outside shooter, he is devastating inside. He should lead the team in scoring and rebounding this season.

#### **CAREER RECORD**

SEASON	G	FG	FGA	PCT	FT	FTA	PCT	REB	AVE	A	PF	PTS	AVE
1977-78	27	92	245	376	70	99	707	165	6.1	17	79	254	9.4
1978-79	27	168	385	436	71	106	670	236	8.7	29	97	407	15.1
1979-80	29	197	424	465	140	189	741	254	8.8	37	106	534	18.4
	83	457	1054	434	281	394	713	655	7.9	83	282	1195	14.4

#### **BIG TEN ONLY**

SEASON	G	FG	FGA	PCT	FT	FTA	PCT	REB	AVE	A	PF	PTS	AVE
1977-78	18	71	196	362	58	82	707	125	6.9	12	50	200	11.1
1978-79	18	111	251	442	42	63	667	156	8.7	15	66	264	14.7
1979-80	18	118	276	428	83	113	735	159	8.8	20	71	319	17.7
	54	300	723	415	183	258	709	440	8.1	47	187	783	14.5

#### CAREER BESTS

Most Points: 31 vs. Nebraska, December 27, 1979

Most Rebounds: 16 vs. Michigan State, March 3, 1979

Most Assists: 4 vs. Loyola, December 9, 1978; vs. Marquette, December 23,


1978; and vs. Cleveland State, December 22, 1979 Most Field Goals: 13 vs. Michigan, January 13, 1979

Most Free Throws: 11 vs. Morgan State, December 23, 1979

#### DAN HASTINGS (CAPTAIN) G 6-4 190 Sr Drexel Hill, PA (Monsignor Bonner)

Birthdate was January 29, 1958

Danny moved into a starting role last year and started 25 of the 27 games he played in ... He missed the first Ohio State game and the finale at Northwestern ... He scored a career high 17 points against Nebraska in the Rainbow Classic . . . Scored in double figures six times . . . Also grabbed a career high 7 rebounds against Michigan State . . . Ranked second on the team in assists and had the fewest turnovers of the regulars ... Danny is noted for his tough defense and outside shooting . . . Started in final four games as a sophomore ... Had a career high 10 assists in last game of 1979 Big Ten season against Michigan State ... Played in 26 games as a freshman with 2 starts . . . Named to captain the 1980-81 Badger squad . . . Threetime all-conference in high school and



named to the all-Philadelphia team as a senior . . . Selected to the all-star team in two summer leagues in 1977 . . . High school coach was Fran Dockerty . . . Enrolled in Letters and Science.

COACH COFIELD SAYS: Danny is an extremely intelligent player who gives consistency of effort and performance. He has some physical limitations, but he's smart enough to play within them. He doesn't make crucial mistakes and makes smart plays. His leadership ability is a key factor in this team's success.

#### CAREER RECORD

SEASON	G	FG	FGA	PCT	FT	FTA	PCT	REB	AVE	Α	PF	PTS	AVE
1977-78	26	34	77	442	6	8	750	34	1.4	22	29	74	2.8
1978-79	25	45	116	388	13	21	619	29	1.1	43	24	103	4.1
1979-80	27	74	170	435	22	29	759	49	1.8	72	49	170	6.3
	78	153	363	421	41	58	707	112	1.4	137	102	347	4.4

#### **BIG TEN ONLY**

SEASON	G	FG	FGA	PCT	FT	FTA	PCT	REB	AVE	A	PF	PTS	AVE
1977-78	17	19	47	404	2	4	500	20	1.2	10	21	40	2.4
1978-79	18	26	74	351	6	13	462	17	0.9	31	21	58	3.2
1979-80	16	36	91	396	10	12	833	29	1.8	32	31	82	5.1
	51	81	212	382	18	29	621	66	1.3	73	73	180	3.5

#### **CAREER BESTS**

Most Points: 17 vs. Nebraska, December 27, 1979

Most Rebounds: 7 vs. Michigan State, February 14, 1980 Most Assists: 10 vs. Michigan State, March 3, 1979

Most Field Goals: 8 vs. Cleveland State, December 22, 1979


Most Free Throws: 4 vs. St. Louis, December 2, 1978; vs. Michigan State,

March 3, 1979; and vs. Minnesota, February 23, 1980

#### STEVE JACOBSON G 6-1 180 Jr Pardeeville, WI

Birthdate was August 3, 1960

Steve was a walk-on last year and saw action in three games ... He played briefly against Nevada-Reno in the Rainbow Classic and against Michigan State ... Made 2 of 3 shots against Morgan State for his career high of 4 points ... He played with the Varsity Reserve squad as a freshman . . . He was fourth in scoring at 8.4 points and third in assists with 36 in 17 games ... He scored 664 points as a high school senior for a 26.6 average . . . He was an all-state selection as a senior ... All-conference and team's MVP both his junior and senior years . . . Played in the first annual state high school basketball all-star game . . . High school coach was Bruce Hammond ... Majoring in Business.



COACH COFIELD SAYS: Steve is known

on our team as "the Scrapper". He hustles all the time and puts a great deal of pressure on the other guards to be alert at all times and to work hard all the time. He makes an excellent contribution to this basketball team—particularly in the attitude department. He has a great desire to play.

#### CAREER RECORD

SEASON	G	FG	FGA	PCT	FT	FTA	PCT	REB	AVE	Α	PF	PTS	AVE
1978-79	2	1	7	143	0	1	000	2	1.0	0	3	2	1.0
1979-80	3	2	3	667	0	1	000	1	0.3	0	1	4	1.3
11279 84	5	3	10	300	0	2	000	3	0.6	0	4	6	1.2

#### **BIG TEN**


SEASON	G	FG	FGA	PCT	FT	FTA	PCT	REB	AVE	A	PF	PTS	AVE
1979-80	1	0	0	0-3	0	1	000	0	10-	0	1	0	_

#### CAREER BESTS

Most Points: 4 vs. Morgan State, December 23, 1979
Most Rebounds: 2 vs. Oral Roberts, December 29, 1978
Most Field Goals: 2 vs. Morgan State, December 23, 1979

#### MIKE KREKLOW F 6-6 195 So Neenah, WI

Mike saw action in 24 games as a freshman last year ... He scored his career high of 5 points against Eastern Michigan and Morgan State Also had two rebounds and two assists against Morgan State ... Probably the best shooter on the team ... Mike suffered through his first season, but has gained confidence and experience ... Deadly from the free throw line . . . Selected to the CONVERSE high school all-American squad as a high school senior ... Averaged 25 points a game and was named to the all-state team . . . Runnerup to teammate Greg Dandridge for "Player of the Year" honors ... He led his team to a 26-0 season and the WIAA state championship as a junior. Also named to the all-conference squad in volleyball two years ... His brother Birthdate was September 27, 1960



Wayne is a member of the Boston Celtics . . . High school coach was Ron Einerson . . . Enrolled in Pre-Business

COACH COFIELD SAYS: Mike worked extremely hard to develop his overall body strength. He plays with great intensity. His biggest assets are his attitude and his great shooting ability. He is an extremely intelligent player who could come into his own as a sophomore. We expect him to be the team's designated shooter this year.

#### CAREER RECORD

SEASON	G	FG	FGA	PCT	FT	FTA	PCT	REB	AVE	Α	PF	PTS	AVE
1979-80	24	3	20	150	15	19	789	14	0.6	7	24	21	0.9

### **BIG TEN ONLY**

SEASON	G	FG	FGA	PCT	FT	FTA	PCT	REB	AVE	A	PF	PTS	AVE
1979-80	14	2	8	250	4	5	800	8	0.6	1	14	8	0.6

#### **CAREER BESTS**

Most Points: 5 vs. Eastern Michigan, December 12, 1979 and vs. Morgan State. December 23, 1979


Most Rebounds: 2 vs. four teams in 1979-80

Most Assists: 2 vs. Morgan State, December 23, 1979
Most Field Goals: 2 vs. Michigan State, February 14, 1980
Most Free Throws: 5 vs. Eastern Michigan, December 12, 1979

#### KEITH MITCHELL F 6-9 210 Jr Taylor, MI (Truman)

### Birthdate was August 18, 1960

Keith appeared in all 29 games last year and started the first two Big Ten games against Indiana and Northwestern . . . Scored a season high of six points on two occasions last season . . . His career high of 11 came against Long Island as a freshman . . . Mainly used as a backup. Keith played both the strong forward and center positions last year ... He played in 25 games as a freshman ... He was selected to the second team of the Michigan all-state team as a high school senior ... Also named the MVP of his conference ... Named to the allsuburban all-Metropolitan Detroit ... All-tournament at the Akron all-American Classic . . . Appeared in two games against touring Soviet Junior team ... Representative of Michigan in National AAU tournament ... High



school coach was Frank Plecas . . . Enrolled in Pre-Business.

COACH COFIELD SAYS: Keith has been inconsistent in his past performances. He must eliminate fouling and play position defense. He is strong and physical and could make a big contribution to this team.

#### **CAREER RECORD**

SEASON	G	FG	FGA	PCT	FT	FTA	PCT	REB	AVE	A	PF	PTS	AVE
1978-79	25	18	51	353	7	14	500	60	2.4	5	58	43	1.7
1979-80	29	14	48	292	4	12	333	61	2.1	6	46	32	1.1
	54	32	99	323	11	26	423	121	2.2	11	104	75	1.4

#### **BIG TEN ONLY**

SEASON	G	FG	FGA	PCT	FT	FTA	PCT	REB	AVE	A	PF	PTS	AVE
1978-79	16	7	23	304	4	7	571	31	1.9	2	31	18	1.1
1979-80	18	3	18	167	1	6	167	30	1.7	3	25	7	0.4
	34	10	41	244	5	13	385	61	1.8	5	56	25	0.7

#### **CAREER BESTS**

Most Points: 11 vs. Long Island, December 1, 1978

Most Rebounds: 8 vs. Long Island, December 1, 1978 and vs. Illinois,


February 15, 1979

Most Assists: 2 vs. Nebraska, December 27, 1979
Most Field Goals: 5 vs. Long Island, December 1, 1978
Most Free Throws: 3 vs. Northwestern, February 24, 1979

#### LARRY PETTY C 6-9 235 Sr New York, NY (Power Memorial)

Birthdate was June 5, 1958

Larry played in every game last year but missed two starts due to flu . . . Averaged 8.7 points and 6 rebounds a game last season ... His best asset was his defensive play in the middle . . . Only two centers had better than average games while playing the Badgers ... Larry scored a season high 18 points against Army in which he made all nine of his shots from the floor ... He grabbed a season high 13 rebounds in the opener against Oklahoma City . . . Larry started every game as a sophomore with a 9.9 average . . . He made nine of ten shots and grabbed 12 boards in one game against Illinois ... He was 11th in Big Ten rebounding and 21st in scoring ... Larry appeared in all 27 games as a freshman ... He received all-American honors as a high school senior from



both PARADE and STREET and SMITH magazines ... A three-time selection to the New York Daily News all-city team ... Twice named MVP of the New York City Catholic League ... A two-time selection for AAU teams that toured Europe and the Soviet Union ... High school coach was Brother T. Jensen ... Enrolled in Letters and Science.

COACH COFIELD SAYS: We look for Larry to improve in every department this year. He has improved every year he has been at Wisconsin. He has worked extremely hard in developing overall strength and improving his body. Look for him to double his offensive output. He should have a fine season as a senior. He really did an excellent job on defense last year.

				C	ARE	ER F	RECO	RD					
SEASON	G	FG	FGA	PCT	FT	FTA	PCT	REB	AVE	A	PF	PTS	AVE
1977-78	27	50	138	362	34	63	540	128	4.7	11	80	134	5.0
1978-79	27	106	204	520	55	94	585	183	6.9	22	93	267	9.9
1979-80	29	97	210	462	59	107	551	175	6.0	25	97	253	8.7
	83	253	552	458	148	264	561	486	5.9	58	270	654	7.9
					BIG	TEN	ONL	Y					
SEASON	G	FG	FGA	PCT	FT	FTA	PCT	REB	AVE	A	PF	PTS	AVE
1977-78	18	28	73	384	20	33	606	61	3.4	5	49	76	4.2
1978-79	18	70	135	519	44	75	587	130	7.2	16	63	184	10.2
1979-80	18	50	119	420	30	58	517	105	5.8	17	59	130	7.2
	54	148	327	453	96	166	578	296	5.5	38	171	390	7.2
						The state of the state of	Marine Service	200					

#### CAREER BESTS

Most Points: 25 vs. Illinois, January 18, 1979

Most Rebounds: 15 vs. UW-Milwaukee, December 1, 1977

Most Assists: 4 vs. Purdue, February 3, 1979 and vs. Michigan State, February 14, 1980

Most Field Goals: 9 vs. DePaul, December 16, 1978; vs. Illinois, January 18, 1979; and vs. Army, December 30, 1979

Most Free Throws: 7 vs. Illinois, January 18, 1979; vs. Minnesota, January 20, 1979; and vs. DePaul, December 5, 1979

#### GARY ZINKGRAF F 6-7 205 Jr Bethesda, MD (Chevy Chase)

Birthdate was January 24, 1960

Gary saw action in six games last year, with his best game against Morgan State, where he scored six points and grabbed six rebounds . . . He saw action in just three games as a freshman ... ankles have hampered throughout his career ... Gary also scored 4 points against Army in the Rainbow Classic . . . He scored three points in his first game as a Badger ... His ankle problems began in high school where he misssed the first eight games of his senior year with a broken ankle . . . He averaged 17 points and 13 rebounds a game as a senior ... Twice named the team's MVP and co-captain ... A twotime selection to the all-conference team ... He received all-county honors after his junior year ... Played in the McDonald's Capitol Classic Scholarship Game held annually in Washington, D.C. . . . High school coach was Pete Menke . . Enrolled in Letters and Science.



COACH COFIELD SAYS: Gary has had an extremely difficult two years because he's been injured the entire time he's been here. He has some physical limitations, but he could be a major factor in this team's success. He is strong, physical, has excellent intensity and has the ability to score over bigger people inside. He is currently recovering from two ankle operations.

#### CARFER RECORD

SEASON	G	FG	FGA	PCT	FT	FTA	PCT	REB	AVE	A	PF	PTS	AVE
1978-79	3	1	3	333	1	2	500	5	1.7	0	1	3	1.0
1979-80	6	4	8	500	4	7	571	8	1.3	1	5	12	2.0
	9	5	11	455	5	9	556	13	1.4	1	6	15	1.7

#### **BIG TEN ONLY**

SEASON	G	FG	FGA	PCT	FT	FTA	PCT	REB	AVE	A	PF	PTS	AVE
1979-80	1	0	0	-	0	0	38 <u>11</u> (	0	0.0	0	1	0	0.0

#### CAREER BESTS

Most Points: 6 vs. Morgan State, December 23, 1979 Most Rebounds: 6 vs. Morgan State, December 23, 1979 Most Assists: 1 vs. Morgan State, December 23, 1979 Most Field Goals: 2 vs. Morgan State, December 23, 1979

Most Free Throws: 2 vs. Morgan State, December 23, 1979 and vs. Army,

December 30, 1979

#### JAMES HILDEBRAND F 6-8 190 Fr Columbia, SC (A.C. Flora)

James is one of four recruits signed by the Badgers this fall . . . Tall and thin with a build like Michigan State's Ron Charles . . . CONVERSE High School all-American honorable mention following his senior year at A.C. Flora, where he averaged 15 points per game . . . Named the team's Most Improved Player as a junior . . . All-area, all-conference and allstate as a senior . . . James played in the South Carolina North-South all-star game ... Named to the B/C all-stars camp top 60 in 1979 . . . American High School Athlete in 1980 . . . High school coach was Carl Williams . . . Enrolled in Letters and Science

COACH COFIELD SAYS: James Hildebrand is an excellent athlete. He has great leaping ability and excellent

touch. He possesses excellent quickness and speed. He needs strength and experience to become a very fine collegiate player.



# Birthdate was July 5, 1962

#### HERB LAKE JR. G 6-6 205 Fr Youngstown, OH (Chaney)

Herb was the first player to sign with the Badgers for the 1980-81 season ... One of the top five prospects from the state of Ohio . . . He averaged 25 points a game as a senior, 23.9 as a junior . . . Allcity twice . . . All-Northeastern Ohio. allstate and all-American as a senior ... Chaney High School's Most Valuable Player as a junior and senior ... Conference MVP as a senior ... Named to POPULAR SPORTS Pre-season top 25 players list ... Tremendous rebounder who is aggressive, but sometimes overanxious . . . High school coach was John Remias . . . Enrolled in Letters and Science.

COACH COFIELD SAYS: Herb is an excellent wing man who possesses outstanding ballhandling and passing

skills. Strong and physical, especially for a freshman. He could make an outstanding contribution to our team right away. He is smart and plays with excellent intensity. He needs experience to become a fine collegiate player.




#### DWAYNE "PETE" RENFROE G 6-3 175 Fr Sandersville, GA

Pete was the fourth freshman recruit signed by Coach Bill Cofield prior to the 1980-81 season . . . Averaged 26 points a game his senior year . . . An all-state selection, Pete was also on the Georgia first team all-star team . . . Shot 55 percent from the floor and 81 percent from the line last year . . . Named the team's Most Valuable Player four straight years . . . An excellent athlete, Pete also participated in track . . . High school coach was Randy Watts . . . Enrolled in Letters and Science.

COACH COFIELD SAYS: Pete has excellent speed, quickness and jumping ability. He is a very fine shooter. An intelligent player, he plays with excellent intensity. He needs only experience to become a very good player.

#### Birthdate was March 17, 1962




#### LEROY STAHL F 6-7 185 Fr Richland Center, WI

Leroy averaged 20.1 points per game during his high school career at Richland Center ... A second team all-state choice as a senior, he averaged 25 points, 12 rebounds and 4 blocked shots per game ... Shot 59 percent from the floor for his career ... Also a good free throw shooter ... Fine athlete that excelled in the high jump in track ... Named the Most Valuable basketball player in western Wisconsin following the 1979-80 season ... High school coach was Dennis Morgan ... Enrolled in Letters and Science.

COACH COFIELD SAYS: Leroy has excellent jumping ability and touch. His biggest weakness is a definite strength void. He needs strength and experience to become a fine player.

Birthdate was June 11, 1962





1980-81 WISCONSIN BASKETBALL TEAM

FRONT ROW (left to right)—Andy Gloor, student manager; Dwayne "Pete" Renfroe, Sandersville, GA; Greg Dandridge, Milwaukee; Claude Gregory, Washington, D.C.; Dan Hastings, Drexel Hill, PA; Larry Petty, New York, NY; John Bailey, Macon, GA; Steve Jacobson, Pardeeville; Gary Weber, student manager.

BACK ROW (left to right)—Assistant Coach Bo Ryan; Head Coach Bill Cofield; Herb Lake, Youngstown, OH; Gary Zinkgraf, Bethesda, MD; Leroy Stahl, Richland Center; James Hildebrand, Columbia, SC; Keith Mitchell, Taylor, MI; Mike Kreklow, Neenah; Graduate Assistant Todd Kuckkahn; Assistant Coach Don Gosz; Assistant Coach Ken Johnson; Stu Heifetz, student manager.

# 1980-81 UNIVERSITY OF WISCONSIN ALPHABETICAL ROSTER

No.	Name of Player	Pos	Hgt	Wgt	Age	Yr	Hometown (High School)—Coach
12	**Bailey, John	G	6-3	175	20	Jr	Macon, GA (Northeast)—Walter Johnson
5	*Dandridge, Greg	G	6-2	190	19	So	Milwaukee (Dominican)—Don Gosz
35	***Gregory, Claude	F	6-8	220	21	Sr	Washington, D.C. (Coolidge)—Frank Williams
21	***Hastings, Dan (C)	G	6-4	190	22	Sr	Drexel Hill, PA (Monsignor Bonner)—Fran Dockerty
20	Hildebrand, James	F	6-8	190	18	Fr	Columbia, SC (A.C. Flora)—Carl Williams
14	Jacobson, Steve	G	6-1	180	20	Jr	Pardeeville—Bruce Hammond
30	*Kreklow, Mike	F	6-6	195	19	So	Neenah—Ron Einerson
3	Lake, Herb	G	6-6	205	18	Fr	Youngstown, OH (Chaney)-John Remias
41	**Mitchell, Keith	F-C	6-9	210	20		Taylor, MI (Truman)—Frank Plecas
00	***Petty, Larry	С	6-9	235	22		New York, NY (Power Memorial)—Brother T. Jensen
24	Renfroe, Dwayne	G	6-3	180	18	Fr	Sandersville, GA-Alfred Carson
33	Stahl, Leroy	F	6-7	185	18	Fr	Richland Center—Dennis Morgan
44	*Zinkgraf, Gary	F	6-7	205	20	Jr	Bethesda, MD (Chevy Chase)—Peter Menke

Head Coach: William L. ''Bill'' Cofield Assistants: Bo Ryan, Ken Johnson, Don Gosz

Senior Manager: Stu Heifetz \*Denotes Major ''W'' Awards Won

# 1980-81 UNIVERSITY OF WISCONSIN NUMERICAL ROSTER

No.	Name of Player	Pos	Hgt	Wgt	Age	Yr	Hometown (High School)—Coach
00	***Petty, Larry	С	6-9	235	22		New York, NY (Power Memorial)—Brother T. Jensen
3	Lake, Herb	G	6-6	205	18	Fr	Youngstown, OH (Chaney)-John Remias
5	*Dandridge, Greg	G	6-2	190	19		Milwaukee (Dominican)—Don Gosz
12	*Bailey, John	G	6-3	175	20	Jr	Macon, GA (Northeast)—Walter Johnson
14	Jacobson, Steve	G	6-1	180	20	Jr	Pardeeville—Bruce Hammond
20	Hildebrand, James	F	6-8	190	18	Fr	Columbia, SC (A.C. Flora)—Carl Williams
21	***Hastings, Dan (C)	G	6-4	190	22	Sr	Drexel Hill, PA (Monsignor Bonner)—Fran Dockerty
24	Renfroe, Dwayne	G	6-3	180	18	Fr	Sandersville, GA-Alfred Carson
30	*Kreklow, Mike	F	6-6	195	19		Neenah—Ron Einerson
33	Stahl, Leroy	F	6-7	185	18	Fr	Richland Center—Dennis Morgan
35	***Gregory, Claude	F	6-8	220	21		Washington, D.C. (Coolidge)—Frank Williams
41	**Mitchell, Keith	F-C	6-9	210	20	Jr	Taylor, MI (Truman)—Frank Plecas
44	*Zinkgraf, Gary	F	6-7	205	20		Bethesda, MD (Chevy Chase)—Peter Menke

Head Coach: William L. "Bill" Cofield Assistants: Bo Ryan, Ken Johnson, Don Gosz

Senior Manager: Stu Heifetz
\*Denotes Major ''W'' Awards Won

# **FINAL 1979-80 BASKETBALL STATISTICS**

29 Games (15-14); Big Ten 7-11; Home 11-4; Road 2-9; Neutral 2-1

Name of Player	G-GS	FG-FGA	PCT	FT-FTA	PCT	REB	AVE	PF-D	A	TO	BLK	S	PTS	AVE	MIN	HG
Wesley Matthews	28-26	211-412	512	127-143	888	73	2.6	88-4	118	135	11	42	549	19.6	955	30
Big Ten	17-15	117-252	464	82- 95	863	46	2.7	57-3	50	81	6	23	316	18.6	588.5	30
	29-28	197-424	465	140-189	741	254	8.8	106-7	37	112	20	26	534	18.4	1001	31
Claude Gregory	18-17	118-276	428	83-113	735	159	8.8	71-6	20	76	15	16	319	17.7	642.5	27
Joe Chrnelich	29-29	123-230	535	53- 81	654	209	7.2	83-4	58	54	8	25	300	10.3	982	19
	18-18	78-145	538	35- 54	648	127	7.1	54-2	38	36	5	16	191	10.6	648.5	19
Big Ten	29-26	97-210	462	59-107	551	175	6.0	97-5	25	56	16	14	253	8.7	960.5	18
Larry Petty	18-15	50-119	420	30- 58	517	105	5.8	59-3	17	34	11	10	130	7.2	603.5	17
Big Ten		74-170	435	22- 29	759	49	1.8	49-2	72	48	2	20	170	6.3	788.5	17
Dan Hastings	27-25	36- 91	396	10- 12	833	29	1.8	31-1	32	27	1	12	82	5.1	451.5	12
Big Ten	16-14	25- 47	532	8- 12	667	9	0.4	39-2	18	21	6	8	58	2.4	164.5	13
John Bailey	24- 1		440	6- 7	857	5	0.3	25-2	9	15	5	2	28	1.9	107	9
Big Ten	15- 1	11- 25	333	7- 11	636	34	1.5	23-1	21	20	0	5	39	1.7	281.5	6
Arnold Gaines	23- 4	16- 48			714	26	2.0	18-1	15	13	0	A	29	2.2	217.5	5
Big Ten	13- 4	12- 29	414		333	61	2.1	46-1	6	17	0	2	32	1.1	289.5	6
Keith Mitchell	29- 2	14- 48	292	4- 12	167		1.7	25-1	3	10	0	1	7	0.4	154	4
Big Ten	18- 2	3- 18	167	1- 6		30	0.7	24-0	16	18	0	1	28	1.3	217.5	10
Greg Dandridge	21- 1	10- 26	385	8- 11	727	14		19-0	0	11	0	4	22	1.8	127.5	10
Big Ten	12- 1	7- 17	412	8- 10	800		0.6	24-0	7	17	1	2	21	0.9	144.5	5
Mike Kreklow	24- 0	3- 20	150	15- 19	789	14	0.6		1		0	0	0	0.6	64	A
Big Ten	14- 0	2- 8	250	4- 5	800	8	0.6	14-0	!	11	0	0	20	1.1	110.5	6
Mark Newburg	18- 1	6- 15	400	8- 13	615	46	2.6	9-0		1	0	4	12	1.1	67	6
Big Ten	11- 1	4- 10	400	4- 7	571	23	2.1	5-0	1	4	U	2	0.000		22.5	6
Gary Zinkgraf	6- 0	4- 8	500	4- 7	571	8	1.3	5-0	1	0	0	0	12	2.0	1	0
Big Ten	1- 0	0- 0	-	0- 0	-	0	0.0	1-0	0	0	U	U	U	0.0		4
Bob Jenkins	4- 1	1- 5	200	2- 3	667	3	0.8	3-0	1	1	0	0	4	1.0	28	4
Big Ten	1-1	1- 4	250	2- 2	1000	2	2.0	2-0	1	0	0	0	4	4.0	21	4
Steve Jacobson	3- 0	2- 3	667	0- 1	000	1	0.3	1-0	0	0	0	3	4	1.3	(	4
Big Ten	1- 0	0- 0	-	0- 1	000	0	0.0	1-0	0	0	0	0	0	0.0	2	0
WISCONSIN	29-145	783-1666	470	457-638	716	1062#	36.6	597-26	380	513	65	151	2023	69.8	5900	103
Big Ten	18- 90	439- 994	442	270-377	716	642+	35.7	389-19	194	326	44	90	1148	63.8	3675	80
OPPONENTS	29-145	749-1620	462	413-578	715	923#	31.8	574-23	335	510	93	164	1911	65.9	5900	92
Big Ten	18- 90	465- 962	474	264-370	714	574+	31.9	359-15	202	294	68	98	1176	65.3	3675	82

#Includes team rebounds (Wisconsin 112, Opponents 104)

Deadball rebounds (Wisconsin 74, Opponents 41)

+Includes team rebounds (Wisconsin 58, Opponents 63)
Deadball rebounds (Wisconsin 39, Opponents 19)

# **WISCONSIN BASKETBALL RECORD FOR 1979-80**

Badgers Game-by-Game in 1979-80 (15-14; 7-11)

		remis are				WIS		OPF	,					
	Date	Place:		Result:		FG%	FT%	FG%	FT%	Crowd:	Scoring:		Rebounding:	
	Nov 30	Madison	99	Oklahoma City	92	519	542	500	783	4,965	Matthews	29	Petty	13
	Dec 1	Madison	68	East Tennessee S		526	500	365	769	5,803	Matthews	27	Gregory	13
	Dec 5	Chicago, IL	77	De Paul	90	471	722	581	667	5,308			Gregory,	
	Dec 3	Gilicago, IL	9 '	Doradi							Matthews	27	Petty	6
	Dec 8	Madison	62	Alabama	66	436	824	517	600	6,943	Gregory	20	Gregory	9
	Dec 12	Madison	69	Eastern Michigan	57	448	654	407	684	4,912	Matthews	25	Gregory	8
	Dec 15	Milwaukee, WI	57	Marquette	56	462	600	387	615	10,938	Matthews	17	Petty	12
	Dec 22	Madison Madison	103	Cleveland State	78	529	758	507	769	5,837	Matthews	27	Chrnelich	12
	Dec 23	Madison	94	Morgan State	42	479	800	300	667	5,070	Matthews	22	Petty	9
	Dec 27	Honolulu, HI	82	Nebraska	(OT) 83	548	583	538	794	4,497	Gregory	31	Gregory	. 9
	Dec 29	Honolulu, Hi	86	Nevada-Reno	61	540	914	344	630	1,095	Gregory	22	Chrnelich	6
	Dec 30	Honolulu, HI	78	Army	54	744	875	452	800	764	Gregory, Petty,			
											Matthews	18	Gregory	4
	lan 2	Madison	75	Northwestern	66	431	806	644	889	6,207	Gregory,		Chrnelich,	
27	Jan 3	Mauisuii	13	MOILIIWCSICIII	-						Matthews	23	Matthews	8
	lon E	Madison	52	Indiana	50	426	632	382	615	9,557	Gregory	15	Gregory	11
	Jan 5 Jan 10	Minneapolis, MN	76		(OT) 82	592	857	541	615	15,331	Gregory	27	Gregory	9
	Jan 12	lowa City, IA	65	lowa	66	433	867	509	571	13,365	Matthews	24	Gregory	14
	Jan 17	East Lansing, MI	61	Michigan State	62	379	739	566	667	10,004	Matthews	27	Petty	9
	Jan 19	Madison	64	Illinois	69	448	667	393	794	10,386	Matthews	25	Chrnelich	17
	Jan 24	Madison	60		(OT) 73	382	471	400	750	9,192	Gregory	15	Gregory	11
	Jan 26	Columbus, OH	72	Ohio State	71	538	615	519	809	13,591	Matthews	25	Petty	12
	Jan 31	Madison	69	Michigan	(OT) 73	500	591	545	619	7,850	Gregory	26	Gregory	12
	Feb 2	Madison	70	Ohio State	67	467	667	517	583	11,059	Gregory	23	Chrenlich	10
	Feb 7	Champaign, IL	50	Illinois	67	340	636	483	500	13,873	Matthews	24	Chrnelich	12
	Feb 9	Ann Arbor, MI	59	Michigan	68	407	579	491	762	13,341	Gregory	19	Gregory	9
	Feb 14	Madison	80	Michigan State	66	458	765	414	783	8,134			Chrnelich	9
	Len 14	mauison	00	inionigan otato							Chrnelich	19	Petty	9
	Feb 16	West Lafayette, IN	61	Purdue	69	414	813	490	700	14,123	Matthews	30	Petty	9
	Feb 21	Madison	62	lowa	58	474	800	489	750	8,150	Petty	17	Gregory	8
	Feb 23	Madison	70	Minnesota	55	426	882	355	688	11,895			Chrnelich,	
	Len 59	mauisuii	,,	milliooota							Gregory	20	Gregory	11
	Feb 28	Bloomington, IN	52	Indiana	61	426	706	439	893	17,216	Gregory	21	Gregory	9
	Mar 1	Evanston, IL	50	Northwestern	53	438	667	415	679	3,377	Chrnelich	14	Gregory	13

**FINAL 1980 BIG TEN STANDINGS** 

	(C	nce)			OPP	OPP	(All Games)			
Team	W	L	Pct	Pts	Ave	Pts	Ave	W	L	Pct
1. Indiana	13	5	.722	1193	66.3	1125	62.5	21	8	.724
2. Ohio State	12	6	.667	1251	69.5	1204	66.8	21	8	.724
3. Purdue	11	7	.611	1187	65.9	1162	64.6	23	10	.687
4. lowa	10	8	.556	1223	67.9	1199	66.6	23	10	.687
Minnesota	10	8	.556	1247	69.3	1222	67.9	21	11	.656
6. Illinois	8	10	.444	1284	71.3	1239	68.6	22	13	.629
Michigan	8	10	.444	1240	68.9	1250	69.4	17	13	.567
8. Wisconsin	7	11	.389	1148	63.8	1176	65.3	15	14	.517
9. Michigan State	6	12	.333	1218	67.7	1274	70.8	12	15	.444
10. Northwestern	5	13	.278	1162	64.6	1303	72.4	10	17	.370

**TEAM STATISTICS** (Conference Games Only)

HELD GOAL	. PERCENTA	GE		OPPONENTS' FIELD	GOAL PER	CENTAG	E
Team	FG	FGA	Pct	Team	FG	FGA	Pct
1. Minnesota	507	990	.512	1. Indiana	433	986	.439
2. Michigan State	481	948	.507	2. Purdue	463	1035	.447
3. Indiana	464	949	.489	3. Ohio State	475	1042	.455
4. Michigan	503	1050	.479	4. Illinois	480	1034	.464
5. Ohio State	508	1069	.475	5. Wisconsin	456	962	.474
6. lowa	484	1022	.474	6. Minnesota	492	1029	.478
7. Illinois	497	1066	.466	7. lowa	492	1021	.482
8. Northwestern	460	991	.464	8. Michigan State	483	992	.487
9. Purdue	464	1035	.448	9. Northwestern	509	1022	.498
10. Wisconsin	439	994	.442	10. Michigan	525	1005	.522
FREE THROV	W PERCENTA	GE		REROUNI	AVERAGE		

FREE IMKUV	Y PERCENIA	llit		KEBUUN			
					REB	OPP	Mar-
Team	FT	FTA	Pct	Team	Avg	Avg	gin
1. Illinois	290	375	.773	1. Wisconsin	35.7	31.9	+3.8
2. Minnesota	233	313	.744	2. Ohio State	36.8	33.7	+2.9
3. Northwestern	242	333	.727	3. Minnesota	32.8	30.8	+2.0
4. Wisconsin	270	377	.716	4. Purdue	36.6	34.7	+1.9
Michigan	235	328	.716	5. lowa	36.0	34.5	+1.5
6. Indiana	265	373	.710	6. Illinois	35.3	34.7	+0.6
7. Michigan State	254	359	.702	7. Indiana	34.7	34.2	+0.5
8. Ohio State	235	336	.699	8. Michigan	30.7	34.0	-3.3
9. lowa	255	377	.676	9. Northwestern	30.3	34.9	-4.6
10. Purdue	259	390	.664	Michigan State	28.9	33.5	-4.6

# **ALL-TIME TEAM vs. TEAM RECORDS**

1905 through 1980

Note: Read across for wins, down for losses.

8	Chi	III	Ind	lowa	Mich	MSU	Minn	NU	OSU	Pur	Wis	Won	Lost	Pct
Chi	-	30	12	13	10	8-8	25	22	16	20	20	168	296	.362
III	39	_	50	44	50	22	69	74	66	57	72	543	433	.556
Ind	24	52	_	66	61	33	56	63	61	50	55	521	404	.563
lowa	33	43	42	_	35	24	55	64	44	45	49	434	449	.515
Mich	27	47	33	50	_	27	46	60	45	39	53	427	413	.508
MSU	_	26	16	27	25	_	22	29	28	18	26	217	231	.484
Minn	38	49	46	68	43	28	_	60	33	57	68	*490	*477	.507
NU	25	29	35	41	42	22	40	_	37	30	46	347	579	.375
OSU	28	45	52	42	59	20	48	68	12	51	48	461	427	.519
Pur	36	60	72	51	47	30	56	74	54		64	544	415	.567
Wis	46	52	46	47	41	25	60	65	43	48	1	437	501	.486

Playoff games of 1908, 1968 and 1974 are not included in above totals.

<sup>\*-</sup>NCAA declares forfeit to 0-27 in 1977. Not included in above totals.

# FINAL 1980 INDIVIDUAL STATISTICS

(Conference Games Only)

			FO FO.4	Dat	FTFTA	Det	Dak	PF	Die	Aun	u
		G	FG-FGA	Pct	FT-FTA	Pct	Reb	Ave	Pts	Ave	Hi
1. Jay Vincent, MSU			153-301	.508	91-121	.752	141	3.5	397	22.1	36
2. Mike McGee, MICH			160-351	.456	60-89	.674	73	1.8	380	21.1	30
3. Joe Barry Carroll, PUR			134-291	.460	73-111	.658	169	3.1	341	18.9	28
4. Wesley Matthews, WIS			117-252	.464	82-95	.863	46	3.4	316	18.6	30
<ol><li>Herb Williams, OSU</li></ol>			135-263	.513	60-88	.681	169	2.6	330	18.3	26
6. Claude Gregory, WIS		18	118-276	.428	83-113	.735	159	3.9	319	17.7	27
7. Eddie Johnson, ILL			130-275	.473	48-70	.686	148	2.9	308	17.1	26
8. Kevin McHale, MINN		18	126-231	.543	37-50	.740	159	2.8	289	16.1	29
<ol><li>Steve Krafcisin, IOWA</li></ol>			110-194	.567	52-86	.605	134	3.2	272	15.1	23
Kelvin Ransey, OSU		18	112-238	.470	48-64	.750	73	3.0	272	15.1	26
11. Mark Smith, ILL		18	88-168	.524	82-96	.854	103	3.7	258	14.3	27
12. Isiah Thomas, IND		18	95-186	.511	66-87	.759	73	3.6	256	14.2	28
13. Rod Roberson, NU			108-191	.565	39-54	.722	60	2.5	255	14.2	27
14. Ron Charles, MSU		18	103-153	.673	39-73	.534	150	3.8	245	13.6	24
15. Butch Carter, IND		18	93-164	.567	56-73	.767	72	2.8	242	13.4	22
16. Kenny Arnold, IOWA		18	85-194	.438	58-76	.763	55		228	12.7	27
17. Mike Campbell, NU		18	97-180	.539	32-39	.821	102	2.8	226	12.6	21
18. Clark Kellogg, OSU		18	84-205	.409	46-58	.793	142		214	11.8	19
19. Mark Hall, MINN		18	84-157	.535	45-62	.725	37	2.7	213	11.8	22
20. Kevin Boyle, IOWA		18	87-178	.489	36-54	.667	120	2.8	210	11.7	24
21. Keith Edmonson, PUR		18	84-179	.469	49-62	.790	70	2.7	207	11.5	22
22. Jim Stack, NU		18	85-202	.421	34-46	.739	93	2.7	204	11.3	21
23. Darryl Mitchell, MINN		18	65-129	.504	71-85	.835	51	2.2	201	11.2	21
24. Drake Morris, PUR		18	73-151	.483	53-72	.736	87	2.7	199	11.1	29
25. Vince Brookins, IOWA		17	77-170	.453	31-38	.816	76	2.2	185	10.9	25
Lora the third seemen						SEE THE	3144 A 14F	DACI	· /40 F	- 841- \	
FIELD GOAL AVERA				Det	FR	REE THRO	JM AAF				-
	C	EC	ECA								PCI
1 Ron Charles MSII	18	FG 103	FGA 153	Pct 673	1. Wesley	v Matthe	ws. WIS	G 1		FTA 95	Pct .863
1. Ron Charles, MSU	18	103	153	.673	1. Wesley			1	7 82	95	.863
2. Steve Krafcisin, IOWA	18 18	103	153 194	.673 .567	Terry I	Donnelly	, MSU	1	<b>7 82</b> 8 44	<b>95</b> 51	<b>.863</b>
2. Steve Krafcisin, IOWA Butch Carter, IND	18 18 18	103 110 93	153 194 164	.673 .567 .567	Terry I	Donnelly Range, I	, MSU LL	1 1 1	<b>7 82</b> 8 44 8 43	<b>95</b> 51 50	.863 .863 .860
Steve Krafcisin, IOWA     Butch Carter, IND     Rod Roberson, NU	18 18 18 18	103 110 93 108	153 194 164 191	.673 .567 .567	Terry I 3. Perry I 4. Mark S	Donnelly Range, I Smith, II	, MSU LL LL	1 1 1	7 82 8 44 8 43 8 82	95 51 50 96	.863 .863 .860 .854
2. Steve Krafcisin, IOWA Butch Carter, IND 4. Rod Roberson, NU 5. Kevin McHale, MINN	18 18 18 18	103 110 93 108 126	153 194 164 164 191 3 231	.673 .567 .567 .565 .543	Terry I 3. Perry I 4. Mark S 5. Brian I	Donnelly Range, I Smith, II Gibson,	, MSU LL LL NU	1 1 1 1 1	7 82 8 44 8 43 8 82 8 46	95 51 50 96 55	.863 .863 .860 .854 .836
2. Steve Krafcisin, IOWA Butch Carter, IND 4. Rod Roberson, NU 5. Kevin McHale, MINN 6. Mike Campbell, NU	18 18 18 18 18	103 110 93 108 126	153 194 164 164 191 3 231 7 180	.673 .567 .567 .565 .543 .539	Terry I 3. Perry I 4. Mark S 5. Brian O 6. DarryI	Donnelly Range, I Smith, II Gibson, Mitchel	, MSU LL LL NU I, MINN	1 1 1 1 1	7 82 8 44 8 43 8 82 8 46 8 71	95 51 50 96 55 85	.863 .863 .860 .854 .836 .835
2. Steve Krafcisin, IOWA Butch Carter, IND 4. Rod Roberson, NU 5. Kevin McHale, MINN 6. Mike Campbell, NU 7. Mark Hall, MINN	18 18 18 18 18 18	103 110 93 108 126 97 84	153 194 164 164 191 15 180 157	.673 .567 .567 .565 .543 .539	Terry I 3. Perry I 4. Mark S 5. Brian I 6. DarryI 7. Clark	Donnelly Range, I Smith, II Gibson, Mitchel Kellogg,	, MSU LL LL NU I, MINN OSU	1 1 1 1 1 1	7 82 8 44 8 43 8 82 8 46 8 71 8 46	95 51 50 96 55 85 58	.863 .863 .860 .854 .836 .835 .793
2. Steve Krafcisin, IOWA Butch Carter, IND 4. Rod Roberson, NU 5. Kevin McHale, MINN 6. Mike Campbell, NU 7. Mark Hall, MINN 8. Mark Smith, ILL	18 18 18 18 18 18 18	103 110 93 108 126 97 84 88	3 153 1 194 3 164 3 191 5 231 7 180 4 157 3 168	.673 .567 .567 .565 .543 .539 .535	Terry I 3. Perry I 4. Mark S 5. Brian I 6. Darryl 7. Clark 8. Keith I	Donnelly Range, I Smith, II Gibson, Mitchel Kellogg, Edmonso	, MSU LL NU I, MINN OSU on, PUR	1 1 1 1 1 1 1	7 82 8 44 8 43 8 82 8 46 8 71 8 46 8 49	95 51 50 96 55 85 58 62	.863 .863 .860 .854 .836 .835 .793
2. Steve Krafcisin, IOWA Butch Carter, IND 4. Rod Roberson, NU 5. Kevin McHale, MINN 6. Mike Campbell, NU 7. Mark Hall, MINN 8. Mark Smith, ILL 9. Herb Williams, OSU	18 18 18 18 18 18 18 18	103 110 93 108 126 97 84 88 135	3 153 1 194 3 164 3 191 5 231 7 180 4 157 8 168 5 263	.673 .567 .567 .565 .543 .539 .535 .524	Terry I 3. Perry I 4. Mark S 5. Brian I 6. DarryI 7. Clark 8. Keith I 9. Paul H	Donnelly Range, I Smith, II Gibson, Mitchell Kellogg, Edmonso	, MSU LL LL NU I, MINN OSU on, PUR n, MICH	1 1 1 1 1 1 1 1 1 1 1 1 1 1 1 1 1 1 1	7 82 8 44 8 43 8 82 8 46 8 71 8 46 8 49 8 52	95 51 50 96 55 85 58 62 67	.863 .860 .854 .836 .835 .793 .790
2. Steve Krafcisin, IOWA Butch Carter, IND 4. Rod Roberson, NU 5. Kevin McHale, MINN 6. Mike Campbell, NU 7. Mark Hall, MINN 8. Mark Smith, ILL 9. Herb Williams, OSU 10. Isiah Thomas, IND	18 18 18 18 18 18 18 18 18	103 110 93 108 126 97 84 88 135	3 153 1 194 3 164 3 191 5 231 7 180 4 157 8 168 5 263 186	.673 .567 .567 .565 .543 .539 .535 .524 .513	Terry I 3. Perry I 4. Mark S 5. Brian I 6. Darryl 7. Clark 8. Keith I	Donnelly Range, I Smith, II Gibson, Mitchell Kellogg, Edmonso	, MSU LL LL NU I, MINN OSU on, PUR n, MICH	1 1 1 1 1 1 1	7 82 8 44 8 43 8 82 8 46 8 71 8 46 8 49 8 52	95 51 50 96 55 85 58 62	.863 .863 .860 .854 .836 .835 .793
2. Steve Krafcisin, IOWA Butch Carter, IND 4. Rod Roberson, NU 5. Kevin McHale, MINN 6. Mike Campbell, NU 7. Mark Hall, MINN 8. Mark Smith, ILL 9. Herb Williams, OSU 10. Isiah Thomas, IND 11. Jay Vincent, MSU	18 18 18 18 18 18 18 18 18 18	103 110 93 108 126 97 84 88 135 95	3 153 1 194 3 164 3 191 5 231 7 180 4 157 8 168 5 263 186 3 301	.673 .567 .567 .565 .543 .539 .535 .524 .513 .511	Terry I 3. Perry I 4. Mark S 5. Brian I 6. DarryI 7. Clark 8. Keith I 9. Paul H	Donnelly Range, I Smith, II Gibson, Mitchell Kellogg, Edmonso	, MSU LL LL NU I, MINN OSU on, PUR n, MICH	1 1 1 1 1 1 1 1 1 1 1 1 1 1 1 1 1 1 1	7 82 8 44 8 43 8 82 8 46 8 71 8 46 8 49 8 52	95 51 50 96 55 85 58 62 67	.863 .860 .854 .836 .835 .793 .790
2. Steve Krafcisin, IOWA Butch Carter, IND 4. Rod Roberson, NU 5. Kevin McHale, MINN 6. Mike Campbell, NU 7. Mark Hall, MINN 8. Mark Smith, ILL 9. Herb Williams, OSU 10. Isiah Thomas, IND	18 18 18 18 18 18 18 18 18	103 110 93 108 126 97 84 88 135	3 153 1 194 3 164 3 191 5 231 7 180 4 157 8 168 5 263 186 3 301	.673 .567 .567 .565 .543 .539 .535 .524 .513	Terry I 3. Perry I 4. Mark S 5. Brian I 6. DarryI 7. Clark 8. Keith I 9. Paul H	Donnelly Range, I Smith, II Gibson, Mitchell Kellogg, Edmonso	, MSU LL LL NU I, MINN OSU on, PUR n, MICH	1 1 1 1 1 1 1 1 1 1 1 1 1 1 1 1 1 1 1	7 82 8 44 8 43 8 82 8 46 8 71 8 46 8 49 8 52	95 51 50 96 55 85 58 62 67	.863 .860 .854 .836 .835 .793 .790
2. Steve Krafcisin, IOWA Butch Carter, IND 4. Rod Roberson, NU 5. Kevin McHale, MINN 6. Mike Campbell, NU 7. Mark Hall, MINN 8. Mark Smith, ILL 9. Herb Williams, OSU 10. Isiah Thomas, IND 11. Jay Vincent, MSU	18 18 18 18 18 18 18 18 18 18	103 110 93 108 126 97 82 88 135 95 153	3 153 1 194 3 164 3 191 5 231 7 180 4 157 8 168 5 263 186 3 301	.673 .567 .567 .565 .543 .539 .535 .524 .513 .511	Terry I 3. Perry I 4. Mark S 5. Brian I 6. DarryI 7. Clark 8. Keith I 9. Paul H	Donnelly Range, I Smith, II Gibson, Mitchell Kellogg, Edmonso leuerma Carter,	, MSU LL LL NU I, MINN OSU on, PUR n, MICH	1 1 1 1 1 1 1 1 1 1 1 1 1 1 1 1 1 1 1	7 82 8 44 8 43 8 82 8 46 8 71 8 46 8 49 8 52 8 56	95 51 50 96 55 85 58 62 67	.863 .860 .854 .836 .835 .793 .790 .776
2. Steve Krafcisin, IOWA Butch Carter, IND 4. Rod Roberson, NU 5. Kevin McHale, MINN 6. Mike Campbell, NU 7. Mark Hall, MINN 8. Mark Smith, ILL 9. Herb Williams, OSU 10. Isiah Thomas, IND 11. Jay Vincent, MSU 12. Kevin Boyle, IOWA	18 18 18 18 18 18 18 18 18 18	103 110 93 108 126 97 84 88 135 95 153 87	153 194 164 164 191 162 180 157 180 157 168 168 168 177 178	.673 .567 .567 .565 .543 .539 .535 .524 .513 .511 .508 .489	Terry I 3. Perry I 4. Mark S 5. Brian I 6. DarryI 7. Clark 8. Keith I 9. Paul H 10. Butch	Donnelly Range, I Smith, II Gibson, Mitchel Kellogg, Edmonso leuermal Carter,	, MSU LL LL NU I, MINN OSU ODN, PUR N, MICH IND	1 1 1 1 1 1 1 1 1 1 1 1 1 1 1 1 1 1 1	7 82 8 44 8 43 8 82 8 46 8 71 8 46 8 49 8 52 8 56	95 51 50 96 55 85 58 62 67 73	.863 .863 .860 .854 .835 .793 .790 .776 .767
2. Steve Krafcisin, IOWA Butch Carter, IND 4. Rod Roberson, NU 5. Kevin McHale, MINN 6. Mike Campbell, NU 7. Mark Hall, MINN 8. Mark Smith, ILL 9. Herb Williams, OSU 10. Isiah Thomas, IND 11. Jay Vincent, MSU 12. Kevin Boyle, IOWA  REBOUND A 1. Herb Williams, OSU	18 18 18 18 18 18 18 18 18 18	103 110 93 108 126 97 84 88 135 95 153 87	153 194 164 164 191 162 180 157 168 167 168 169 178	.673 .567 .567 .565 .543 .539 .535 .524 .513 .511 .508 .489	Terry i 3. Perry i 4. Mark i 5. Brian i 6. Darryi 7. Clark i 8. Keith i 9. Paul H 10. Butch	Donnelly Range, I Smith, II Gibson, Mitchel Kellogg, Edmonso leuermal Carter,	, MSU LL NU I, MINN OSU DDD, PUR N, MICH IND	1 1 1 1 1 1 1 1 1 1 1 1 1 1 1 1 1 1 1	7 82 8 44 8 43 8 82 8 46 8 71 8 46 8 49 8 52 8 56 AGE No 8 115	95 51 50 96 55 85 58 62 67 73	.863 .863 .860 .854 .835 .793 .790 .776 .767
2. Steve Krafcisin, IOWA Butch Carter, IND 4. Rod Roberson, NU 5. Kevin McHale, MINN 6. Mike Campbell, NU 7. Mark Hall, MINN 8. Mark Smith, ILL 9. Herb Williams, OSU 10. Isiah Thomas, IND 11. Jay Vincent, MSU 12. Kevin Boyle, IOWA  REBOUND A 1. Herb Williams, OSU Joe Barry Carroll, PUR	18 18 18 18 18 18 18 18 18 18	103 110 93 108 126 97 84 88 135 95 153 87 <b>AGE G</b>	153 194 164 191 180 180 187 180 180 180 186 186 186 186 177 178 169 169	.673 .567 .567 .565 .543 .539 .535 .524 .513 .511 .508 .489	Terry i 3. Perry i 4. Mark s 5. Brian i 6. Darryi 7. Clark 8. Keith i 9. Paul H 10. Butch	Donnelly Range, I Smith, II Gibson, Mitchel Kellogg, Edmonso leuermal Carter, Ransey Thomas,	, MSU LL LL NU I, MINN OSU on, PUR n, MICH IND	1 1 1 1 1 1 1 1 1 1 1 1 1 1 1 1 1 1 1	7 82 8 44 8 43 8 82 8 46 8 71 8 46 8 49 8 52 8 56 AGE No 8 115 8 96	95 51 50 96 55 85 58 62 67 73 <b>Ave</b> 6.3 5.3	.863 .863 .860 .854 .836 .835 .793 .790 .776 .767
2. Steve Krafcisin, IOWA Butch Carter, IND 4. Rod Roberson, NU 5. Kevin McHale, MINN 6. Mike Campbell, NU 7. Mark Hall, MINN 8. Mark Smith, ILL 9. Herb Williams, OSU 10. Isiah Thomas, IND 11. Jay Vincent, MSU 12. Kevin Boyle, IOWA  REBOUND A  1. Herb Williams, OSU Joe Barry Carroll, PUR 3. Claude Gregory, WIS	18 18 18 18 18 18 18 18 18 18	103 110 93 108 126 97 84 88 135 95 153 87 18 18 18	153 194 164 191 180 180 187 180 180 186 186 186 186 186 177 178 189 169 169 159	.673 .567 .567 .565 .543 .539 .535 .524 .513 .511 .508 .489 <b>Ave</b> 9.4 9.4 <b>8.8</b>	Terry I 3. Perry I 4. Mark S 5. Brian ( 6. Darry) I 7. Clark I 8. Keith I 9. Paul H 10. Butch  1. Kelvin 2. Isiah I 3. Kenny	Donnelly Range, I Smith, II Gibson, Mitchel Kellogg, Edmonso leuermal Carter, Ransey Thomas, Arnold,	, MSU LL NU I, MINN OSU on, PUR n, MICH IND ASSIST A , OSU IND	1 1 1 1 1 1 1 1 1 1 1 1 1 1 1 1 1 1 1	7 82 8 44 8 43 8 82 8 46 8 71 8 46 8 49 8 52 8 56 AGE No 8 115 8 96 8 83	95 51 50 96 55 85 58 62 67 73 <b>Ave</b> 6.3 5.3	.863 .863 .860 .854 .836 .835 .793 .790 .776 .767
2. Steve Krafcisin, IOWA Butch Carter, IND 4. Rod Roberson, NU 5. Kevin McHale, MINN 6. Mike Campbell, NU 7. Mark Hall, MINN 8. Mark Smith, ILL 9. Herb Williams, OSU 10. Isiah Thomas, IND 11. Jay Vincent, MSU 12. Kevin Boyle, IOWA  REBOUND A  1. Herb Williams, OSU Joe Barry Carroll, PUR 3. Claude Gregory, WIS Kevin McHale, MINN	18 18 18 18 18 18 18 18 18 18	103 110 93 108 126 97 84 88 135 95 153 87 <b>AGE G</b> 18 18	153 194 164 191 231 157 3 168 263 186 3 301 7 178 Reb 169 159	.673 .567 .567 .565 .543 .539 .535 .524 .513 .511 .508 .489 <b>Ave</b> 9.4 9.4 <b>8.8</b> 8.8	Terry I 3. Perry I 4. Mark S 5. Brian ( 6. Darry) 7. Clark 8. Keith I 9. Paul H 10. Butch  1. Kelvin 2. Isiah I 3. Kenny 4. Brian	Donnelly Range, I Smith, II Gibson, Mitchel Kellogg, Edmonso leuermal Carter, Ransey Thomas, Arnold, Walker,	, MSU LL LL NU I, MINN OSU ODN, PUR IND ASSIST A , OSU IND IOWA PUR	1 1 1 1 1 1 1 1 1 1 1 1 1 1 1 1 1 1 1	7 82 8 44 8 43 8 82 8 46 8 71 8 46 8 49 8 52 8 56 AGE No 8 115 8 96 8 83 8 82	95 51 50 96 55 85 58 62 67 73 <b>Ave</b> 6.3 5.3 4.7	.863 .863 .860 .854 .836 .793 .790 .776 .767
2. Steve Krafcisin, IOWA Butch Carter, IND 4. Rod Roberson, NU 5. Kevin McHale, MINN 6. Mike Campbell, NU 7. Mark Hall, MINN 8. Mark Smith, ILL 9. Herb Williams, OSU 10. Isiah Thomas, IND 11. Jay Vincent, MSU 12. Kevin Boyle, IOWA  REBOUND A  1. Herb Williams, OSU Joe Barry Carroll, PUR 3. Claude Gregory, WIS Kevin McHale, MINN 5. Ron Charles, MSU	18 18 18 18 18 18 18 18 18 18	103 110 93 108 126 97 84 88 135 98 153 87 87 88 18 18 18 18	153 194 164 164 191 231 180 187 187 188 168 263 186 301 7178 <b>Reb</b> 169 159 159	.673 .567 .567 .565 .543 .539 .535 .524 .511 .508 .489 <b>Ave</b> 9.4 <b>9.4</b> <b>9.4</b> <b>9.4</b> <b>8.8</b> 8.8	Terry I 3. Perry I 4. Mark S 5. Brian ( 6. Darry) 7. Clark 8. Keith I 9. Paul H 10. Butch  1. Kelvin 2. Isiah 1 3. Kenny 4. Brian 5. Carter	Donnelly Range, I Smith, II Gibson, Mitchel Kellogg, Edmonso leuermal Carter, Ransey Thomas, Arnold, Walker,	, MSU LL LL NU I, MINN OSU ODN, PUR IND ASSIST A , OSU IND IOWA PUR OSU	1 1 1 1 1 1 1 1 1 1 1 1 1 1 1 1 1 1 1	7 82 8 44 8 43 8 82 8 46 8 71 8 49 8 52 8 56 AGE No 8 83 8 82 8 65	95 51 50 96 55 85 62 67 73 <b>Ave</b> 6.3 5.3 4.7 4.6 3.6	.863 .863 .860 .854 .835 .793 .796 .767 .767
2. Steve Krafcisin, IOWA Butch Carter, IND 4. Rod Roberson, NU 5. Kevin McHale, MINN 6. Mike Campbell, NU 7. Mark Hall, MINN 8. Mark Smith, ILL 9. Herb Williams, OSU 10. Isiah Thomas, IND 11. Jay Vincent, MSU 12. Kevin Boyle, IOWA  REBOUND A  1. Herb Williams, OSU Joe Barry Carroll, PUR 3. Claude Gregory, WIS Kevin McHale, MINN 5. Ron Charles, MSU 6. Eddie Johnson, ILL	18 18 18 18 18 18 18 18 18 18	103 110 93 108 126 97 84 88 135 95 153 87 <b>AGE G</b> 18 18 18 18	153 194 164 191 231 180 157 168 169 169 169 159 150 148	.673 .567 .567 .565 .543 .539 .535 .524 .511 .508 .489 <b>Ave</b> 9.4 9.4 9.4 9.4 8.8 8.8 8.3 8.2	Terry I 3. Perry I 4. Mark S 5. Brian ( 6. Darry) 7. Clark 8. Keith B 9. Paul H 10. Butch  1. Kelvin 2. Isiah 1 3. Kenny 4. Brian S 5. Carter 6. Kevin	Donnelly Range, I Smith, II Gibson, Mitchel Kellogg, Edmonso leuermal Carter, Ransey Thomas, Arnold, Walker, Scott, ( Boyle, I	, MSU LL LL NU I, MINN OSU OSU ODN, PUR N, MICH IND , OSU IND IOWA PUR OSU	1 1 1 1 1 1 1 1 1 1 1 1 1 1 1 1 1 1 1	7 82 44 43 43 43 84 84 84 84 84 84 84 84 84 84 84 84 84	95 51 50 96 55 85 62 67 73 <b>Ave</b> 6.3 5.3 4.7 4.6 3.6 3.5	.863 .863 .860 .854 .836 .793 .790 .767 .767
2. Steve Krafcisin, IOWA Butch Carter, IND 4. Rod Roberson, NU 5. Kevin McHale, MINN 6. Mike Campbell, NU 7. Mark Hall, MINN 8. Mark Smith, ILL 9. Herb Williams, OSU 10. Isiah Thomas, IND 11. Jay Vincent, MSU 12. Kevin Boyle, IOWA  REBOUND A  1. Herb Williams, OSU Joe Barry Carroll, PUR 3. Claude Gregory, WIS Kevin McHale, MINN 5. Ron Charles, MSU 6. Eddie Johnson, ILL 7. Clark Kellogg, OSU	18 18 18 18 18 18 18 18 18 18	103 110 93 108 126 97 84 88 135 95 153 87 <b>AGE G</b> 18 18 18 18 18 18	153 194 164 164 191 1231 180 157 168 169 169 169 159 150 148 142	.673 .567 .567 .565 .543 .539 .535 .524 .511 .508 .489 <b>Ave</b> 9.4 9.4 9.4 <b>8.8</b> 8.8 8.3 8.2 7.9	Terry I 3. Perry I 4. Mark S 5. Brian I 6. DarryI 7. Clark 8. Keith B 9. Paul H 10. Butch  1. Kelvin 2. Isiah I 3. Kenny 4. Brian S 5. Carter 6. Kevin Terry	Donnelly Range, I Smith, II Gibson, Mitchel Kellogg, Edmonso leuermal Carter, Ransey Thomas, Arnold, Walker, Scott, ( Boyle, I Donnelly	, MSU LL LL NU I, MINN OSU OSU ON, PUR IND ASSIST A IND IND IND IND IND IND IND IND IND IND	1 1 1 1 1 1 1 1 1 1 1 1 1 1 1 1 1 1 1	7 82 44 43 43 43 46 49 40 40 40 40 40 40 40 40 40 40 40 40 40	95 51 50 96 55 85 62 67 73 <b>Ave</b> 6.3 5.3 4.7 4.6 3.6 3.5 3.5	.863 .863 .860 .854 .835 .793 .790 .767 .767 .767
2. Steve Krafcisin, IOWA Butch Carter, IND 4. Rod Roberson, NU 5. Kevin McHale, MINN 6. Mike Campbell, NU 7. Mark Hall, MINN 8. Mark Smith, ILL 9. Herb Williams, OSU 10. Isiah Thomas, IND 11. Jay Vincent, MSU 12. Kevin Boyle, IOWA  REBOUND A  1. Herb Williams, OSU Joe Barry Carroll, PUR 3. Claude Gregory, WIS Kevin McHale, MINN 5. Ron Charles, MSU 6. Eddie Johnson, ILL 7. Clark Kellogg, OSU 8. Jay Vincent, MSU	18 18 18 18 18 18 18 18 18 18	103 110 93 108 126 97 82 88 135 95 153 87 18 18 18 18 18 18 18	153 194 164 164 191 1231 180 157 168 169 169 169 169 159 150 148 142 141	.673 .567 .567 .565 .543 .535 .524 .513 .511 .508 .489 Ave 9.4 9.4 8.8 8.3 8.2 7.9 7.8	Terry I 3. Perry I 4. Mark S 5. Brian I 6. DarryI 7. Clark 8. Keith I 9. Paul H 10. Butch  1. Kelvin 2. Isiah I 3. Kenny 4. Brian I 5. Carter 6. Kevin Terry 8. Kevin	Donnelly Range, I Smith, II Gibson, Mitchel Kellogg, Edmonso leuermal Carter, Ransey Thomas, Arnold, Walker, Scott, I Boyle, II Donnelly Smith,	, MSU LL LL NU I, MINN OSU on, PUR n, MICH IND ASSIST A , OSU IND IOWA PUR OWA /, MSU	3 1 1 1 1 1 1 1 1 1 1 1 1 1 1 1 1 1 1 1	7 82 44 43 43 46 49 40 40 40 40 40 40 40 40 40 40 40 40 40	95 51 50 96 55 85 62 67 73 <b>Ave</b> 6.3 5.3 4.7 4.6 3.6 3.5 3.5	.863 .863 .860 .854 .835 .793 .776 .767 HI 13 13 13 7 10 7 6
2. Steve Krafcisin, IOWA Butch Carter, IND 4. Rod Roberson, NU 5. Kevin McHale, MINN 6. Mike Campbell, NU 7. Mark Hall, MINN 8. Mark Smith, ILL 9. Herb Williams, OSU 10. Isiah Thomas, IND 11. Jay Vincent, MSU 12. Kevin Boyle, IOWA  REBOUND A  1. Herb Williams, OSU Joe Barry Carroll, PUR 3. Claude Gregory, WIS Kevin McHale, MINN 5. Ron Charles, MSU 6. Eddie Johnson, ILL 7. Clark Kellogg, OSU 8. Jay Vincent, MSU Ray Tolbert, IND	18 18 18 18 18 18 18 18 18 18	103 110 93 108 128 97 82 88 135 95 153 87 18 18 18 18 18 18 18 18 18 18	153 194 164 164 191 180 157 180 157 168 168 169 169 169 159 159 150 148 142 141	.673 .567 .567 .565 .543 .535 .524 .513 .511 .508 .489 Ave 9.4 9.4 8.8 8.3 8.2 7.9 7.8	Terry I 3. Perry I 4. Mark S 5. Brian I 6. DarryI 7. Clark I 8. Keith I 9. Paul H 10. Butch  1. Kelvin 2. Isiah I 3. Kenny 4. Brian I 5. Carter 6. Kevin Terry 8. Kevin Mike I	Donnelly Range, I Smith, II Gibson, Mitchel Kellogg, Edmonso leuermal Carter, Arnold, Walker, Scott, ( Boyle, II Donnelly Smith, Brkovich	, MSU LL LL NU I, MINN OSU on, PUR n, MICH IND ASSIST A , OSU IND IOWA PUR OSU OWA J, MSU MSU n, MSU	AVER (1) 11 11 11 11 11 11 11 11 11 11 11 11 1	7 82 44 43 84 84 84 84 84 84 84 84 84 84 84 84 84	95 51 50 96 55 85 62 67 73 <b>Ave</b> 6.3 5.3 4.7 4.6 3.6 3.5 3.4 3.4	.863 .863 .860 .854 .835 .793 .776 .767 .767 .767
2. Steve Krafcisin, IOWA Butch Carter, IND 4. Rod Roberson, NU 5. Kevin McHale, MINN 6. Mike Campbell, NU 7. Mark Hall, MINN 8. Mark Smith, ILL 9. Herb Williams, OSU 10. Isiah Thomas, IND 11. Jay Vincent, MSU 12. Kevin Boyle, IOWA  REBOUND A  1. Herb Williams, OSU Joe Barry Carroll, PUR 3. Claude Gregory, WIS Kevin McHale, MINN 5. Ron Charles, MSU 6. Eddie Johnson, ILL 7. Clark Kellogg, OSU 8. Jay Vincent, MSU Ray Tolbert, IND 10. Steve Krafcisin, IOWA	18 18 18 18 18 18 18 18 18 18	103 110 93 108 126 97 84 88 135 95 153 87 18 18 18 18 18 18 18 18 18	153 194 164 191 180 187 180 187 180 187 188 186 186 186 186 186 186 186 186 186	.673 .567 .567 .567 .563 .539 .535 .524 .513 .511 .508 .489 <b>Ave</b> 9.4 9.4 <b>8.8</b> 8.8 8.2 7.9 7.8 7.4	Terry I 3. Perry I 4. Mark S 5. Brian I 6. DarryI 7. Clark 8. Keith I 9. Paul H 10. Butch  1. Kelvin 2. Isiah I 3. Kenny 4. Brian I 5. Carter 6. Kevin Terry 8. Kevin	Donnelly Range, I Smith, II Gibson, Mitchel Kellogg, Edmonso leuermal Carter, Arnold, Walker, Scott, ( Boyle, II Donnelly Smith, Brkovich	, MSU LL LL NU I, MINN OSU on, PUR n, MICH IND ASSIST A , OSU IND IOWA PUR OSU OWA J, MSU MSU n, MSU	AVER (1) 11 11 11 11 11 11 11 11 11 11 11 11 1	7 82 44 43 43 46 49 40 40 40 40 40 40 40 40 40 40 40 40 40	95 51 50 96 55 85 62 67 73 <b>Ave</b> 6.3 5.3 4.7 4.6 3.6 3.5 3.4 3.4	.863 .863 .860 .854 .835 .793 .776 .767 HI 13 13 13 7 10 7 6
2. Steve Krafcisin, IOWA Butch Carter, IND 4. Rod Roberson, NU 5. Kevin McHale, MINN 6. Mike Campbell, NU 7. Mark Hall, MINN 8. Mark Smith, ILL 9. Herb Williams, OSU 10. Isiah Thomas, IND 11. Jay Vincent, MSU 12. Kevin Boyle, IOWA  REBOUND A  1. Herb Williams, OSU Joe Barry Carroll, PUR 3. Claude Gregory, WIS Kevin McHale, MINN 5. Ron Charles, MSU 6. Eddie Johnson, ILL 7. Clark Kellogg, OSU 8. Jay Vincent, MSU Ray Tolbert, IND	18 18 18 18 18 18 18 18 18 18	103 110 93 108 128 97 82 88 135 95 153 87 18 18 18 18 18 18 18 18 18 18	153 194 164 191 180 187 180 187 180 186 186 186 186 186 186 186 186 186 189 169 159 150 148 142 141 141 141 141	.673 .567 .567 .565 .543 .535 .524 .513 .511 .508 .489 Ave 9.4 9.4 8.8 8.3 8.2 7.9 7.8	Terry I 3. Perry I 4. Mark S 5. Brian I 6. DarryI 7. Clark I 8. Keith I 9. Paul H 10. Butch  1. Kelvin 2. Isiah I 3. Kenny 4. Brian I 5. Carter 6. Kevin Terry 8. Kevin Mike I	Donnelly Range, I Smith, II Gibson, Mitchel Kellogg, Edmonso leuermal Carter, Arnold, Walker, Scott, ( Boyle, II Donnelly Smith, Brkovich	, MSU LL LL NU I, MINN OSU on, PUR n, MICH IND ASSIST A , OSU IND IOWA PUR OSU OWA J, MSU MSU n, MSU	AVER (1) 11 11 11 11 11 11 11 11 11 11 11 11 1	7 82 44 43 84 84 84 84 84 84 84 84 84 84 84 84 84	95 51 50 96 55 85 62 67 73 <b>Ave</b> 6.3 5.3 4.7 4.6 3.6 3.5 3.4 3.4	.863 .863 .860 .854 .835 .793 .776 .767 .767 .767

### BADGER FLASHBACK

The 1979-80 Badger basketball season was filled with many memorable moments. Among them:

Badgers finish with 15-14 record for their first winning season in 6 years.

Wisconsin beats Marquette 57-56 in Milwaukee. It's the first win in Beertown for the Badgers since 1967 and the second straight win over MU.



**Arnond Gaines quarterbacks Wisconsin** 

Arnond Gaines ends his career as the all-time assist leader in Badger history.

The Badgers fly to Hawaii, where they capture the consolation crown of the Rainbow Classic after losing a heart-breaker in the opener.

Wisconsin shoots a school record .744 against Army in the consolation championship game of the Rainbow Classic.

Claude Gregory scores a career high 31 points against Nebraska in the Rainbow Classic. Claude is all-tourney and is the leading scorer for the tournament.



Claude Gregory dunks Purdue

Wisconsin wins the first two Big Ten games to give them a six game conference winning streak.

Mike Kreklow scored his career high of 5 points against Eastern Michigan and

again versus Morgan State.

The Badgers stun Ohio State in Columbus and stop the Buckeyes in Madison on regional TV. The two Badger wins cost Ohio State a possible Big Ten title.

John Bailey scores a career high 13 points against Morgan State.

Joe Chrnelich ends his four years at Wisconsin as the second leading rebounder and seventh leading scorer.

Mike Kreklow receives a standing ovation when he makes his first Badger field goal.

Larry Petty makes all nine of his shots against Army in the Rainbow Classic.

Gary Zinkgraf, injured ankles and all, scores a career high 6 points against Morgan State.

Wes Matthews ends his short career as the second leading scorer in Badger history.

Mark Newburg gets the third start of his career in home finale against Minnesota.




Mark Newburg goes inside

Dan Hastings also scores a career high of 17 against Nebraska.

Joe Chrnelich becomes Wisconsin's only player to shoot over .500 for a career.

Wes Matthews shoots .888 from the free throw line and finishes sixth in the nation.



Wes Matthews shows his stuff

Greg Dandridge comes off the bench to score 10 points and spark the team at Northwestern.

Joe Chrnelich becomes a fourth round NBA draft choice of the New York Knicks.

The Badger seniors guided Wisconsin to a 33-18 halftime lead over Minnesota in the last home game of the year.

Bob Jenkins gets his first collegiate start in his final home appearance.

Joe Chrnelich ends his Badger career by winning the MVP trophy.

Wes Matthews applies for the NBA hardship list and becomes a first round draft choice.



Joe Chrnelich drives

11,895 fans see Joe Chrnelich, Arnold Gaines, Bob Jenkins, Mark Newburg and Wes Matthews end their Badger home careers.



Joe and Jenks after Minnesota HOW SWEET IT IS!

# **MEET THE WISCONSIN OPPONENTS**

**ALABAMA** 

Monday, December 1, 1980 at University, AL—7:30 p.m. CST

Location: University, AL 35486

Enrollment: 17,500

Arena: Memorial Coliseum (15,043)

Conference: Southeastern Nickname: Crimson Tide Colors: Crimson and White Athletic Director: Paul W. Bryant

Sports Information Director: Gary Stogner (Office: AC 205

348-6084; Home: AC 205 752-6719)

Head Coach: Winfrey Sanderson (North Alabama 1959)

Career Record: first year Alabama Record: first year

Assistant Coaches: John Bostick, Leroy McClendon
1979-80 Record: 18-12 Overall: 12-6 Southeastern Con-

ference (3rd place)

Series Record: Alabama leads 1-0 after defeating Wiscon-

sin 66-62 in Madison last year.



Winfrey Sanderson

#### **PLAYERS**

Returning Lettermen (10); Lettermen Lost (2);

Returning Starters (4)

Name	Pos	Hgt	Wgt	Yr	Pts	Reb
Eddie Adams	G	6-0	185	Jr	7.1	1.8
Desi Barmore	F	6-7	217	So		
Mike Davis	G	6-4	195	So	5.4	2.7
Ken Johnson	F	6-7	205	Sr	14.7	5.5
Eugene Jones	F	6-5	220	So	1.4	0.5
Phillip Lockett	C	6-9	220	Jr	6.6	7.4
Maurice Myers	C	6-7	215	Jr	0.9	1.5
Eddie Phillips	F	6-7	225	Jr	16.7	11.4
Sammy Randolph	G	6-3	180	Fr		
Eric Richardson	G	6-3	185	Fr		
Reggie Strickland	G	6-2	165	Jr	0.7	0.2
Vance Wheeler	G	6-2	180	So	0.7	0.2
Terry Williams	F	6-8	205	Fr		
Cliff Windham	F	6-5	200	So	2.2	2.1



**Eddie Phillips** 

#### Crimson Tide Outlook

The Tide returns four starters from last year's NIT squad, including junior all-American Eddie Phillips, who averaged 16.7 points and 11.4 rebounds last year. Winfrey "Wimp" Sanderson takes over the reigns after serving as an assistant coach for two decades. Sanderson inherits a young squad, which includes just one senior and five juniors. Sanderson will look to transfer Desi Barmore for help off the bench.

#### KENTUCKY STATE December 5-6, 1980 at Wisconsin Invitational

Location: Frankfort, KY 40601

Enrollment: 2,300

Arena: Capital Plaza Sports and Convention Center (7,200)

Conference: Independent Nickname: Thorobreds Colors: Green and Gold Athletic Director: Ron Mitchell

Sports Information Director: Hank Bond (Office: AC 502 564-

6011; Home: AC 502 227-2044)

Head Coach: Silas McKinnie (Iowa 1968)

Career Record: first year Kentucky State Record: first year Assistant Coach: Ken Randle 1979-80 Record: 18-11 Overall

Series Record: The Badgers and Hurons have never met

previously.



Silas McKinnie

#### **PLAYERS**

Returning Lettermen (6); Lettermen Lost (4);

Name	Pos	Hgt	Wgt	Yr	Pts	Reb
Tony Barnett	G-F	6-7	180	Fr	726	Bar
Mike Busby	F	6-6	180	Sr	5.5	3.1
Rayford Campbell	G	6-3	200	Jr		
<b>Bobby Crutcher</b>	F	6-5	180	Jr		
Eddie Frye	G	6-2	185	Fr		
Clifford Howard	F	6-5	208	Fr		
Mike Jones	F	6-5	180	Jr		
Tyrone Jordan	G	6-4	165	Jr	14.2	7.0
Carlos Lewis	C	6-8	200	Sr	4.1	4.0
Ron Lowe	G	6-3	180	Sr		
Patrick Mitchell	G	6-2	180	Jr	0.0	0.0
Shaheed Molette	C	7-0	210	Fr		
Ike Roberson	G	6-1	185	So	1.6	1.1
Alfred Smith	F-C	6-6	175	Jr	12.4	8.3
Barry Tilford	F	6-4	205	Jr		
Anthony Turner	G	6-3	170	Fr		



Alfred Smith

#### **Thorobred Outlook**

Kentucky State posted an 18–11 record last year and won NAIA District 32 runnerup honors. This year under new head coach Silas McKinnie, the Thorobreds will be looking for their eleventh trip to the NAIA finals with a lot of new faces. Ten men on the roster did not play last year and one other appeared in just one game. Leading Kentucky State are Tyrone Jordon and Alfred Smith. Freshman center Shaheed Molette is 7-0 and may be a big factor in the Thorobred success story.

# EASTERN MICHIGAN December 5-6, 1980 at Wisconsin Invitational

Location: Ypsilanti, MI 48197

Enrollment: 19,300

Arena: Bowen Field House (5,000)

Conference: Mid-American Nickname: Hurons Colors: Green and White Athletic Director: Alex Agase

Sports Information Director: Jim Streeter (Office: AC 313

487-4400; Home: AC 313 485-3221)

Head Coach: Jim Boyce (Detroit 1967)

Career Record: 13-14 (1 year)

Eastern Michigan Record: 13-14 (1 year)

Assistant Coaches: Roger Blalock, Chris Wolfe

1979-80 Record: 13-14 Overall; 7-9 Mid-American Con-

ference (4th place tie)

Series Record: The Badgers scored a 69-57 victory in

Madison last year to take a 1-0 series lead.



Jim Boyce

#### **PLAYERS**

Returning Lettermen (8); Lettermen Lost (6);

Returning Starters (4)

Name	Pos	Hgt	Wgt	Yr	Pts	Reb
Johnnie Bailey	F	6-6	180	Fr		
Jeff Blanzey	G	6-4	170	So		
Tim Bracey	G	6-3	192	Sr	3.9	2.2
Reggie Brown	G	6-5	175	Fr		
Jack Brusewitz	F-C	6-8	210	Jr	8.3	4.7
Hosea Coxton	F	6-6	197	Jr		
George Duncan	G	6-3	174	So		
Eddie Frieson	G	5-10	149	So	1.8	0.3
Dave Lazear	F	6-8	208	Fr		
Marlow McClain	G	6-1	182	So	7.5	2.5
Paul Migiel	G	6-5	172	Jr	1.9	0.7
Pat Miller	F	6-7	208	Sr	1.6	1.2
Dwayne Rogers	G	6-5	190	Fr		
Anthony White	G	6-5	194	So	3.1	2.4
Eddie Womack	F	6-7	195	Fr		
Jeff Zatkoff	F-C	6-8	166	Jr	14.0	6.7



Jeff Zatkoff

#### The Huron Outlook

Eastern Michigan lost its top scorer from a 13–14 campaign, but returns the other four starters to face a tough 1980–81 slate. Top returnee is 6–8 junior forward Jeff Zatkoff, who averaged 14 points per game last year. Head coach Jim Boyce has eight new faces and just two seniors on this young Huron team. Among the best of the newcomers is 6–6 forward Johnnie Bailey, who averaged 23.1 points and 14.2 rebounds to lead his team to the state championship last year.

#### UW-GREEN BAY December 5-6, 1980 at Wisconsin Invitational

Location: Green Bay, WI 54302

Enrollment: 3,800

Arena: Brown County Veterans Memorial Arena (5,500)

Conference: Independent Nickname: Phoenix

Colors: Cardinal, White and Green Athletic Director: Bruce Grimes

Sports Information Director: Tim Quigley (Office: AC 414

465-2145; Home: AC 414 336-1710)

Head Coach: Dave Buss (UW-Eau Claire 1960)

Career Record: 234-80 (11 years)

UW-Green Bay Record: 234-80 (11 years)
Assistant Coaches: Dick Lien, Wayne Gibson

1979-80 Record: 15-12 Overall

Series Record: This will be the first meeting between the

two schools.



Dave Buss

#### **PLAYERS**

Returning Lettermen (7); Lettermen Lost (2);

**Returning Starters (4)** 

Name	Pos	Hgt	Wgt	Yr	Pts	Reb
Paul Anderson	G	6-3	190	Jr	5.8	3.0
Nathan Barnes	C	6-8	205	Fr		1
Tom Diener	G	5-10	160	Sr	5.4	0.6
Kirk Etten	G	6-4	190	Jr	4.3	1.9
Bob Hann	C	6-9	210	Jr	7.8	5.1
Jim Horn	F-C	6-9	200	Fr		
Joe Mauel	F	6-6	200	Jr	15.7	4.7
Victor Moore	G	6-0	170	Fr		
Joe Olsen	C	6-8	205	So	3.3	3.0
Rob Olson	F	6-7	200	Fr		
Dan Theys	C	6-11	180	Fr		
Ron Voelker	C	6-8	200	Fr		
Casey Zakowski	G	6-5	190	Jr	8.9	2.6



Joe Mauel

#### Phoenix Outlook

Head coach Dave Buss was named Division II "Coach of the Year" following Green Bay's tenth winning season in the school's eleven year history. The Phoenix will be led by a nucleus of five juniors and one senior, headed by 6-6 forward Joe Mauel. Among the six recruits are five over 6-7, which should help the Phoenix in the rebounding department. The Phoenix led the nation for the fifth straight year in defensive average with a 58.4 points per game average. This is the final year of Division II status for Green Bay, which moves up to Division I for the 1981-82 season.

#### BALL STATE Tuesday, December 9, 1980 at Madison—7:35 p.m. CST

Location: Muncie, IN 47306

Enrollment: 17,557

Arena: University Gym (7,000)
Conference: Mid-American
Nickname: Cardinals
Colors: Cardinal and White
Athletic Director: Ray Louthen

Sports Information Director: Earl Yestingsmeier (Office: AC

317 285-4925; Home: AC 317 282-3417)

Head Coach: Steve Yoder (Illinois Wesleyan 1962) Career Record: 40–41 (3 years)

Ball State Record: 40-41 (3 years)

Assistant Coaches: Al Brown, Brad McNulty

1979-80 Record: 14-15 Overall; 7-9 Mid-American

Conference (4th place tie)

Series Record: The Badgers and Cardinals last met in 1969 with Wisconsin taking an 88-74 verdict for a 2-0 lead in series play.



Steve Yoder

#### **PLAYERS**

Returning Lettermen (9); Lettermen Lost (2);

**Returning Starters (4)** 

Name	Pos	Hgt	Wgt	Yr	Pts	Reb
Bob Albertson	G-F	6-6	195	Jr	nar	nr.a
Greg Bays	F-C	6-8	240	So	0.8	0.9
George Bradley	F-C	6-8	180	Sr	10.6	7.0
Jerry Brittain	G	6-2	185	Jr		
C. C. Fullove	F	6-6	205	Jr		
Jeff Furlin	G	6-4	170	Fr		
Al Gooden	F	6-5	215	Sr	12.5	5.6
Mark Jahns	C	6-10	215	So	1.5	1.4
Ray McCallum	G	5-9	140	So	16.5	1.4
Clement Murrell	F-C	6-6	225	Sr	5.8	5.1
Jeff Parker	C	7-0	235	Jr	1.5	1.0
Mark Thurston	G	6-2	180	Jr	1.3	1.1
Jeff Williams	G	6-2	190	Sr	5.8	1.4
John Williams	G	6-4	205	Jr	11.5	6.2



Ray McCallum

#### **Cardinal Outlook**

Coach Steve Yoder has four starters returning that averaged in double figures last year, led by MAC "Freshman of the Year" Ray McCallum and Al Gooden. McCallum set a freshman school scoring record and was the team MVP as he averaged 16.5 points per game. George Bradley and John Williams also averaged in double figures last season. Among the newcomers are three junior college transfers, including third team all-American C. C. Fullove.

# TEXAS A&M December 12-13, 1980 at First Union Invitational

Location: College Station, TX 77843

Enrollment: 32,000

Arena: G. Rollie White Coliseum (7,500)

Conference: Southwest Nickname: Aggies Colors: Maroon and White Athletic Director: Marvin Tate

Sports Information Director: Spec Gammon (Office: AC 713

845-5725: Home: AC 713 696-5925)

Head Coach: Shelby Metcalf (East Texas State 1955)

Career Record: 273–179 (18 years)
Texas A&M Record: 273–179 (18 years)
Assistant Coaches: Bob Gobin, Barry Davis

1979-80 Record: 26-8 Overall; 14-2 Southwest Conference

(1st place)

Series Record: The Badgers and Aggies have never met

previously.



**Shelby Metcalf** 

#### **PLAYERS**

Returning Lettermen (10); Lettermen Lost (4); Returning Starters (3)

Name	Pos	Hgt	Wgt	Yr	Pts	Reb
Mike Brown	G	5-11	165	Jr		
R. C. Buford	F	6-5	200	So	0.6	1.1
Ethan Glass	C	6-8	196	Fr		
Roy Jones	F	6-7	190	So		
Tyrone Ladson	G	6-1	170	Sr	2.6	1.2
Maurice McDaniel	F	6-8	215	So		
Jay McHugh	G	6-3	165	So	2.1	0.6
Kenny Morison	F	6-2	212	Sr		
Claude Riley	F	6-9	209	So	5.2	3.4
Reggie Roberts	G	6-2	188	Fr		
Vernon Smith	F	6-8	220	Sr	14.8	7.5
Bruce Sooter	G	6-3	180	Jr	1.3	0.5
Milton Woodley	G	6-1	171	Jr		
Rudy Woods	C	6-11	220	Jr	11.0	7.6
Rob Wright	G	6-0	170	Sr	2.4	2.8
Rynn Wright	F	6-6	210	Sr	14.1	7.1



Rynn Wright

**Aggies Outlook** 

The Aggies had their best-ever season last year with a 26-8 record and two NCAA tourney wins. Three starters from that squad return to form a solid nucleus that should once again battle for the Southwest Conference crown. Leading the Aggies are senior forwards Vernon Smith and Rynn Wright, who averaged 14.8 and 14.1 points respectively. However coach Shelby Metcalf must find two guards to replace one of the best tandems in the conference from last year. Tyrone Ladson is the leading candidate for one spot, while the other is wide open. The Aggies are deep in the front line and may only use one guard this season.

# UNC CHARLOTTE December 12-13, 1980 at First Union Invitational

Location: Charlotte, NC 28223

Enrollment: 9,000

Arena: Charlotte Coliseum (11,666)

Conference: Sun Belt Nickname: 49ers

Colors: Green and White Athletic Director: Clyde Walker

Sports Information Director: Marty Rasnake (Office: AC 704

597-2354; Home: AC 704 535-4906)

Head Coach: Mike Pratt (Kentucky 1970)

Career Record: 31-23 (2 years)

UNC Charlotte Record: 31-23 (2 years)

Assistant Coaches: Bob Nastase, Melvin Watkins

1979-80 Record: 15-12 Overall; 9-5 Sun Belt Conference

(4th place)

Series Record: This will be the first meeting between the

two schools.




Mike Pratt

#### **PLAYERS**

Returning Lettermen (7); Lettermen Lost (3);

Returning Starters (4)

Name	Pos	Hgt	Wgt	Yr	Pts	Reb	
George Devone	С	6-9	220	Sr	7.4	5.6	
Harrison Finklea	F-C	6-8	185	Fr			
Matt Houpt -	G-F	6-5	190	Jr	4.3	1.3	
Melvin Johnson	F	6-8	205	Fr			
Donnie Koonce	G	6-3	180	Sr	6.4	3.7	
Reuben McDaniel	F	6-7	205	Fr			
Scott Parker	F	6-5	190	Jr	0.5	0.8	
Bobby Potts	F	6-6	205	Sr	13.9	6.2	
Carter Seawell	G	6-1	175	Jr	0.8	0.6	
Tyrone Stephens Roland	F	6-5	175	So			
VanDenBergh	C	6-9	215	Sr	3.3	2.5	
Phil Ward	G	6-3	175	Jr	10.6	3.2	
Irvin Williamson	G	6-2	175	Fr	255		



**Bobby Potts** 

#### 49er Outlook

Despite the loss of first round NBA draft choice Chad Kinch, the 49ers return a strong nucleus for the 1980–81 season and hope to post their eleventh straight winning season. Leading the list of returnees is 6–6 senior forward Bobby Potts with a 13.9 point per game average. The 49ers have a strong bench and will rely on the entire roster for a possible Sun Belt championship and NCAA bid.

# DAVIDSON December 12-13, 1980 at First Union Invitational

Location: Davidson, NC 28036

Enrollment: 1,300

Arena: Charlotte Coliseum (11,666)

Conference: Southern Nickname: Wildcats Colors: Red and Black

Athletic Director: Eugene Bingham

Sports Information Director: Emil Parker (Office: AC 704

892-2000; Home: AC 704 892-0607)

Head Coach: Eddie Biedenbach (North Carolina State 1968)

Career Record: 18-37 (2 years)

Davidson Record: 18-37 (2 years)

Assistant Coaches: Marv Kessler, Jeff Bzdelik

1979-80 Record: 8-18 Overall; 4-11 Southern Conference

(9th place)

Series Record: The two schools have never met previously.




Eddie Biedenbach

#### **PLAYERS**

Returning Lettermen (8); Lettermen Lost (3);

Returning Starters (4)

Name	Pos	Hgt	Wgt	Yr	Pts	Reb
John Carroll	G	6-3	180	So	6.6	2.0
John Corso	F	6-5	210	Fr		
Rich DiBenedetto	F	6-7	217	Jr	20.0	7.6
Tom Franz	G	6-5	175	Fr		
John Gullickson	G	6-3	180	Fr		
Jamie Hall	C	6-9	200	Jr	9.8	6.8
Todd Haynes	F	6-7	207	Sr	14.4	4.7
Tommy McConnell	G	5-10	165	Fr		
Casey Ramm	G	6-2	180	So	3.8	1.2
Brian Rowen	F	6-6	190	Jr	3.8	2.7
Cliff Tribus	F	6-9	210	So	7.0	1.9
Kenny Wilson	S	6-5	180	Fr		
Rich Wilson	G-F	6-5	195	So	2.6	1.1



Rich DiBenedetto

#### Wildcat Outlook

Coach Eddie Biedenbach enters his third season at Davidson and has four starters returning from an 8–18 squad that finished ninth in the Southern conference. Junior forward Rich DiBenedetto provides the offensive punch, as he averaged 20 points a game last year. Scoring help should come from Todd Haynes and Jamie Hall. The Wildcats lost only three players from last season and should have some depth with the addition of five freshmen recruits.

TEXAS SOUTHERN Monday, December 22, 1980 at Madison—7:35 p.m. CST

Location: Houston, TX 77004

Enrollment: 9,000

Arena: Adams Gym (3,600)

Conference: Southwestern Athletic

Nickname: Tigers

Colors: Maroon and Gray

Athletic Director: Dr. Roderick Paige

Sports Information Director: Billy Morris (Office: AC 713

527-7270; Home: AC 713 668-4330)

Head Coach: Robert Moreland (Tougaloo 1961)

Career Record: 98-56 (5 years)

Texas Southern Record: 98-56 (5 years)

Assistant Coach: Robert Gatlin

1979-80 Record: 9-17 Overall; 4-8 Southwestern Athletic

Conference (5th place)

Series Record: This will be the first meeting between the

two schools.



Robert Moreland

#### **PLAYERS**

Returning Lettermen (10); Lettermen Lost (5);

Returning Starters (4)

Name	Pos	Hgt	Wgt	Yr	Pts	Reb
Michael Anderson	F	6-8	220	Jr	4.4	6.3
Michael Bridgett	G	6-0	175	So	2.1	1.0
Ronnie Cavenall	C	7-0	225	Sr	4.9	3.9
Ray Crawford	G	6-3	180	So	6.2	1.1
Lee Ellis	F	6-5	200	Sr	6.0	5.5
Kenneth Hillard	G	5-10	155	So	3.8	0.3
Anthony Johnson	G	5-11	165	Fr		
Napolean Johnson	C	6-9	225	So	8.9	4.5
Harry Kelly	F	6-7	200	So	29.0	7.8
Stanley Ratliff	G	6-1	190	Sr	2.1	0.8
Arthur Roby	G	6-4	180	Fr		
Shelton Thomas	F	6-4	190	Jr		
Darryl Thurman	G	5-6	140	Jr	4.6	1.4



Harry Kelly

**Tiger Outlook** 

The Tigers compiled a 9-17 record last year despite having the nation's third leading scorer, freshman Harry Kelly, who averaged 29.0 points per game. However the next leading scorer was freshman forward Napolean Johnson at 8.9 points. Texas Southern was weak in the rebounding department a year ago, but junior college transfer Shelton Thomas, along with an improved 7-0 Ronnie Cavenall and Johnson, should make things easier for coach Robert Moreland. Others expected to play key rolls in 1980-81 are 6-8 forward Michael Anderson and 6-3 guard Ray Crawford.

CENTRAL MICHIGAN Wednesday, December 31, 1980 at Madison—7:35 p.m. CST

Location: Mount Pleasant, MI 48859

Enrollment: 16,500

Arena: Rose Center (6,000)
Conference: Mid-American
Nickname: Chippewas
Colors: Maroon and Gold

Athletic Director: Ted Kjolhede

Sports Information Director: Jere Craig (Office: AC 517 774-

3277; Home: AC 517 772-5370)

Head Coach: Dick Parfitt (Central Michigan 1953)

Career Record: 138-100 (9 years)

Central Michigan Record: 138-100 (9 years)
Assistant Coaches: Dave Ginsberg, Ralph Pim

1979-80 Record: 12-13 Overall; 6-10 Mid-American

Conference (9th place)

Series Record: This will be the first meeting between the

two schools.



Dick Parfitt

#### **PLAYERS**

Returning Lettermen (10); Lettermen Lost (1);

**Returning Starters (4)** 

Name	Pos	Hgt	Wgt	Yr	Pts	Reb	
Ted Anderson	F	6-7	215	Sr	8.4	5.2	
Glenn Cross	C	6-9	200	Fr			
Manny Davis	F-C	6-8	205	Fr			
Dave Doorn	G	6-4	190	Fr			
James Koger	G-F	6-4	185	So	8.8	2.8	
Dan Mason	F	6-6	205	Sr			
Melvin Mc Laughlin	G	6-0	160	So	12.4	2.0	
Rob McQuaide	G	6-3	185	So			
Sonny Newman	G	6-2	175	Sr	5.9		
Steve Rambadt	F	6-8	225	Sr	7.7	5.0	
Mike Robinson	C	6-9	250	Sr	14.4	9.6	
Larry Sweeney	F	6-8	225	Sr			
Kim Thompson	F	6-7	205	Fr			
Gary Tropf	F	6-5	200	So			
Don Wandzel	F	6-7	210	Fr			



Mike Robinson

Chippewa Outlook

Coach Dick Parfitt has ten returning lettermen from last year and the Chippewas should be one of the tallest, deepest teams in the conference. Central Michigan placed ninth last year in the MAC, but led by center Mike Robinson and seven others that stand 6-7 or taller, they could dominate play inside. On the outside is sharpshooter Melvin Mc Laughlin, who was second on the team to Robinson in scoring as a freshman. Joining him in the backcourt are two prominent returning lettermen, Sonny Newman and James Koger. Koger averaged 8.8 points per game, while Newman led the team in assists and steals. The bench strength of the Chippewas will be the key this season.

MINNESOTA

Thursday, January 8, 1981 at Minneapolis, MN—8:05 p.m. CST Saturday, March 7, 1981 at Madison—1:35 p.m. CST

Location: Minneapolis, MN 55455

Enrollment: 47,000

Arena: Williams Arena (17,500)

Conference: Big Ten Nickname: Golden Gophers Colors: Maroon and Gold Athletic Director: Paul Giel

Sports Information Director: Bob Peterson (Office: AC 612

373-5236: Home: AC 612 757-1538)

Head Coach: Jim Dutcher (Michigan 1955)

Career Record: 210-100 (11 years) Minnesota Record: 68-39 (5 years)

Assistant Coaches: Jimmy Williams, Jesse Evans 1979-80 Record: 21-11 Overall; 10-8 Big Ten Conference

(4th place tie)


Series Record: Minnesota won an 82-76 overtime game in Minneapolis, while the Badgers triumphed in Madison 70-55 last year, giving the Gophers a 72-60 lead in the all-time series.



Returning Lettermen (10); Lettermen Lost (1);

Returning Starters (4)

Name	Pos	Hgt	Wgt	Yr	Pts	Reb	
Randy Breuer	С	7-2	211	So	7.7	3.2	
Ben Coleman	F	6-9	236	So	1.8	1.2	
Carl Dale	G	6-0	176	Sr	1.3	0.4	
Mark Hall	G	6-2	183	Jr	11.6	2.2	
Brian Hansen	G	6-3	181	Fr			
Gary Holmes	F-C	6-10	223	Jr	6.6	5.3	
Zebedee Howell	F	6-7	206	So	3.5	3.2	
Bruce Kaupa	G	6-1	171	So	1.5	0.0	
Darryl Mitchell	G	6-4	187	Jr	10.5	2.9	
Jim Peterson	F	6-10	203	Fr			
Andy Thompson	F	6-6	207	Jr	2.4	1.5	
Trent Tucker	G-F	6-5	189	Jr	10.6	3.2	
John Wiley	F	6-7	203	Jr			



Jim Dutcher



Darryl Mitchell

Gopher Outlook

The NIT finalists lost Kevin McHale from their lineup, but return the rest of the squad, including four juniors who are back to start for the third straight year. Coach Jim Dutcher has an explosive team that has experience and has played together for two years. Leading the way are juniors Mark Hall, Darryl Mitchell and Trent Tucker, all of whom averaged in double figures. Figuring to take McHale's starting spot is 7–2 Randy Breuer. If he can't do the job, 6–10 freshman Jim Peterson could be ready to step into the starting role.

NORTHWESTERN Saturday, January 10, 1981 at Evanston, IL—7:35 p.m. CST Thursday, March 5, 1981 at Madison—7:35 p.m. CST

Location: Evanston, IL 60201

Enrollment: 6.964

Arena: McGaw Hall (7,070)
Conference: Big Ten
Nickname: Wildcats
Colors: Purple and White
Athletic Director: John Pont

Sports Information Director: Jim Vruggink (Office: AC 312

492-7503: Home: AC 312 475-8147)



Career Record: 16-38 (2 years)

Northwestern Record: 16-38 (2 years)

Assistant Coach: Walt Perrin

1979-80 Record: 10-17 Overall; 5-13 Big Ten Conference

(10th place)

Series Record: Wisconsin won in Madison 75–66, while Northwestern closed the season with a 53–50 win in Evanston last March, pushing the Badgers' all-time lead to 65–46 in the series.



Returning Lettermen (8); Lettermen Lost (4);

Returning Starters (2)

Name	Pos	Hgt	Wgt	Yr	Pts	Reb	
Art Aaron	G-F	6-7	185	Fr	1,881		
Bobby Anderson	G	5-11	187	So	0.6	0.1	
Jeff Blackard	G	6-4	195	Jr	0.8	0.4	
Marty Clary	G	6-4	180	Fr			
John Egan	G	6-0	175	Sr	1.7	0.3	
Bob Grady	C	6-9	225	Jr	5.1	3.9	
Michael Jenkins	G	6-2	180	So	4.0	0.9	
Colin Murray	C	6-11	215	Fr			
Gaddis Rathel	F	6-5	190	So	5.8	2.7	
Rod Roberson	G	6-3	170	Sr	12.7	3.1	
Paul Schultz	F	6-7	210	Fr			
Jim Stack	F	6-7	210	Jr	12.9	5.6	



Rich Falk



Rod Roberson

#### Wildcat Outlook

Northwestern had its best team since 1976 as they posted 10 wins, but coach Rich Falk lost three starters off that squad. The top two scorers return for 1980–81, led by junior forward Jim Stack and senior guard Rod Roberson. Both could be among the better Big Ten players at their position this season. The rest of the squad has some question marks, including the center position, where 6-9 junior Bob Grady has the edge over 6-11 freshman Colin Murray. The Wildcats do not have the depth to match up to most of the Big Ten teams, but Falk thinks the four freshmen could make significant contributions to the team their first year.

#### IOWA

Thursday, January 15, 1981 at Madison—7:35 p.m. CST Saturday, February 28, 1981 at Iowa City,—3:05 p.m. CST

Location: Iowa City, IA 52242

Enrollment: 23,000

Arena: Iowa Field House (13,365)

Conference: Big Ten Nickname: Hawkeyes Colors: Black and Gold

Athletic Director: Chalmers "Bump" Elliott

Sports Information Director: George Wine (Office: AC 319

353-3038; Home: AC 319 337-3933)

Head Coach: Lute Olson (Augsburg, MN 1956)

Career Record: 128-68 (7 years) lowa Record: 104-66 (6 years)

Assistant Coaches: Jim Rosborough, Ken Burmeister 1979-80 Record: 23-10 Overall; 10-8 Big Ten Conference

(4th place tie)

Series Record: lowa won 66-65 at home in January, while the Badgers posted a 62-58 win in Madison in February. lowa leads the all-time series by a slim 49-47 margin.




Returning Lettermen (11); Lettermen Lost (2);

Returning Starters (4)

Name	Pos	Hgt	Wgt	Yr	Pts	Reb
Craig Anderson	F	6-7	220	Fr		
Kenny Arnold	G	6-2	185	Jr	13.5	3.5
Greg Boyle	G	6-2	180	Sr	1.3	0.3
Kevin Boyle	F	6-6	195	Jr	11.8	6.2
Vince Brookins	F	6-5	205	Sr	11.0	4.6
Steve Carfino	G	6-2	185	Fr		
Jon Darsee	F	6-5	195	Jr	0.7	0.7
Mark Gannon	F	6-6	215	So	5.6	3.8
Bob Hansen	G	6-5	190	So	5.6	2.0
Mike Heller	F	6-8	215	So	2.0	0.6
Mike Henry	F	6-9	205	Sr	1.2	0.7
Dennis Johnson	G	6-2	185	Fr		
Steve Krafcisin	C	6-10	230	Sr	12.3	6.4
Steve Waite	C	6-10	225	Sr	8.0	5.9



Lute Olson



Kevin Boyle

**Hawkeye Outlook** 

The Hawkeyes made the final four of the NCAA tourney last year after star guard Ronnie Lester came back from an injury that saw his season cut in half. This year coach Lute Olson will have to play the entire season without him, as he has graduated. The rest of the lineup returns intact however, and the team that set a school record with 23 wins last year should match that again if injuries don't stop them. Kenny Arnold, Steve Krafcisin, Kevin Boyle and Vince Brookins all scored in double figures last season and will be the mainstays of the 1980-81 attack. The Hawkeyes have a balanced attack and good bench strength and should be conference title contenders.

PURDUE Saturday, January 17, 1981 at Madison—1:35 p.m. CST Thursday, February 26, 1981 at West Lafayette, IN—7:35 p.m. EST

Location: West Lafayette, IN 47907

Enrollment: 30,500

Arena: Mackey Arena (14,123)

Conference: Big Ten Nickname: Boilermakers Colors: Black and Gold

Athletic Director: George King

Sports Information Director: Tom Shupe (Office: AC 317

494-8561; Home: AC 317 583-2201)

Head Coach: Gene Keady (Kansas State 1964)

Career Record: 222-66 (10 years)

Purdue Record: first year

Assistant Coaches: Clarence Glover, Jay Williams

1979-80 Record: 23-10 Overall; 11-7 Big Ten Conference

(3rd place)

Series Record: Purdue leads the all-time series 64-48 after sweeping the Badgers last year. They won a 73-60 overtime game in Madison and posted a 69-61 win in West Lafayette.



Gene Keady

Brian Walker

#### **PLAYERS**

Returning Lettermen (9); Lettermen Lost (4); Returning Starters (3)

Pos	Hgt	Wgt	Yr	Pts	Reb	
G	6-2	195	Sr	0.6	1.0	
C	6-10	225	So	1.5	0.8	
F	6-10	220	Fr			
G	6-5	195	Jr	13.4	4.1	
F	6-7	215	Fr			
C	7-0	240	Fr			
G	6-1	170	Fr			
G	6-5	195	Jr	0.5	0.4	
G	6-4	175	Fr			
G-F	6-5	195	Sr	11.1	4.7	
F	6-7	210	Jr	5.4	3.1	
G	6-5	200	Jr	2.2	0.6	
G	6-2	185	Sr	3.7	2.5	
	G C F G F C G G G F F G	G 6-2 C 6-10 F 6-10 G 6-5 F 6-7 C 7-0 G 6-1 G 6-5 G 6-4 G-F 6-5 F 6-7 G 6-5	G 6-2 195 C 6-10 225 F 6-10 220 G 6-5 195 F 6-7 215 C 7-0 240 G 6-1 170 G 6-5 195 G 6-4 175 G-F 6-5 195 F 6-7 210 G 6-5 200	G 6-2 195 Sr C 6-10 225 So F 6-10 220 Fr G 6-5 195 Jr F 6-7 215 Fr C 7-0 240 Fr G 6-1 170 Fr G 6-1 170 Fr G 6-4 175 Fr G-F 6-5 195 Sr F 6-7 210 Jr G 6-5 200 Jr	G 6-2 195 Sr 0.6 C 6-10 225 So 1.5 F 6-10 220 Fr G 6-5 195 Jr 13.4 F 6-7 215 Fr C 7-0 240 Fr G 6-1 170 Fr G 6-5 195 Jr 0.5 G 6-4 175 Fr G-F 6-5 195 Sr 11.1 F 6-7 210 Jr 5.4 G 6-5 200 Jr 2.2	G 6-2 195 Sr 0.6 1.0 C 6-10 225 So 1.5 0.8 F 6-10 220 Fr G 6-5 195 Jr 13.4 4.1 F 6-7 215 Fr C 7-0 240 Fr G 6-1 170 Fr G 6-5 195 Jr 0.5 0.4 G 6-4 175 Fr G-F 6-5 195 Sr 11.1 4.7 F 6-7 210 Jr 5.4 3.1 G 6-5 200 Jr 2.2 0.6

#### **Boilermaker Outlook**

Replacing all-American center Joe Barry Carroll will be the major task of new head coach Gene Keady. Also gone from the lineup are Arnette Hallman and Steve Walker. Keady has a good crew to work with, headed by junior guard Keith Edmonson and senior Drake Morris, who averaged 13.4 and 11.1 respectively. Among the recruits are high school all-American Russell Cross and 7 foot Joe Gampher. Edmonson, Morris and Brian Walker return as starters from a 23–10 team that placed third in the NCAA championships a year ago.

MICHIGAN STATE Thursday, January 22, 1981 at Madison—7:35 p.m. CST Thursday, February 19, 1981 at East Lansing, MI—8:05 p.m. EST

Location: East Lansing, MI 48824

Enrollment: 44,756

Arena: Jenison Field House (10,004)

Conference: Big Ten Nickname: Spartans Colors: Green and White Athletic Director: Doug Weaver

Sports Information Director: Nick Vista (Office: AC 517 355-

2271; Home: AC 517 482-8946)

Head Coach: Jud Heathcote (Washington State 1950)

Career Record: 155-94 (9 years)

Michigan State Record: 75-41 (4 years)

Assistant Coaches: Dave Harshman, Edgar Wilson

1979-80 Record: 12-15 Overall; 6-12 Big Ten Conference

(9th place)

Series Record: The Spartans scored a 62-61 win in East Lansing, while the Badgers won 80-66 in Madison last year, giving Wisconsin a 35-30 lead in the series.

#### **PLAYERS**

Returning Lettermen (10); Lettermen Lost (3);

Returning Starters (3)

Name	Pos	Hgt	Wgt	Yr	Pts	Reb
Steve Bates	С	6-10	230	Jr	0.7	0.2
Herb Bostic	G-F	6-5	190	So	1.1	0.6
Mike Brkovich	G-F	6-4	183	Sr	8.8	2.7
William Cawood	G	6-6	190	So	0.5	0.5
Tim Gore	G	6-4	180	Fr		
Kurt James	F	6-7	195	Sr	1.5	2.6
Rick Kaye	F	6-7	201	Sr	1.0	1.4
Randy Morrison	G	6-2	165	Fr		
Richard Mudd	C	6-9	205	Fr		
Derek Perry	F	6-7	190	So	2.4	1.3
Kevin Smith	G	6-2	175	Jr	8.4	1.8
Ben Tower	F	6-8	200	Fr		
Jay Vincent	F-C	6-8	228	Sr	21.5	7.7



Jud Heathcote



Jay Vincent

Spartan Outlook

Big Ten scoring leader Jay Vincent returns for his final season and will be the top Spartan threat. State dropped to 12–15 last year after winning the NCAA title two years ago and 1980–81 appears to be a rebuilding year. Vincent averaged 21.7 points per game, while the next leading returning scorer is Mike Brkovich at 8.8. Other than those two positions, the Spartans have some questions. Freshman center Richard Mudd will hopefully earn a starting spot, allowing Vincent to move back to forward. Derek Perry and Kevin Smith saw action last year, but inconsistency hurt their play. They will have to have big years for State to be a contender.

ILLINOIS Saturday, January 24, 1981 at Champaign, IL—3:05 p.m. CST Thursday, February 12, 1981 at Madison—7:35 p.m. CST

Location: Champaign, IL 61820

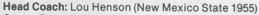
Enrollment: 33,093

Arena: Assembly Hall (16,153) Conference: Big Ten

Conference: Big Ten Nickname: Fighting Illini Colors: Orange and Blue Athletic Director: Neale Stoner

Sports Information Director: Tab Bennett (Office: AC 217

333-1390; Home: AC 217 359-4784)



Career Record: 324-172 (18 years) Illinois Record: 84-65 (5 years)

Assistant Coaches: Tony Yates, Dick Nagy, Levi Cobb 1979-80 Record: 22-13 Overall: 8-10 Big Ten Conference

(6th place tie)

Series Record: Illinois won both games last year, 69-64 in Madison and 67-50 in Champaign to take a 72-52 lead in the

all-time series.



Lou Henson

#### **PLAYERS**

Returning Lettermen (6); Lettermen Lost (5);

Returning Starters (4)

Name	Pos	Hgt	Wgt	Yr	Pts	Reb	
Andre Allen	F	6-6	180	Fr	177	530	
Mitch Arnold	G	6-5	175	Fr			
Sherrod Arnold	G	5-9	160	Fr			
Kevin Bontemps	G	6-1	175	So	1.9	0.9	
James Griffin	C	6-10	200	Jr	7.8	4.4	
Derek Harper	G	6-3	175	Fr			
Derek Holcomb	C	6-11	230	Sr	5.8	5.3	
Eddie Johnson	F	6-8	210	Sr	17.4	8.9	
Perry Range	G	6-4	180	Jr	6.9	2.4	
Mark Smith	F	6-7	195	Sr	15.3	6.1	
Craig Tucker	G	6-1	170	Jr		01.0	



Eddie Johnson

#### Illini Outlook

The 22 wins last year set a school record, as the Illini ended the year with a third place NIT finish. Two second team all-conference players, Eddie Johnson and Mark Smith return to head the Illinois lineup. With just six experienced players returning, including four starters, the Illini have no depth. Their recruiting class is enough to make most teams drool, as they landed two all-Americans, high schooler Derek Harper and juco transfer Craig Tucker. The freshman class will have to contribute a lot this season, because Illinois can't win the Big Ten without a bench.

**OHIO STATE** 

Thursday, January 29, 1981 at Columbus, OH-8:10 p.m. EST Saturday, February 21, 1981 at Madison-1:35 p.m. CST

Location: Columbus, OH 43210

Enrollment: 55.000

Arena: St. John Arena (13,591)

Conference: Big Ten Nickname: Buckeyes Colors: Scarlet and Gray

Athletic Director: Hugh Hindman

Sports Information Director: Marv Homan (Office: AC 614

422-6861: Home AC 614 885-5611)

Head Coach: Eldon Miller (Wittenberg 1961)

Career Record: 293-172 (18 years) Ohio State Record: 65-49 (4 years)

Assistant Coaches: Charles Machock, Gerry Sears

1979-80 Record: 21-8 Overall; 12-6 Big Ten Conference

Series Record: Wisconsin swept the Buckeyes last year, winning 72-71 in Columbus and 70-67 in Madison to close the all-time series to 49-43 in Ohio State's favor.



Returning Lettermen (8); Lettermen Lost (3); Returning Starters (4)

Yr Pts Reb Pos Hat Wat Name F 6-7 Fr Tony Campbell 1.1 G 6-3 178 So 1.6 Larry Huggins 8.0 Clark Kellogg F 6-7 225 So 116 C 210 Jr 0.8 0.8 Cliff Kirchner 6-9 Ed Major G 6-3 Jr F 6-5 195 Sr 1.2 0.7 Marquis Miller Sr 1.5 0.3 Todd Penn G 5-9 177 C 7-0 Fr Derrick Polk 26 Sr 10.4 Carter Scott G 6-2 178

> F 6-9 6-10 242

C

225



**Fldon Miller** 

Herb Williams

**Buckeye Outlook** 

Jim Smith

Herb Williams

The Buckeyes made it to the Western Regional semi-finals last year and return four of the five starters from their 21-8 squad. Leading the way is all-American candidate Herb Williams, who averaged 17.1 points and 9.1 rebounds last year. Also scoring in double figures for the Buckeyes were guard Carter Scott and forward Clark Kellogg. Along with Jim Smith, the Buckeye front line has good rebounding strength, while Scott can shoot from the outside. The addition of 7-0 Derrick Polk makes the front line solid. The Buckeyes came close to winning the Big Ten crown last year and if they can replace Kelvin Ransey, the 1981 title is within their reach.

Sr

Sr

7.1

17.6

5.2

9.1

MICHIGAN
Saturday, January 31, 1981
at Madison—1:35 p.m. CST
Saturday, February 7, 1981
at Ann Arbor, MI—4:05 p.m. EST

Location: Ann Arbor, MI 48109

Enrollment: 35.824

Arena: Crisler Arena (13,609) Conference: Big Ten

Nickname: Wolverines Colors: Maize and Blue

Athletic Director: Don Canham

Sports Information Director: John Humenik (Office: AC 313

763-1381)

Head Coach: Bill Frieder (Michigan 1964)

Career Record: first year Michigan Record: first year Assistant Coach: Mike Boyd

1979-80 Record: 17-13 Overall; 8-10 Big Ten Conference

(6th place tie)

Series Record: Michigan leads 54-41 after sweeping the Badgers last season. Michigan won 73-69 in overtime in Madison and 68-59 in Ann Arbor



Returning Lettermen (9); Lettermen Lost (3);

Returning Starters (4)

Name	Pos	Hgt	Wgt	Yr	Pts	Reb
Jon Antonides	С	7-2	220	Fr		-133
Mark Bodnar	G	6-3	175	Sr	2.6	0.5
Marty Bodnar	G	6-3	175	Sr	8.1	2.3
Leo Brown	F	6-8	205	So	0.5	0.8
M. C. Burton	F	6-6	215	Fr		
Thad Garner	F	6-7	190	Jr	10.0	6.7
Paul Heuerman	F-C	6-8	200	Sr	9.6	5.9
Dean Hopson	F	6-7	175	Fr		
Joe James	F	6-5	195	So	0.8	0.5
Johnny Johnson	G-F	6-4	200	Sr	8.0	2.8
Tim McCormick	F-C	6-10	230	Fr		
Mike McGee	F	6-5	190	Sr	22.2	4.3
Dan Pelekoudas	G	6-1	170	Fr		
Ike Person	F	6-7	210	So	2.3	2.4



Bill Frieder



Mike McGee

#### **Wolverine Outlook**

All-American candidate Mike McGee returns for his final season and could break the Michigan and Big Ten scoring records. New head coach Bill Frieder has four starters back plus Johnny Johnson, who started 12 games. The Wolverines made an NIT appearance and another year of experience should help the squad. McGee averaged 22.2 points last year, while Thad Garner was the second leading scorer at 10 points per game. Senior Paul Heuerman is small for a Big Ten center, but 6-10 freshman Tim McCormick may be able to help out. The tallest Michigan recruit, 7-2 Jon Antonides could also see some playing time this season. Guards Marty and Mark Bodnar are good shooting ball handlers and can run the Michigan offense.

INDIANA
Thursday, February 5, 1981
at Bloomington, IN—7:35 p.m. EST
Saturday, February 14, 1981
at Madison—1:35 p.m. CST

Location: Bloomington, IN 47401

Enrollment: 31,500

Arena: Assembly Hall (17,357)

Conference: Big Ten Nickname: Hoosiers

Colors: Cream and Crimson Athletic Director: Ralph Floyd

Sports Information Director: Tom Miller (Office: AC 812 337-

2421; Home: AC 812 332-9880)

Head Coach: Bob Knight (Ohio State 1962)

Career Record: 305-111 (15 years) Indiana Record: 203-61 (9 years) Assistant Coach: Gerry Gimelstob

1979-80 Record: 21-8 Overall; 13-5 Big Ten Conference (1st

place)

Series Record: Indiana leads the all-time series 55-46 after splitting with the Badgers last year. Wisconsin won 52-50 in Madison, while the Hoosiers won 61-52 on their home court.



Returning Lettermen (12); Lettermen Lost (2);

Returning Starters (3)

Name	Pos	Hgt	Wgt	Yr	Pts	Reb	
Craig Bardo	F	6-5	175	Fr			
Steve Bouchie	F	6-8	215	So	6.5	3.7	
Tony Brown	G	6-3	180	So	1.0	0.7	
Chuck Franz	G	6-2	160	So	0.7	0.6	
Glen Grunwald	F	6-9	206	Sr	1.7	1.1	
Phil Isenbarger	F	6-8	187	Sr	2.8	1.6	
Eric Kirchner	F	6-7	230	Sr			
Ted Kitchel	F	6-8	202	Jr	1.8	1.3	
Mike LaFave	F	6-9	190	Fr			
Steve Risley	F	6-8	214	Sr	2.4	1.6	
Isiah Thomas	G	6-1	175	So	14.6	4.0	
Jim Thomas	G-F	6-4	190	So	2.7	1.6	
Ray Tolbert	C	6-9	214	Sr	10.3	7.2	
Landon Turner	F-C	6-5	215	Jr	7.4	4.4	
Randy Wittman	G	6-5	197	Jr	5.8	1.4	



**Bob Knight** 



Isiah Thomas

**Hoosier Outlook** 

Indiana returns 12 letterman from the conference title team which was eliminated from NCAA tourney play by Purdue in the first round. Headlining the Hoosier charge is sophomore all-American candidate Isiah Thomas, a second team all-Big Ten choice and a starting guard on the 1980 Olympic squad. Center Ray Tolbert returns for his final season after leading Indiana in rebounding for the third straight year. Also back is soph forward Steve Bouchie who started 16 games. Indiana does not have a proven backup center and must find another guard to compliment Thomas.

#### MARQUETTE Tuesday, March 10, 1981 at Madison—7:35 p.m. CST

Location: Milwaukee, WI 53233

Enrollment: 13,932

Arena: Milwaukee Arena (10,938)

Conference: Independent Nickname: Warriors Colors: Navy Blue and Gold Athletic Director: Hank Raymonds

Sports Information Director: Betsy Bjalobok (Office: AC 414

224-7447; Home: AC 414 224-0654)

Head Coach: Hank Raymonds (St. Louis 1949)

Career Record: 175-67 (9 years)
Marquette Record: 64-20 (3 years)
Assistant Coach: Rick Majerus
1979-80 Record: 18-9 Overall

Series Record: Wisconsin leads the series 45-40 after

posting a 57-56 win in Milwaukee last year.



Hank Raymonds

#### **PLAYERS**

Returning Lettermen (8); Lettermen Lost (2);

Returning Starters (3)

Name	Pos	Hgt	Wgt	Yr	Pts	Reb	
Tony Davis	G	6-2	170	Sr	2.2	1.3	
Artie Green	G	6-1	180	Sr	8.7	2.0	
Larry Hatchett	G	6-2	175	Sr	3.2	0.6	
Oliver Lee	F	6-7	190	Sr	15.9	5.2	
Marc Marotta	F	6-7	210	Fr			
Dean Marguardt	C	6-9	225	Jr	1.4	1.6	
Brian Nyenhuis	C	6-10	220	Jr			
Glenn Rivers	G	6-4	185	Fr			
Terrell Schlundt	F	6-7	205	So	9.2	3.8	
Greg Shimon	F	6-5	185	Jr	2.5	1.6	
Don Smolinski	G	6-5	185	Fr			
Michael Wilson	G	6-4	175	Jr	8.5	3.7	



Oliver Lee

#### **Warriors Outlook**

Marquette made its 14th consecutive post-season appearance by winning 12 of the last 15 games, but failed to win the magic 20 for the first time in almost two decades. Senior forward Oliver Lee is Marquette's big man this year after averaging 15.9 points last year. The Warriors have some height this season, with the return of Dean Marquardt, who was seriously injured last year, and the addition of 6-10 transfer Brian Nyenhuis. Michael Wilson is the team's top guard and he may be teamed with high school all-American Glenn Rivers. Freshman Mark Marotta averaged 26 points and 18 rebounds per game as a high school senior and he may see a lot of action in the Warrior front line.

## Composite All-Time Won-and-Lost Basketball Record

	- All Season Games — Western Conference Games —									
	Street .	-All Seaso	n Games - Team	Орр.		-We				
Year	Won	Lost	Points	Points	Won	Lost	Team Points	Opp. Points	Final	Wisconsin Coach
1899	0	3	43	58	-	_	-	-	-	Dr. J.C. Elsom
1900	1	1	40	32	_	_	_	_	_	Dr. J.C. Elsom
1901	1	1	50	64	_	-	_	-	-	Dr. J.C. Elsom
1902 1903	7 5	3 2	316	203	-	-		_	-	Dr. J.C. Elsom
1903	10	4	213 423	142 396				=		Dr. J.C. Elsom Dr. J.C. Elsom
										Dr. U.U. LISUIII
1905 1906	10 12	8	681	439	_	_	_	-	-	Emmett D. Angell
1906	11	2	370 407	278 264	6	2 2 2	182 217	155 139	2	Emmett D. Angell Emmett D. Angell
1908	10	3 2	366	199	6 7	2	252	160	1**	Emmett D. Angell
1909	8	4	329	166	5	4	188	139	3	Haskell Noyes
1910	9	5	340	204	7	5	293	190	2	Haskell Noyes
1911	9	6	431	249	6	5	317	223	2 5	Haskell Noyes
1912 1913	15 14	0	487 414	223 225	12	0	382	180	1	Dr. Walter Meanwell
1914	15	0	520	226	11	1	297 377	187 196	1	Dr. Walter Meanwell Dr. Walter Meanwell
1915 1916	13 20	4	480 674	319 343	8	4	316	246	3	Dr. Walter Meanwell
1917	15	3	528	332	9	3	359 290	221 226	1 4	Dr. Walter Meanwell Dr. Walter Meanwell
1918	14	3	396	311	9	3	269	234	1	Guy Lowman
1919	5	11	312	369	3	9	231	278	9*	Guy Lowman
1920	15	5	553	402	7	5	332	294	5	Guy Lowman
1921	13	4	411	301	8	4	283	236	1*	Dr. Walter Meanwell
1922 1923	14 12	5 3	442 344	350 198	8	4	279 286	231 160	2*	Dr. Walter Meanwell
1924***	11	5	326	348	8	4	278	259	1*	Dr. Walter Meanwell Dr. Walter Meanwell
1005			044	005						
1925 1926	6	11	341 462	395 437	3	9	237 298	290 331	9 8*	Dr. Walter Meanwell Dr. Walter Meanwell
1927	10	7	434	395	7	5	312	279	4*	Dr. Walter Meanwell
1928	13	4	453	369	9	3	328	286	3*	Dr. Walter Meanwell
1929	15	2	522	386	10	2	342	285	1*	Dr. Walter Meanwell
1930	15	2	446	315	8	2	255	209	2	Dr. Walter Meanwell
1931 1932	8	9	379	363	4	8	247	303	7*	Dr. Walter Meanwell
1932	7	13	441 491	482 550	3	9	280 306	348 354	8*	Dr. Walter Meanwell Dr. Walter Meanwell
1934	14	6	655	504	8	4	374	333	2*	Dr. Walter Meanwell
1935	15	5	589	492	9	3	363	303	1*	Uprald C. Caster
1936	11	9	573	595	4	8	333	417	8	Harold E. Foster Harold E. Foster
1937	8	12	599	685	3	9	363	443	8*	Harold E. Foster
1938 1939	10 10	10 10	730	710	5 4	7	439	449	7	Harold E. Foster
1303		10	630	672	4	8	369	421	7*	Harold E. Foster
1940	5	15	744	810	3	9	444	470	9	Harold E. Foster
1941-A 1942	20 14	3 7	1004 979	835 839	11 10	1 5	536 718	424 606	1 2*	Harold E. Foster Harold E. Foster
1943	12	9	1022	957	6	6	592	555	4*	Harold E. Foster
1944	12	9	954	921	9	3	603	497	2*	Harold E. Foster
1945	10	11	971	1003	4	8	530	598	6*	Harold E. Foster
1946	4	17	1022	1099	1	11	576	669	9	Harold E. Foster
1947	16	6	1228	1166	9	3	677	637	1	Harold E. Foster
1948 1949	12 12	8 10	1047 1199	1068 1058	7 5	5 7	608 623	623 617	3* 7	Harold E. Foster Harold E. Foster
1950 1951	17 10	5 12	1278 1250	1159	9	3 7	701	660	2	Harold E. Foster
1952	10	12	1280	1252 1310	7 5	9	790 817	804 844	4* 7	Harold E. Foster Harold E. Foster
1953	13	9	1447	1361	10	8	1162	1123	5	Harold E. Foster
1954	12	10	1494	1393	6	8	952	936	5*	Harold E. Foster

1980	15	14	2023	1911	7	11	1148	1176	8	William L. Cofield
1975	8	18	1853	2026	5	13	1260	1415	8	John D. Powless
1976	10	16	1997	2138	4	14	1338	1564	9	John D. Powless
1977	9****	18	1861	1998	5****	13	1264	1362	8*	William L. Cofield
1978	8	19	1913	2039	4	14	1265	1368	9*	William L. Cofield
1979	12	15	1883	1985	6	12	1237	1347	8*	William L. Cofield
1970 1971 1972 1973 1974	10 9 13 11 16	14 15 11 13 8	1843 2047 1921 1806 1827	1937 2027 1774 1796 1576	5 4 6 5 8	9 10 8 9 6	1143 1177 1086 1038 1082	1211 1231 1088 1075 1002	6* 7* 5* 9	John D. Powless John D. Powless John D. Powless John D. Powless John D. Powless
1965	9	13	1703	1756	4	10	1088	1206	8	John E. Erickson
1966	11	13	1848	1916	6	8	1056	1108	7	John E. Erickson
1967	13	11	1963	1959	8	6	1187	1184	4	John E. Erickson
1968	13	11	1922	1875	7	7	1099	1111	5	John E. Erickson
1969	11	11	1690	1692	5	9	1028	1077	8*	John D. Powless
1960	8	16	1743	1935	4	10	1020	1167	9	John E. Erickson
1961	7	17	1696	1800	4	10	996	1077	8	John E. Erickson
1962	17	7	2032	1911	10	4	1171	1148	2	John E. Erickson
1963	14	10	1802	1720	7	7	1053	1086	6	John E. Erickson
1964	8	16	1967	2082	2	12	1101	1291	10	John E. Erickson
1955	10	12	1577	1598	5	9	1007	1071	6*	Harold E. Foster
1956	6	16	1530	1595	4	10	1037	1080	8*	Harold E. Foster
1957	5	17	1316	1511	3	11	875	1030	9	Harold E. Foster
1958	8	14	1382	1527	3	11	901	1019	10	Harold E. Foster
1959	3	19	1376	1743	1	13	949	1195	10	Harold E. Foster

\* Denotes share of that position. \*\*Tied for first place but lost special playoff in Chicago (18-16). \*\*\*Scoring totals include 25-25 tie game played with DePauw (3 overtimes). \*\*\*\*Win totals do not include two games that Minnesota forfeited to Wisconsin in 1976-77. A—Includes NCAA title.

50757

870\*\*\*\* 717 80600 78027 473\*\*\*\* 502 49027

Totals



Seated: Greg Dandridge, Freshman Achievement Award; Dan Hastings, Captain-Elect. Standing: Head Coach Bill Cofield; Joe Chrnelich, Most Valuable Player; Claude Gregory, leading rebounder; Larry Petty, Most Improved Player.

## **ALABAMA**

 Date
 Place
 Wis.
 Opp.

 Dec. 8, 1979
 Madison
 62
 66

 Wisconsin Won 0, Lost 1
 62
 66

## SERIES HIGHLIGHTS

#### INDIVIDUAL SCORING

For Wisconsin—20, by Claude Gregory, Dec. 8, 1979.

For Alabama—18, by Eddie Phillips, Dec, 8, 1979.

## KENTUCKY STATE FIRST MEETING

## **EASTERN MICHIGAN**

 Date
 Place
 Wis.
 Opp.

 Dec. 12, 1979
 Madison
 69
 57

 Wisconsin Won 1, Lost 0
 SERIES HIGHLIGHTS

## INDIVIDUAL SCORING

For Wisconsin—25, by Wes Matthews, Dec, 12, 1979.

For Eastern Michigan—23, by Jeff Zatkoff, Dec. 12, 1979.

## UW-GREEN BAY

## **BALL STATE**

Date		Place	Wis.	Орр.
Dec.	4, 1936	Madison	38	33
Dec.	1, 1969	Madison	88	74
	Wisc	onsin Won 2, L	ost 0	

## SERIES HIGHLIGHTS INDIVIDUAL SCORING

For Wisconsin—18, by Clarence Sherrod and Al Henry, Dec. 1, 1969.

For Ball State—16, by Marzine Moore, Dec. 1 1969.

## TEXAS A&M FIRST MEETING

## UNC CHARLOTTE FIRST MEETING

## **DAVIDSON**FIRST MEETING

## TEXAS SOUTHERN FIRST MEETING

## CENTRAL MICHIGAN FIRST MEETING

## **MINNESOTA**

Date	Place	Wis.	Opp.
Feb. 17, 1900	Minneapolis	15	17
Feb. 23, 1901	Minneapolis	15	42
Feb. 22, 1902	Minneapolis	10	30
Feb. 21, 1903	Minneapolis	11	33
Feb. 23, 1906	Madison	31	24
Mar.17, 1906	Minneapolis	10	16
Jan. 12, 1907	Minneapolis	11	18
Mar. 9, 1907	Madison	31	20
Jan. 25, 1908	Madison	37	16
Mar. 7, 1908	Minneapolis	34	14
Jan. 30, 1909	Minneapolis	14	13
Mar. 9, 1909	Madison	37	14
Feb. 5, 1910	Madison	24	14
Feb. 25, 1910	Minneapolis	9	16
Feb. 4, 1911	Minneapolis	16	17
Mar. 1, 1911	Madison	13	21
Jan. 20, 1912	Madison	22	12
Mar. 9, 1912	Minneapolis*	29	26
Jan. 18, 1913	Minneapolis	19	11
Feb. 25, 1913	Madison	29	11
Jan. 17, 1914	Madison	28	7
Feb. 28, 1914	Minneapolis	27	9
Jan. 16, 1915	Minneapolis	23	20
Feb. 27,1915	Madison	31	7
Jan. 15, 1916	Madison	31	11
Mar. 4, 1916	Minneapolis	32	14
Jan. 13, 1917	Minneapolis	25	33
Mar.10, 1917	Madison	16	13
Mar. 2, 1918	Minneapolis	18	17
Mar.16, 1918	Madison	11	19
Jan. 18, 1919	Minneapolis	11	38
Mar. 1, 1919	Madison	12	23
Jan. 31, 1920	Madison	28	12
Feb. 28, 1920	Minneapolis	26	32
Jan. 29, 1921	Minneapolis	21	22
Mar. 5, 1921	Madison	18	12
Jan. 21, 1922	Madison	15	17
Mar. 4, 1922	Minneapolis	34	20
Jan. 20, 1923	Minneapolis	24	12
Mar. 3, 1923	Madison	36	10

Largest Victory Margin: 32, Minnesota, Feb. 19,

1957 (85-53); 27, Minnesota, Jan. 18, 1919 (38-

11); Minnesota, Feb. 14, 1931 (41-15); 26, Wis-

consin, March 3, 1923 (36-10).

Date	Place	Wis.	Opp.	Date	Place	Wis.	Opp.
Jan. 10, 1925	Minneapolis	14	16	Feb. 20, 1961	Madison	83	75
Jan. 24, 1925	Madison	14	25	Feb. 3, 1962	Minneapolis (tv)	94	88
Jan. 5, 1926	Madison	36	24	Feb. 26, 1962	Madison	90	92
Mar. 5, 1926	Minneapolis	19	31	Feb. 2, 1963	Madison	68	69
Jan. 14, 1928	Minneapolis	35	26	Feb. 18, 1963	Minneapolis	48	72
Feb. 11, 1928	Madison	38	18	Feb. 1, 1964	Minneapolis	92	111
Jan. 5, 1929	Minneapolis	29	17	Mar. 2, 1964	Madison	96	105
Jan. 19, 1931	Minneapolis	26	28	Jan. 9, 1965	Minneapolis	57	81
Feb. 14, 1931	Madison	15	42	Feb. 16, 1965	Madison	91	101
Feb. 20, 1932	Minneapolis	17	43	Mar. 7, 1966	Minneapolis	87	74
Mar. 7, 1932	Madison	21	23	Feb. 14, 1967	Madison	85	75
Feb. 10, 1934	Minneapolis	31	30	Jan. 30, 1968	Minneapolis	72	62
Mar. 5, 1934	Madison	34	23	Feb. 27, 1968	Madison	94	82
Jan. 21, 1935	Madison	38	31	Jan. 14, 1969	Madison	68	61
Feb. 18, 1935	Minneapolis	28	27	Feb. 11, 1969	Minneapolis	69	63
Feb. 13, 1937	Madison	32	37	Jan. 13, 1970	Madison	90	84
Feb. 27, 1937	Minneapolis	17	30	Mar. 6, 1971	Minneapolis	98	104
Jan. 8, 1938	Madison	35	28	Jan. 18, 1972	Madison	59	65
Mar. 5, 1938	Minneapolis	28	35	Feb. 19, 1972	Minneapolis	73	76
Feb. 20, 1939	Minneapolis	32	34	Jan. 13, 1973	Minneapolis	54	78
Feb. 27, 1939	Madison	35	25	Jan. 29, 1973	Madison	64	81
Feb. 12, 1940	Madison	36	34	Feb. 2, 1974	Minneapolis*	63	64
Feb. 26, 1940	Minneapolis	39	44	Jan. 2, 1975	Madison	46	61
Jan. 6, 1941	Minneapolis	27	44	Mar. 3, 1975	Minneapolis	58	65
Mar. 1, 1941	Madison	42	32	Jan. 19, 1976	Madison	84	96
Mar. 2, 1942	Minneapolis	49	47	Feb. 16, 1976	Minneapolis	74	98
Jan. 30, 1943	Madison	54	33	Jan. 22, 1977	Minneapolis	64	82
Mar. 1, 1943	Minneapolis	34	48	Mar. 3, 1977	Madison	61	64
Jan. 29, 1944	Minneapolis	49	30	Jan. 21, 1978	Minneapolis	51	61
Feb. 25, 1944	Madison	50	33	Feb. 9, 1978	Madison	55	64
Jan. 13, 1945	Madison	46	37	Jan. 20, 1979	Minneapolis	72	82
Mar. 3, 1945	Minneapolis	50	54	Feb. 8, 1979	Madison	72	74
Jan. 5, 1946	Madison	45	46	Jan. 10, 1980	Minneapolis*	76	82
Mar. 4, 1946	Minneapolis	57	58	Feb. 23, 1980	Madison	70	55
Feb. 8, 1947	Madison	60	51		sconsin Won 60, Lost		00
Mar. 1, 1947	Minneapolis	55	58	*Overtime	nilaisv	8201	
Jan. 5, 1948	Madison	59	50			TREE	
Mar. 1, 1948	Minneapolis	41	46	High	lights of Wiscon	nsin-	
Jan. 10, 1949	Madison	33	47	153 11 15	Minnesota Serie	S	
Mar. 5, 1949	Minneapolis	45	43	Longest Winn	ing Streak: by Wisco	nsin—At	Madi-
Jan. 16, 1950	Madison	57	54	son 10 March	5, 1934 to Jan. 5, 1	946 At M	Ainne-
Mar. 4, 1950	Minneapolis	60	54		9, 1912 to March 4,		
Feb. 3, 1951	Minneapolis	47	44		dison 7, Jan. 18, 1		
Feb. 9, 1952	Madison	47	54		eapolis—10, March (		
Jan. 5, 1953	Minneapolis	53	64	10, 1980 (in pro		, 1371 10	Jan.
Jan. 12, 1953	Madison	76	74		ing Streak Home and	Away Pu	Wie-
Feb. 15, 1954	Madison	68	78		n. 20, 1912 to Marc		
Mar. 6, 1954	Minneapolis*	73	78		Mar. 6, 1971 to Jan 1		U. Dy
Feb. 21, 1955	Madison	69	71		One Team, One Gam		linno
Mar. 5, 1955	Minneapolis	78	72	sota, Feb. 1, 19		ie. 111, IV	mile-
Feb. 11, 1956	Madison	71	77		y Both Teams, One G	ame: 202	Enh
Feb. 8, 1958	Madison (tv)	66	71		sota 111, Wisconsin 9		160.
	, ,		0.00	1, 1004 (11111116)	3014 111, 1113601131113	161.	

Feb. 24, 1958 Minneapolis

Jan. 3, 1959 Minneapolis

Feb. 21, 1959 Madison (tv)

Jan. 30, 1960 Minneapolis

INL	DIVIDUAL SCURING
For Wisconsin—31	by Dick Miller, Feb. 21, 1955 (at
Madison) and (at Madison).	by Albert Henry, Jan. 13, 1970

For Minnesota—42, by Ollie Shannon, Mar. 6, 1971 (at Minneapolis).

## **NORTHWESTERN**

NOK	ILIANE	SIEUL	M nst
Date	Place	Wis.	Opp.
Jan. 8, 1910	Madison	55	9
Feb. 26, 1910	Evanston	39	11
Jan. 14, 1911	Evanston	29	9
Mar. 8, 1911	Madison	23	11
Jan. 6, 1912	Evanston	32	19
Feb. 24, 1913	Madison	46	11
Feb. 10, 1914	Madison	38	9
Feb. 17, 1914	Evanston	33	26
Jan. 18, 1916	Madison	22	18
Mar.11, 1916	Evanston	24	21
Jan. 8, 1917	Evanston*	29	21
Feb. 12, 1917	Madison	23	21
Jan. 5, 1918	Evanston	17	33
Mar. 7, 1918	Madison	26	18
Jan. 11, 1919	Madison	15	20
Feb. 22, 1919		23	32
Jan. 3, 1921	Evanston	12	13
Feb. 12, 1921	Madison	22	10
Jan. 9, 1922	Evanston	21	9
Feb. 22, 1922	Madison	23	11
Jan. 6, 1923	Evanston	21	10
Mar. 5, 1923	Madison	29	17
Jan. 12, 1924	Evanston	25	10
Mar. 1, 1924	Madison	23	14
	Madison	35	27
Feb. 16, 1926	Evanston	26	36
Jan. 15, 1927	Evanston	28	18
Jan. 22, 1927	Madison	25	24
Feb. 18, 1929		37	23
		31	25
Feb. 23, 1929	Evanston Evanston	14	23
Jan. 4, 1930		29	22
Feb. 15, 1930 Jan. 4, 1932	Madison Evanston*	30	31
	Madison	24	28
Jan. 18, 1932	Evanston	22	40
Jan. 16, 1933 Feb. 25, 1933	Madison	28	30
	Madison	16	9
Jan. 7, 1935	Evanston	31	36
Jan. 19, 1935		28	33
Feb. 24, 1936	Madison	26	49
Mar. 2, 1936	Evanston	38	49
Jan. 3, 1938	Evanston		
Feb. 12, 1938		23	27
Feb. 13, 1939		27	37
Mar. 2, 1940	Madison	44	47
Feb. 10, 1941		48	46
Jan. 17, 1942		49	46
Feb. 21, 1942	Evanston	59	47

Date	Place	Wis.	Орр.
Jan. 9, 1943	Chicago Stad.	67	65
Feb. 22, 1943	Madison*	54	56
Jan. 8, 1944	Chicago Stad.	38	60
Feb. 4, 1944	Madison**	50	47
Jan. 6, 1945	Madison	37	52
Jan. 27, 1945	Chicago Stad.	44	43
Jan. 26, 1946	Chicago Stad.	34	56
Feb. 9, 1946	Madison	58	63
Jan. 27, 1947	Madison	45	44
Feb. 15, 1947	Chicago Stad.	54	42
Feb. 7, 1948	Chicago Stad.	68	62
Feb. 23, 1948	Madison	59	54
Feb. 12, 1949	Chicago Stad.	56	52
Feb. 21, 1949		57	46
Feb. 11, 1950	Chicago Stad.	66	59
Feb. 27, 1950	Madison	67	53
Jan. 15, 1951	Madison	68	56
Jan. 19, 1952	Evanston	74	58
Jan. 17, 1953		78	56
Mar. 7, 1953		74	58
Jan. 11, 1954	Madison	64	47
Feb. 26, 1955		72	80
Feb. 4, 1956		79	55
Mar. 3, 1956		76	70
Jan. 5, 1957		54	75
Mar. 4, 1957		82	69
Mar. 1, 1958		65	
Feb. 28, 1959		82	86
Jan. 11, 1960		69	
Feb. 29, 1960			73
Feb. 11, 1961	Evanston (tv)		54
Mar. 4, 1961		75	61
Feb. 24, 1962		65	64
Feb. 16, 1963		78	65
Jan. 11, 1964		63	76
Feb. 11, 1964		64	72
Feb. 23, 1965		93	87
Mar. 6, 1965		88	76
Feb. 21, 1966		65	76 62
Feb. 28, 1966 Feb. 21, 1967		90	94
Feb. 28, 1967		82	91
Mar. 9, 1968		75	77
Mar. 4, 1969		70	72
Feb. 21, 1970		75	82
Mar. 3, 1970		82	
Jan. 19, 1971		87	
Feb. 13, 1971	Evanston	91	101
Mar. 4, 1972	Madiana	00	
Jan. 27, 1973			
Jan. 5, 1974			
Mar. 9, 1974		77	
Jan. 4, 1975		66	
Mar. 8, 1975		94	70
Jan. 24, 1976		60	
Feb. 21, 1976		77	90
Jan. 20, 1977		61	60
Juli. 20, 1377	.madrovii	01	00

Date

Place

Feb. 22, 1927 Madison

Mar. 11, 1927 Iowa City

Opp.

21

24

Date	Place	Wis.	Opp.
Feb. 19, 1977	Evanston	88	98
Jan. 26, 1978	Madison (tv)	85	93
Feb. 18, 1978	Evanston	81	80
Jan. 11, 1979	Madison	95	82
Feb. 24, 1979	Evanston	72	70
Jan. 3, 1980	Madison	75	66
Mar. 1, 1980	Evanston	50	53
W	isconsin Won 65, Lost	46	

<sup>\*</sup>Overtime

#### Highlights of Wisconsin-Northwestern Series

Longest Winning Streak: by Wisconsin—At Madison 9, Jan. 27, 1947 to March 4, 1957. At Evanston 6, Feb. 26, 1910 to Jan. 8, 1917, and 6, Feb. 15, 1947 to March 7, 1953. By Northwestern—At Madison 3, Feb. 24, 1936 to March 2, 1940. At Evanston 7, Jan. 4, 1930 to Feb. 13, 1939.

Longest Winning Streak at Home and Away: by Wisconsin 13, Jan. 27, 1947 to Jan. 11, 1954. By Northwestern 7, Jan. 19, 1935 to March 2, 1940.

Most Points by One Team, One Game—110, by Wisconsin, Feb. 21, 1967.

Most Points by Both Teams, One Game—204, Feb. 21, 1967 (Wisconsin 110, Northwestern 94).

**Largest Victory Margin:** 46, Wisconsin, Jan. 8, 1910 (55-9); 35, Wisconsin, Feb. 24, 1912 (46-11); 28, Wisconsin, Feb. 26, 1910 (39-11); 23, Northwestern, March 2, 1936 (49-26).

#### INDIVIDUAL SCORING

For Wisconsin—35, by Don Rehfeldt, Feb. 11, 1950 (at Chicago Stadium)

For Northwestern—39, by Dale Kelley, Mar. 3, 1970 (at Madison).

### IOWA

Date	Place	Wis.	Opp.
Mar. 1, 1909	Madison	30	9
Jan. 5, 1912	Iowa City	38	12
Feb. 12, 1912	Madison	30	5
Jan. 10, 1916	Iowa City*	36	31
Feb. 28, 1916	Madison	39	17
Jan. 8, 1918	lowa City	36	22
Jan. 21, 1918	Iowa City	34	19
Feb. 10, 1919	Madison	29	18
Mar.10, 1919	Iowa City	27	29
Jan. 5, 1920	Iowa City	35	18
Jan. 19, 1920	Madison	20	21
Jan. 7, 1922	Iowa City	18	15
Feb. 13, 1922	Madison	18	24
Mar. 8, 1924	Iowa City	19	22
Mar.11, 1924	Madison	36	26
Feb. 16, 1925	Madison	16	15
Mar. 3, 1925	Iowa City	25	23

Wal. 11, 1927	IOWa City	11	20
Feb. 20, 1928	Madison	31	21
Mar. 3, 1928	Madison	20	17
Feb. 16, 1930	Madison	17	19
Jan. 17, 1931	Madison	24	13
Jan. 9, 1933	Madison	21	19
Feb. 13, 1933	Iowa City	25	31
Jan. 8, 1934	Iowa City	26	32
Mar. 3, 1934	Madison	35	32
Jan. 13, 1936	Madison	27	21
Feb. 17, 1936	Iowa City	25	32
Jan. 18, 1937	Madison	29	23
Feb. 20, 1937	Iowa City	35	43
Jan. 7, 1939	Madison	28	24
Feb. 10, 1940			
	lowa City	35	37
Jan. 11, 1941	Madison	49	35
Jan. 10, 1942	lowa City	45	49
Mar. 7, 1942	Madison	62	45
Feb. 19, 1945	Iowa City	53	54
Feb. 24, 1945	Madison	38	68
Jan. 7, 1946	Iowa City		57
Feb. 16, 1946	Madison	39	44
Jan. 4, 1947	Iowa City	63	62
Feb. 3, 1947	Madison	60	53
Jan. 12, 1948	Madison	60	51
Feb. 21, 1948	Iowa City	40	62
Feb. 19, 1949	Iowa City	60	61
Feb. 28, 1949	Madison	80	47
Feb. 13, 1950	Iowa City*	66	62
Feb. 18, 1950	Madison	53	44
Feb. 17, 1951	Madison	60	73
Mar. 3, 1951	Iowa City	78	75
Dec. 15, 1952	Madison	75	70
Dec. 29, 1952	Iowa City	66	83
Jan. 9, 1954	Iowa City	54	71
Jan. 3, 1955	Madison	69	86
Feb. 6, 1956	Madison	74	78
Feb. 18, 1956	Iowa City	66	80
Jan. 19, 1957	Madison	47	70
Mar. 9, 1957	lowa City (tv)	60	59
Feb. 17, 1958	Iowa City	61	74
Feb. 14, 1959	Madison	84	94
Jan. 4, 1960	Madison	64	71
Feb. 15, 1960			
	Iowa City	63	58
Jan. 9, 1961	Madison	68	76
Feb. 13, 1961	lowa City	61	63
Jan. 6, 1962	Madison (tv)	91	79
Mar. 10, 1962	Iowa City	64	81
Jan. 14, 1963	Iowa City	56	65
Mar. 4, 1963	Madison	75	69
Jan. 13, 1964	Madison	79	61
Jan. 4, 1965	Iowa City	62	92
Jan. 8, 1966	Madison	69	68
Feb. 26,1966	Iowa City	70	80

Feb. 18, 1967 lowa City\*\*\*

Mar. 7, 1967 Madison\*

95

<sup>\*\*</sup>Double overtime

Date	Place	Wis.	Орр.
Feb. 17, 1968	Iowa City	61	69
Mar. 8, 1969	Madison	84	74
Jan. 10, 1970	Madison	74	92
Feb. 10, 1970	Iowa City	100	119
Feb. 6, 1971	Madison	91	93
Feb. 27, 1971	Iowa City	89	83
Jan. 8, 1972	Madison	81	80
Feb. 17, 1973	Iowa City	76	100
Feb. 9, 1974	Madison (tv)	113	87
Mar. 4, 1974	Iowa City	74	58
Feb. 1, 1975	Madison*	86	85
Mar. 1, 1975	Iowa City	68	75
Jan. 17, 1976	Madison (tv)	71	81
Feb. 14, 1976	Iowa City	82	96
Feb. 5, 1977	Iowa City	73	90
Mar. 5, 1977	Madison**	93	94
Jan. 28, 1978	Iowa City	73	88
Feb. 4, 1978	Madison	82	72
Feb. 1, 1979	Madison	64	70
Feb. 10, 1979	Iowa City (tv)	65	79
Jan. 12, 1980	Iowa City	65	66
Feb. 21, 1980	Madison	62	58
Wi	sconsin Won 47, Lo	st 49	

<sup>\*</sup>Overtime

### Highlights of Wisconsinlowa Series

Longest Winning Streak: by Wisconsin—At Madison 12, March 11, 1924 to March 7, 1942. At Iowa City 3, Jan. 5, 1912 to Jan. 8, 1918. By Iowa—At Madison 6, Jan. 3, 1955 to Jan. 9, 1961. At Iowa City 9, Feb. 16, 1930 to Jan. 7, 1946.

**Longest Winning Streak at Home and Away:** by Wisconsin 8, March 1, 1909 to Feb. 10, 1919. By lowa 6, Dec. 29, 1952 to Jan. 19, 1957.

Most Points by One Team, One Game—119, by lowa, Feb. 10, 1970.

Most Points by Both Teams, One Game—219, Feb. 10, 1970 (lowa 119, Wisconsin 100).

**Largest Victory Margin**—30, lowa, Feb. 24, 1945 (68-38), and Jan. 4, 1965 (92-62); 26, Wisconsin, Jan, 5, 1912 (38-12), and Feb. 9, 1974 (113-87).

#### INDIVIDUAL SCORING

For Wisconsin—35, by Clarence Sherrod, Feb. 10, 1970 (at lowa City).

For lowa—39, by Don Nelson, Jan. 6, 1962 (at Madison).

## **PURDUE**

	IONDOL	1187	
Date	Place	Wis.	Орр.
Jan. 20, 1906	Lafayette	34	14
Feb. 3, 1906	Madison	31	15
Jan. 25, 1907	Lafayette	33	27
Mar.15, 1907	Madison	37	10
Jan. 17, 1908	Lafayette	28	24
Jan. 23,1908	Madison	34	13
Jan. 15, 1909	Lafayette	20	23
Feb. 27, 1909	Madison	29	6
Jan. 22, 1910	Lafayette	17	29
Mar. 12, 1910	Madison	38	14
Jan. 13, 1911	Lafayette	16	34
Feb. 24, 1911	Madison	45	17
Jan. 13, 1913	Lafayette	25	15
Mar. 1, 1913	Madison	22	19
Feb. 13, 1914	Madison*	25	20
Mar.10, 1914	Lafayette	27	13
Jan. 11, 1915	Lafayette*	28	24
Feb. 19, 1915	Madison	26	21
Jan. 8, 1916	Lafayette	33	17
Feb. 25, 1916	Madison	35	22
Jan. 26, 1918	Madison	21	16
Mar.13, 1918	Lafayette	24	18
Feb. 6, 1923	Lafayette	13	17
Feb. 24, 1923	Madison	20	19
Feb. 23, 1925	Madison	22	30
Mar.12, 1925	Lafayette	26	32
Feb. 20, 1926	Madison	21	29
Feb. 26, 1926	Lafayette	31	32
Feb. 23, 1928	Madison	28	22
Feb. 25, 1928	Lafayette	15	31
Jan. 21, 1929	Lafayette	31	26
Feb. 25, 1929	Madison	27	24
Feb. 21, 1931	Lafayette	27	46
Mar. 2, 1931	Madison	-18	24
Jan. 11, 1932	Lafayette	22	38
Feb. 27, 1932	Madison	21	28
Jan. 15, 1934	Madison	26	27
Feb. 26, 1934	Lafayette	25	37
Jan. 5, 1935	Madison	18	19
Mar. 4, 1935	Lafayette	24	43
Jan. 4, 1937	Lafayette	30	43
Mar. 1, 1937	Madisor	46	43
Jan. 15, 1938	Lafayette	34	40
Feb. 19, 1938	Madison	39	46
Feb. 6, 1939	Lafayette	31	39
Feb. 18, 1939	Madison*	32	30
Jan. 13, 1940	Lafayette	36	49
Feb. 24, 1940	Madison*	45	
Jan. 13, 1941	Madison*	45	48
Feb. 17, 1941	Lafayette	48	
Feb. 16, 1941			42
	Lafayette	34	40
Feb. 27, 1943 Feb. 19, 1944	Lafayette Madison*	53	45
Jan. 29, 1945	Lafayette	50 34	52 45
Jan. 23, 1343	Latayette	34	45

<sup>\*\*</sup>Double Overtime

<sup>\*\*\*</sup>Triple Overtime

Date	Place	Wis.	Орр
Feb. 17, 1945	Madison	64	48
Jan. 12, 1946	Madison	49	53
Jan. 28, 1946	Lafayette	46	59
Feb. 24, 1947	Lafayette	72	60
Jan. 19, 1948	Madison	49	44
Feb. 14, 1949	Lafayette	48	53
Feb. 20, 1950	Madison	56	45
Feb. 12, 1951	Lafayette	46	62
Mar. 3, 1951	Madison	61	64
Jan. 5, 1952	Madison	64	79
Feb. 11, 1952	Lafayette	67	78
Dec. 20, 1952	Lafayette	69	65
Jan. 3, 1953	Madison	50	46
Jan. 2, 1954	Madison	66	57
Jan. 27, 1954	Lafayette	66	71
Feb. 14, 1955	Lafayette	63	75
Feb. 28, 1955	Madison	75	73
Jan. 2, 1956	Madison	66	78
Mar. 2, 1957	Lafayette	66	85
Jan. 18, 1958	Lafayette	47	62
Feb. 15, 1958	Madison	76	81
Jan. 10, 1959	Lafayette	61	84
Feb. 9, 1959	Madison	91	86
Jan. 9, 1960	Madison	69	99
Mar. 5, 1960	Madison	89	80
	Lafayette	58	
	Madison		69
Mar.11, 1961		81	88
Jan. 27, 1962	Madison	89	86
Jan. 5, 1963	Lafayette	74	66
Feb. 8, 1964	Madison (tv)	81	80
Feb. 29, 1964	Lafayette	83	97
Jan. 11, 1965	Madison	76	66
Feb. 13, 1965	Lafayette	74	83
Mar. 5, 1966	Madison	69	68
Jan. 7, 1967	Lafayette	79	76
Jan. 9, 1968	Lafayette	79	99
Mar. 2, 1968	Madison	104	84
Jan. 4, 1969	Madison (tv)	80	86
Feb. 15, 1969	Lafayette	69	87
Jan. 6, 1970	Lafayette	74	90
Mar. 9, 1971	Madison	77	81
Feb. 15, 1972	Lafayette	84	65
Feb. 22, 1972	Madison	66	60
Jan. 22, 1973	Lafayette	59	66
Feb. 26, 1973	Madison	71	63
Feb. 16, 1974	Lafayette	80	107
Jan. 11, 1975	Lafayette	49	88
Feb. 8, 1975	Madison (tv)	64	69
Jan. 10, 1976	Lafayette	72	87
Feb. 7, 1976	Madison	74	85
Jan. 24, 1977	Lafayette	71	81
Feb. 10, 1977	Madison	76	74
Jan. 12, 1978	Madison	70	79
Feb. 25, 1978	Lafayette (tv)	78	87
Jan. 27, 1979	Lafayette (tv)	60	73
		48	

Date	Place	Wis.	Орр.
Jan. 29, 1980	Madison*	60	73
Feb. 16, 1980	Lafayette (tv)	61	69
W	isconsin Won 48 Los	st 64	

\*Overtime

#### Highlights of Wisconsin-Purdue Series

Longest Winning Streak: by Wisconsin—At Madison 12, Feb. 3, 1906 to Feb. 24, 1923. At Lafayette 5, Jan. 13, 1913 to March 13, 1918. By Purdue—At Madison 4, March 2, 1931 to Jan. 5, 1935. At Lafayette, 11, Feb. 14, 1949 to Feb. 4, 1961.

**Longest Winning Streak at Home and Away:** by Wisconsin 11, Feb. 24, 1911 to March 13, 1918. By Purdue 9, Feb. 21, 1931 to Jan. 4, 1937.

Most Points by One Team in One Game—107, by Purdue, Feb, 16, 1974 (Purdue 107, Wisconsin 80); For Wisconsin—104 (Mar. 2, 1968).

Most Points by Both Teams, One Game: 188, Mar. 2, 1968 (Wisconsin 104, Purdue 84).

**Largest Victory Margin:** 39, Purdue, Jan. 11, 1975 (88-49); 28, Wisconsin, Feb. 24, 1911 (45-17).

#### INDIVIDUAL SCORING

For Wisconsin—31, by Joe Franklin, March 2, 1968 (at Madison).

For Purdue—50, by Terry Dischinger, Jan. 27, 1962 (at Madison).

## MICHIGAN STATE

Date	Place	Wis.	Орр.
Dec. 10, 1921	Madison	27	13
Dec. 30, 1932	Madison	26	16
Feb. 5, 1934	Madison	22	23
Dec. 31, 1934	Madison*	23	21
Dec. 6, 1935	Madison	26	21
Feb. 6, 1937	Madison	22	17
Feb. 5, 1938	Madison	30	27
Feb. 4, 1939	Madison	39	37
Feb. 3, 1940	East Lansing	41	48
Feb. 23, 1946	Madison	58	59
Mar. 1, 1946	East Lansing	52	56
Jan. 20, 1947	East Lansing	58	48
Feb. 9, 1948	Madison	51	39
Feb. 6, 1950	East Lansing	66	47
Jan. 8, 1951	East Lansing	53	52
Feb. 24, 1951	Madison	35	29
Jan. 21, 1952	East Lansing	39	50
Feb. 16, 1952	Madison	55	57
Feb. 23, 1953	East Lansing	45	53
Mar. 9, 1953	Madison	58	51
Jan. 18, 1954	East Lansing	57	53
Mar. 1, 1954	Madison	79	56
Jan. 8, 1955	E. Lans. (tv)	77	94
Feb. 5, 1955	Madison	70	73

Date	Place	Wis.	Орр.
Feb. 27, 1956	East Lansing	82	89
Feb. 25, 1957	Madison	62	78
Jan. 20, 1958	Madison	66	52
Feb. 22, 1958	East Lansing	59	93
Feb. 2, 1959	Madison	57	88
Mar. 2, 1959	East Lansing	73	93
Jan. 2, 1960	Madison (tv)	79	91
Jan. 7, 1961	East Lansing	74	71
Jan. 8, 1962	East Lansing	83	78
Feb. 10, 1962	Madison	77	72
Jan. 12, 1963	Madison	68	75
Mar. 2, 1963	E. Lans. (tv)*	92	89
Jan. 6, 1964	East Lansing	90	106
Feb. 27, 1965	Madison	99	89
Feb. 5, 1966	E. Lans. (tv)	65	79
Feb. 19, 1966	Madison	78	77
Jan. 28, 1967	E. Lans. (tv)	61	68
Feb. 25, 1967	Madison	68	64
Jan. 16, 1968	Madison	70	68
Feb. 24, 1968	East Lansing	77	87
Jan. 7, 1969	East Lansing	67	77
Feb. 22, 1969	Madison	76	64
Feb. 7, 1970	Madison	89	79
Feb. 20, 1971	East Lansing	78	97
Jan. 11, 1972	East Lansing	76	83
Feb. 29, 1972	Madison	101	74
Jan. 20, 1973	Madison	93	80
Mar.10, 1973	East Lansing*	78	79
Mar. 2, 1974	Madison	87	80
Jan. 25, 1975	East Lansing	87	105
Feb. 22, 1975	Madison	103	96
Jan. 3, 1976	Madison	70	63
Mar. 6, 1976	East Lansing	86	82
Jan. 6, 1977	East Lansing	61	84
Jan. 29, 1977	Madison***	87	83
Jan. 7, 1978		61	77
Mar. 2, 1978	Madison	75	89
Jan. 4, 1979	East Lansing	55	84
Mar. 3, 1979		83	81
Jan. 17, 1980	East Lansing	61	62
Feb. 14, 1980	Madison	80	66
Wi:	sconsin Won 35, Los	t 30	

<sup>\*</sup>Overtime

### Highlights of Wisconsin-Michigan State Series

Longest Winning Streak: by Wisconsin—At Madison 12, Feb. 27, 1965 to Jan. 29, 1977. At East Lansing 3, Jan. 20, 1947 to Jan. 8, 1951. By Michigan State—At Madison 2, (1) Feb. 5, 1955 to Feb. 25, 1957; (2) Feb. 2, 1959 to Jan. 2, 1960. At East Lansing 9, Jan. 6, 1964 to Jan. 25, 1975.

Longest Winning Streak at Home and Away: by Wisconsin—5, Dec. 3, 1934 to Feb. 4, 1939; and Jan. 20, 1947 to Feb. 24, 1951. By Michigan State— 4, Jan. 8, 1955 to Feb. 25, 1957; and Feb. 22, 1958 to Jan. 2 1960.

Most Points by One Team, One Game: 106, Michigan State, Jan. 6, 1964.

Most Points by Both Teams, One Game: 199, Feb. 22, 1975 (Wisconsin 103, Michigan State 96).

**Largest Victory Margin:** 34, by Michigan State, Feb. 22, 1958 (93-59); 31, Michigan State, Feb. 2, 1959 (88-57); 29, Michigan State, Jan. 4, 1979 (84-55).

#### **INDIVIDUAL SCORING**

For Wisconsin—38, by Joe Franklin, Jan. 16, 1968 (at Madison).

For Michigan State—35, by Julius McCoy, Feb. 27, 1956 (at East Lansing).

## **ILLINOIS**

Date	Place	Wis.	Орр.
Mar. 3, 1906	Urbana	36	32
Mar.10, 1906	Madison†	1	0
Jan. 16, 1907	Champaign	22	16
Feb. 1, 1907	Madison	47	13
Jan. 18, 1908	Champaign	28	20
Mar. 9, 1908	Madison	27	14
Jan. 16, 1909	Champaign	19	28
Jan. 22, 1909	Madison	20	10
Jan. 15, 1910	Madison	28	16
Jan. 21, 1910	Urbana	14	34
Jan. 21, 1911	Madison	20	17
Mar.11, 1911	Champaign	18	21
Jan. 13, 1912	Madison	27	10
Mar.15, 1912	Urbana	23	15
Jan. 11, 1913	Urbana	16	15
Feb. 21, 1913	Madison	18	13
Jan. 10, 1914	Urbana	26	25
Feb. 20, 1914	Madison	29	16
Feb. 8, 1915	Urbana	19	39
Feb. 13, 1915	Madison	17	19
Jan. 22, 1916	Urbana	20	27
Feb. 19, 1916	Madison	34	14
Jan. 20, 1917	Madison	25	14
Feb. 24, 1917	Urbana	17	20
Jan. 19, 1918	Champaign	22	21
Feb. 23, 1918	Madison	23	15
Jan. 25, 1919	Madison	15	25
Feb. 15, 1919	Urbana	14	16
Jan. 24, 1920	Urbana	20	43
Feb. 21, 1920	Madison	33	29
Jan. 22, 1921	Madison	23	18
Feb. 19, 1921	Champaign	9	17
Feb. 10, 1922	Madison	25	23
Feb. 27, 1922	Champaign	35	37

<sup>\*\*\*</sup>Triple Overtime

		Wis.	Орр.	Date
Feb. 16, 1924	Madison	13	12	Jan. 2
Feb. 25, 1924	Champaign	20	31	Feb. 1
Feb. 21, 1925	Urbana	25	35	Feb. 1
Mar. 9, 1925	Madison	24	9	Feb. 2
Feb. 28, 1927	Champaign	28	32	Mar.
Mar. 5, 1927	Madison	39	13	Dec. 1
Jan. 16, 1928	Madison	33	34	Dec. 1
Mar. 9, 1928	Champaign	32	22	Jan. 1
Jan. 18, 1930	Madison	14	9	Dec. 1
Feb. 24, 1930	Madison	23	17	Mar.1
Jan. 5, 1931	Champaign	12	9	Feb.
Jan. 24, 1931	Madison	30	20	Feb.
Feb. 11, 1933	Champaign	25	38	Jan.
Feb. 20, 1933	Madison	15	29	Feb.
Jan. 6, 1934		17	20	Jan. 1
Feb. 17, 1934	Madison	28	22	Feb. 2
Jan. 11, 1936	Madison	27	29	Feb. 2
Feb. 15, 1936	Champaign	20	36	Mar.1
Jan. 9, 1937	Madison	28	31	Jan.
Feb. 22, 1937	Champaign	31	48	Feb. 1
Jan. 21, 1939	Madison	34	37	Jan. 1
Feb. 19, 1940	Champaign	35	37	Jan. 1
Feb. 15, 1941	Madison	46	30	Feb. 1
Jan. 3, 1942	Madison	40	55	Jan. 1
Feb. 23, 1942	Champaign	43	45	Feb.
Jan. 11, 1943	Madison	40	52	Feb.
Feb. 20, 1943	Champaign	26	50	Feb. 1
Jan. 3, 1944	Madison*	43	45	Feb.
Jan. 7, 1944	Champaign	43	38	Feb. 1
Jan. 1, 1946	Madison	31	38	Jan. 1
Feb. 18, 1946	Champaign	53	72	Feb. 1
Jan. 1, 1947	Madison	53	47	Jan, 1
Jan. 25, 1947	Champaign	37	63	Feb.
Jan. 3, 1948	Madison	52	47	
Jan. 24, 1948	Champaign	36	57	†Forfe
Jan. 3, 1949	Champaign	50	62	*Overt
Feb. 5, 1949	Madison	54	61	Overt
Jan. 2, 1950	Madison	59	50	
Feb. 25, 1950	Champaign	58	76	
Jan. 1, 1951	Madison*	69	71	Long
Feb. 10, 1951	Champaign	52	63	son 9,
Jan. 7, 1952	Champaign	49	53	paign :
Mar. 8, 1952	Madison	58	48	March
Jan. 10, 1953	Champaign	61	71	1928 t
Feb. 7, 1953	Madison	61	65	Feb. 7
Feb. 13, 1954	Madison*	64	70	18, 19
Feb. 22, 1954	Champaign	64	66	Long
Jan. 1, 1955	Champaign	79	64	Wiscon
Feb. 19, 1955	Madison	71	99	1908;
Jan. 9, 1956	Champaign	77	96	Illinois
Jan. 12, 1957	Madison (tv)	63	79	Feb. 2
Jan. 4, 1958	Madison	59	64	Most
Jan. 13, 1958	Champaign	71	70	Wiscon
Jan. 5, 1959	Madison	51	77	Most
Feb. 16, 1959	Champaign	54	93	19, 19
Feb. 20, 1960	Madison	75	63	Large
Feb. 6, 1961	Champaign	73	77	(93-54

ate	Place	Wis.	Opp.
an. 29, 1962	Champaign	85	81
eb. 19, 1962	Madison	103	101
eb. 11, 1963	Madison	84	77
eb. 23, 1963	Champaign (tv)	77	89
lar. 7, 1964	Champaign	73	97
ec. 15, 1964	Madison	56	70
ec. 14, 1965	Madison	70	90
an. 11, 1966	Champaign	64	80
ec. 19, 1966	Champaign	74	87
lar.11, 1967	Madison	102	92
eb. 6, 1968	Madison	60	68
eb. 1, 1969	Champaign	73	86
an. 3, 1970	Madison	69	74
eb. 3, 1970	Champaign	66	65
an. 12, 1971	Champaign	82	84
eb. 23, 1971	Madison	88	84
eb. 26, 1972	Champaign	86	91
lar.11, 1972	Madison	97	84
an. 8, 1973	Champaign	74	76
eb. 10, 1973	Madison	99	88
an. 19, 1974	Madison	101	75
an. 13, 1975	Champaign	56	72
eb. 10, 1975	Madison	76	70
an. 12, 1976	Champaign	61	71
eb. 9, 1976	Madison	59	70
eb. 3, 1977	Champaign	71	81
eb. 12, 1977	Madison	62	50
eb. 2, 1978	Champaign	71	74
eb. 11, 1978	Madison	80	73
an. 18, 1979	Madison	74	81
eb. 15, 1979	Champaign	64	81
an, 19, 1980	Madison	64	69
eb. 7, 1980	Champaign	50	67
Wi	sconsin Won 52, Lo	st 72	

eit rtime

#### Highlights of Wisconsin-**Illinois Series**

gest Winning Streak: by Wisconsin-at Madi-March 10, 1906 to Feb. 20, 1914. At Cham-3, (1) March 3, 1906 to Jan. 18, 1908; (2) 15, 1912 to Jan. 10, 1914; (3) March 9, to Jan. 5, 1931. By Illinois-At Madison 6, ', 1953 to Jan. 5, 1959. At Champaign 9, Feb. 946 to Feb. 22, 1954.

gest Winning Streak at Home and Away: by nsin-6, (1) March 3, 1906 to March 9, (2) Jan. 13, 1912 to Feb. 20, 1914. By s-6, (1) Jan. 11, 1936 to Feb. 19, 1940; (2) 23, 1963 to Dec. 19, 1966.

t Points by One Team, One Game-103 by nsin (Feb. 19, 1962).

t Points by Both Teams, One Game-204, Feb. 962 (Wisconsin 103, Illinois 101).

est Victory Margin: 39, Illinois, Feb. 16, 1959 4). 34, Wisconsin, Feb. 1, 1907 (47-13).

#### INDIVIDUAL SCORING

For Wisconsin—30, by Mark Zubor, Dec. 15, 1964 (at Madison); Joe Franklin, Mar. 11, 1967 (at Madison).

For Illinois—36, by Greg Jackson, Feb. 1, 1969 (at Champaign).

## **OHIO STATE**

O.	110 317	AIL.	
Date	Place	Wis.	Opp.
Jan. 12, 1905	Columbus	22	25
Jan. 21, 1913	Madison	22	11
Feb. 15, 1913	Columbus	27	22
Feb. 16, 1915	Columbus	26	17
Mar. 6, 1915	Madison	23	12
Jan. 6, 1917	Columbus	30	22
Feb. 17, 1917	Madison	40	15
Feb. 24, 1920	Madison	31	27
Mar. 8, 1920	Columbus	34	22
Feb. 21, 1921	Columbus	40	21
Mar. 8, 1921	Madison	34	24
Feb. 23, 1924	Columbus	13	27
Mar. 3, 1924	Madison	30	20
Jan. 13, 1925	Madison	20	27
Mar. 14, 1925	Columbus	23	37
Jan. 27, 1927	Madison	25	16
Feb. 19, 1927	Columbus	16	20
Jan. 7, 1928	Columbus	30	13
Feb. 18, 1928	Madison	21	18
Jan. 11, 1930	Columbus	32	25
Mar. 3, 1930	Madison	32	23
Jan. 10, 1931	Columbus	19	29
Feb. 23, 1931	Madison	28	24
Feb. 6, 1933	Madison	30	31
Mar. 4, 1933	Columbus	20	37
Feb. 12, 1934	Madison	42	23
Feb. 24, 1934	Columbus	44	38
Jan. 4, 1936	Columbus	23	44
Feb. 10, 1936	Madison	34	25
Jan. 11, 1937	Madison	22	28
Feb. 8, 1937	Madison*	35	33
Feb. 25, 1939	Madison	38	46
Feb. 17, 1940	Columbus	35	41
Jan. 25, 1941	Madison	46	31
Feb. 14, 1942	Madison	49	39
Feb. 28, 1942	Columbus	44	39
Feb. 3, 1945	Columbus	36	40
Feb. 9, 1945	Madison	45	63
Feb. 22, 1947	Madison	56	57
Feb. 16, 1948	Columbus	47	53
Jan. 17, 1949	Madison	54	57
Feb. 4, 1950	Columbus	47	61
Jan. 13, 1951	Columbus	74	67
Feb. 5, 1951	Madison	56	51
Jan. 12, 1952	Madison	58	51
Mar. 1, 1952	Columbus	56	69
Jan. 19, 1953	Madison	64	51

Date	Place	Wis.	Opp.
Feb. 28, 1953	Columbus	69	63
Feb. 6, 1954	Columbus	79	73
Feb. 12, 1955	Madison	86	63
Jan. 14, 1956	Columbus**	98	100
Feb. 20, 1956	Madison	71	79
Jan. 21, 1957	Madison	64	67
Feb. 16, 1957	Columbus	50	63
Jan. 11, 1958	Madison (tv)	67	64
Feb. 7, 1959	Columbus	72	78
Feb. 8, 1960	Madison	69	106
Feb. 27, 1960	Columbus	68	93
Jan. 30, 1961	Madison	68	100
Feb. 25, 1961	Columbus	74	97
Mar. 3, 1962	Madison	86	67
Feb. 9, 1963	Columbus (tv)	70	94
Jan. 4, 1964	Madison	85	101
Feb. 15, 1964	Columbus (tv)	74	92
Jan. 30, 1965	Columbus	86	98
Feb. 6, 1965	Madison (tv)	71	73
Jan. 31, 1966	Columbus*	81	87
Feb. 4, 1967	Madison*	84	90
Feb. 3, 1968	Columbus	64	86
Feb. 12, 1968	Madison	86	78
Jan. 11, 1969	Columbus	69	84
Feb. 8, 1969	Madison	77	73
Feb. 24, 1970	Madison	86	98
Mar. 7, 1970	Columbus	87	96
Jan. 16, 1971	Columbus	69	83
Feb. 16, 1971	Madison	71	79
Feb. 5, 1972	Columbus	69	79
Feb. 3, 1973	Madison	84	76
Jan. 26, 1974	Madison	69	64
Feb. 23, 1974	Columbus	68	56
Jan. 18, 1975	Madison	67	89
Feb. 15, 1975	Columbus	70	76
Jan. 5, 1976	Madison*	82	81
Mar. 1, 1976	Columbus	91	79
Jan. 13, 1977		58	60
Feb. 26, 1977	Columbus*	80	82
Jan. 5, 1978	Columbus	61	77
Mgr. 4, 1978		78	83
Jan. 6, 1979		71	82
Mar. 1, 1979	Madison	76	73
Jan. 26, 1980	Columbus	72	71
Feb. 2, 1980		70	67
	isconsin Won 43, Lost 49		O1

<sup>\*</sup>Overtime

### Highlights of Wisconsin-Ohio State Series

Longest Winning Streak: by Wisconsin—at Madison 6, Jan. 21, 1913 to March 3, 1924. At Columbus 5, Feb. 15, 1913 to Feb. 21, 1921. By Ohio State—At Madison 3, Feb. 9, 1945 to Jan. 17, 1949 and Jan. 4, 1964 to Feb. 4, 1967. At Columbus 14, Jan. 14, 1956 to Feb. 5, 1972.

<sup>\*\*</sup>Double Overtime

**Longest Winning Streak at Home and Away:** by Wisconsin 10, Jan. 21, 1913 to March 8, 1921. By Ohio State 8, Feb. 9, 1963 to Feb. 3, 1968.

Most Points by One Team, One Game—106, Ohio State (Feb. 8, 1960).

Most Points by Both Teams, One Game—198, Jan. 14, 1956 (Ohio State 100, Wisconsin 98, double overtime).

**Largest Victory Margin:** 37, Ohio State, Feb. 8, 1960 (106-69); 32, Ohio State, Jan. 30, 1961 (100-68); 25, Wisconsin, Feb. 17, 1917 (40-15); 25, Ohio State, Feb. 27, 1960 (93-68).

#### INDIVIDUAL SCORING

For Wisconsin—32, by Dick Miller, Jan. 14, 1956 (at Columbus) and by Leon Howard, Feb. 5, 1972 (at Columbus).

For Ohio State—34, by Robin Freeman, Jan. 14, 1956 (at Columbus).

## **MICHIGAN**

Date	Place	Wis.	Орр.
Feb. 14, 1920	Madison	40	13
Mar. 6, 1920	Ann Arbor	20	23
Jan. 8, 1921	Madison	27	24
Jan. 24, 1921	Ann Arbor	25	17
Jan. 14, 1922	Madison*	18	16
Feb. 18, 1922	Ann Arbor	17	18
Feb. 14, 1923	Ann Arbor	18	15
Feb. 19, 1923	Madison	16	- 11
Jan. 19, 1925	Ann Arbor	12	14
Feb. 28, 1925	Madison	16	27
Feb. 22, 1926	Ann Arbor	13	22
Mar. 1, 1926	Madison*	24	23
Jan. 9, 1928	Madison	26	22
Mar. 5, 1928	Ann Arbor	19	42
Jan. 7, 1929	Madison	23	31
Mar. 4, 1929	Ann Arbor	22	37
Jan. 12, 1931	Ann Arbor	17	23
Feb. 28, 1931	Madison	15	26
Jan. 9, 1932	Madison	18	24
Feb. 29, 1932	Ann Arbor	13	33
Jan. 13, 1934	Madison	34	23
Feb. 19, 1934	Ann Arbor	32	26
Jan. 14, 1935	Madison	34	20
Feb. 23, 1935	Ann Arbor	33	19
Jan. 16, 1937	Madison	31	43
Mar. 6, 1937	Ann Arbor	27	41
Jan. 17, 1938	Madison	39	30
Feb. 21, 1938	Ann Arbor	29	58
Jan. 16, 1939	Ann Arbor	42	39
Jan. 8, 1940	Madison	39	44
Jan. 18, 1941	Ann Arbor	40	30
Jan. 19, 1942		58	36
Jan. 15, 1943	Ann Arbor	34	38
Jan. 16, 1943		55	34
Jan. 14, 1944	Madison	50	41

Date	Place	Wis.	Орр.
Jan. 15, 1944	Madison	42	31
Feb. 2, 1945	Ann Arbor	39	50
Feb. 10, 1945	Madison	55	44
Feb. 2, 1946	Madison	58	57
Feb. 11, 1946	Ann Arbor	56	66
Feb. 10, 1947	Ann Arbor	52	51
Jan. 17, 1948		39	43
Feb. 7, 1949	Ann Arbor	38	40
Jan. 14, 1950	Madison	53	41
Jan. 6, 1951		61	52
Feb. 26, 1951	Madison	50	52
Feb. 18, 1952		55	56
Feb. 25, 1952		69	53
Feb. 14, 1953		75	63
Feb. 14, 1953		74	52
Feb. 20, 1954		77	56
Jan. 10, 1955	Ann Arbor		90
		63	
Jan. 16, 1956		69	58
Feb. 25, 1956		68	78
Jan. 14, 1957		62	71
	Madison	70	65
Jan. 6, 1958		49	70
Mar. 3, 1958	Madison	65	72
Jan. 12, 1959		74	84
Feb. 23, 1959	Ann Arbor	63	87
Feb. 22, 1960		88	82
Feb. 27, 1961		76	68
Feb. 5, 1962	Madison	74	81
Feb. 17, 1962	Ann Arbor	65	84
Feb. 4, 1963	Ann Arbor	81	78
Mar. 9, 1963	Madison	80	82
Feb. 22, 1964	Madison	59	103
Mar. 2, 1965	Ann Arbor	75	98
Jan. 29, 1966	Madison (tv)	67	69
Feb. 12, 1966	Ann Arbor	102	120
Dec. 29, 1966	Los Angeles§	88	98
Jan. 10, 1967	Madison	98	90
Mar. 4, 1967	Detroit (tv)	80	79
Jan. 6, 1968	Madison (tv)	77	75
Mar. 1, 1969	Ann Arbor (tv)	79	84
Feb. 14, 1970	Madison	84	74
Feb. 28, 1970	Ann Arbor	90	86
Jan. 9, 1971	Madison (tv)	89	90
Mar.13, 1971	Ann Arbor (tv)	73	93
Mar. 7, 1972	Ann Arbor	70	93
Mar. 3, 1973	Madison	94	79
Jan. 28, 1974	Ann Arbor	75	83
Feb. 25, 1974	Madison	74	78
Jan. 27, 1975	Ann Arbor*	73	75
Feb. 24, 1975	Madison	70	68
Jan. 8, 1976	Madison	81	106
Feb. 2, 1976	Ann Arbor	86	107
Jan. 8, 1977	Ann Arbor	63	66
Jan. 27, 1977	Madison	64	69
Jan. 19, 1978	Ann Arbor	64	83
Feb. 16, 1978	Madison	66	68
Jan. 13, 1979	Madison	77	66
Jan. 13, 19/9	IVIAUISUII	11	00

Date	Place	Wis.	Opp.	Date	Place	Wis.	0p
eb. 22, 1979	Ann Arbor	66	65	Mar. 9, 1926	Bloomington	20	3
an. 31, 1980	Madison*	69	73	Jan. 8, 1927	Madison	23	2
eb. 9, 1980	Ann Arbor	59	68	Feb. 26, 1927	Bloomington	23	3
Wi	sconsin Won 41, Lo	st 54		Jan. 14, 1929	Madison	24	2
Overtime				Feb. 16, 1929	Bloomington	27	2
Non-conference	e game			Jan. 23, 1930	Bloomington*	23	2
		onein		Mar. 8, 1930	Madison	34	2
niyi	nlights of Wisc			Feb. 15, 1932	Bloomington	21	3
	Michigan Serie	es		Mar. 5, 1932	Madison	35	2
Longest Winn	ing Streak: by Wis	consin—At	Madi-	Jan. 14, 1933	Bloomington	38	3
on 5, Jan. 19,	1942 to Feb. 2, 19	946, and Fe	b. 25,	Feb. 18, 1933	Madison*	28	2
952 to Feb. 1	1, 1957. At Ann Arl	oor 2 (1) Fe	b. 19,	Jan. 12, 1935	Bloomington	30	2
934 to Feb. 2	3, 1935; (2) Jan.	16, 1939 t	o Jan.	Feb. 16, 1935	Madison*	37	2
8, 1941. By	Michigan-At Ma	dison 4, Fo	eb. 6,	Jan. 20, 1936	Madison	24	2
962 to Jan. 2	29, 1966. At Ann A	Arbor 6, Ja	n. 19,	Feb. 22, 1936	Bloomington	21	5
925 to Feb. 29	3, 1932.			Feb. 7, 1938	Bloomington	44	4
Longest Win	ning Streat at Hom	e and Awa	y: By	Feb. 28, 1938	Madison	34	3
22/11/20/20/20	Jan. 13, 1934 to F			Jan. 14, 1939	Bloomington	19	4
eb. 25, 1952	to Feb. 20, 1954.	By Michiga	ın—7,	Jan. 15, 1940	Madison	34	4
	to Feb. 29, 1932.			Feb. 24, 1941	Bloomington	38	3
<b>Most Points</b>	by One Team, O	ne Game-	-120,	Jan. 5, 1942	Bloomington	34	- 3
lichigan (Feb.	12, 1966).			Jan. 24, 1942		42	
Most Points b	y Both Teams, One	Game-222	, Feb.	Feb. 13, 1943	Madison	44	
2, 1966 (Mich	igan 120, Wisconsi	n 102).		Feb. 15, 1943	Madison	57	
	ry Margin-44, Mi		b. 22,	Feb. 11, 1944	Bloomington	62	4
964 (103-59)	; 27, Wisconsin, Fe	b. 14, 192	0 (40-	Feb. 12, 1944	Bloomington	52	3
3).				Jan. 11, 1947	Madison	70	4
	INDIVIDUAL SCORIN	IG		Jan. 10, 1948	Bloomington	58	
or Wisconsin-	-37, by Chuck Nagi	le, March 4	1967	Jan. 15, 1949	Madison	58	4
(at Detroit)				Jan. 7, 1950	Bloomington	59	6
or Michigan—	44, by Harry Wilmo	ore, Jan. 9,	1971	Mar. 5, 1951	Bloomington	58	(
(at Madiso	n).			Feb.23, 1952	Madison	48	6
	INDIAN	Λ		Feb. 9, 1953		48	6
	INDIAN	A		Feb. 16, 1953	Madison	70	7
Date	Place	Wis.	Орр.	Jan. 4, 1954		67	7
an. 29, 1910	Madison	11	13	Jan. 16, 1954	Madison	74	(
Mar. 7, 1910	Bloomington	33	8	Jan. 15, 1955	Madison	77	(
eb. 3, 1911	Madison	51	9	Jan. 7, 1956	Madison (tv)	71	
Mar.10, 1911	Bloomington	18	21	Feb. 13, 1956	Bloomington	69	(
eb. 17, 1912	Madison	51	10	Jan. 7, 1957	Bloomington	68	
Mar.16, 1912		32	21	Feb. 23, 1957	Madison	74	
eb. 13, 1913	Bloomington	30	19	Feb. 10, 1958	Madison	87	
eb. 27, 1913	Madison	48	10	Mar. 7, 1959	Bloomington	71	
lan. 12, 1914	Bloomington	57	15	Feb. 6, 1960	Madison	85	
eb. 24, 1914	Madison	46	24	Feb. 13, 1960	Bloomington	71	
Jan. 9, 1915	Bloomington	39	18	Feb. 18, 1961	Madison	84	,
lan. 18, 1915		47	15	Mar. 6, 1961	Bloomington	69	
Mar. 6, 1917	Madison	29	14	Feb. 12, 1962	Bloomington	105	(
Mar. 15, 1917	Bloomington	18	16	Feb. 25, 1963	Madison	102	,
eb. 24, 1919	Madison	29	16	Feb. 17, 1964	Madison**	80	
			22				
Mar.15, 1919		12		Feb. 24, 1964	Bloomington	82	10
Jan. 8, 1923		17	10	Feb. 20, 1965	Bloomington (tv)	87	10
Mar. 12, 1923	Madison	35	17	Mar. 8, 1965	Madison	73	9
	Bloomington	23	21	Feb. 7, 1966	Madison	79	1
	Madigar	0.0	27	Feb 44 4000	Diseasiset	0.4	
Jan. 5, 1924 Jan. 14, 1924 Jan. 11, 1926	Madison Madison	28 33	27 31	Feb. 11, 1967 Feb. 10, 1968	Bloomington Madison (tv)	81 95	1

Date

**Place** 

Wis. Opp.

Date	Place	Wis.	Орр.
Mar. 5, 1968	Bloomington	85	93
Feb. 4, 1969	Madison	63	65
Feb. 25, 1969	Bloomington	84	101
Feb. 17, 1970	Bloomington	77	89
Mar. 2, 1971	Madison**	94	87
Jan. 15, 1972	Bloomington*	66	64
Feb. 12, 1972	Madison*	76	84
Jan. 6, 1973	Madison	64	78
Feb. 24, 1973	Bloomington	55	57
Jan. 12, 1974	Bloomington	51	52
Feb. 11, 1974	Madison	63	81
Jan. 20, 1975	Madison	69	89
Feb. 17, 1975	Bloomington	58	93
Jan. 31, 1976	Bloomington	61	114
Feb. 26, 1976	Madison	67	96
Jan. 15, 1977	Madison	64	79
Feb. 24, 1977	Bloomington	66	64
Jan. 14, 1978	Madison	78	65
Feb. 23, 1978	Bloomington	54	58
Jan. 25, 1979	Bloomington	61	82
Feb. 17, 1979	Madison*	62	68
Jan. 5, 1980	Madison	52	50
Feb. 28, 1980	Bloomington	52	61
Wi	sconsin Won 46. Lost 55		

<sup>\*</sup>Overtime

#### Highlights of Wisconsin-Indiana Series

Longest Winning Streak: By Wisconsin—At Madison 7, Mar. 7, 1910 to Mar. 6, 1917. At Bloomington 8, Mar. 16, 1912 to Jan. 5, 1924. By Indiana—At Madison 4, Jan. 7, 1956 to Feb. 6, 1970. At Bloomington 6, Feb. 24, 1964 to Feb. 17, 1970.

**Longest Winning Streak at Home and Away:** by Wisconsin—11, Feb. 17, 1912 to Feb. 24, 1919. By Indiana—8, Jan. 7, 1957 to Mar. 6, 1961.

Most Points by One Team, One Game:—114, by Indiana, Jan. 31. 1976.

Most Points by Both Teams, One Game—199, Feb. 12, 1962 (Wisconsin 105, Indiana 94).

**Largest Victory Margin**—53, Indiana, Jan. 31, 1976 (114-61); 42, Wisconsin, Feb. 3, 1911 (51-9); 42, Wisconsin, Jan. 12, 1914 (57-15).

#### INDIVIDUAL SCORING

For Wisconsin—42, by Ken Barnes, Mar. 8, 1965 (at Madison).

For Indiana—44, by Jim Rayl, Feb. 12, 1962 (at Bloomington, Ind.).

## **MARQUETTE**

Date	Place	Wis.	Opp.
Dec. 19, 1917	Madison	15	14
Dec. 18, 1920	Milwaukee	23	18

Date	riace	M12.	opp.
Jan. 3, 1923	Madison	8	9
Dec. 19, 1923	Milwaukee	27	7
Dec. 18, 1925	Milwaukee	42	26
Dec. 22, 1926	Milwaukee	29	26
Feb. 11, 1930	Madison	29	15
Feb. 13, 1930	Milwaukee	29	22
Dec. 30, 1930	Milwaukee	14	16
Dec. 21, 1931	Milwaukee	23	28
Feb. 8, 1932	Madison	18	16
Dec. 17, 1932	Madison	16	18
Jan. 3, 1933	Milwaukee	16	22
Dec. 16, 1933	Madison	32	30
Jan. 2, 1934	Milwaukee	26	28
Dec. 15, 1934	Madison	29	20
Dec. 22, 1934		25	33
Dec. 14, 1935		35	22
Dec. 21, 1935	Milwaukee	46	21
Dec. 12,1936	Madison	29	
Dec. 19, 1936	Milwaukee	35	21
Dec. 19, 1930 Dec. 4, 1937			29
	Madison	21	32
Dec. 18, 1937	Milwaukee	32	38
Dec. 5, 1938	Madison	27	26
Dec. 17, 1938	Milwaukee	27	46
Dec. 9, 1939	Madison	46	39
Dec. 16, 1939	Milwaukee	28	41
Dec. 7, 1940	Madison	38	32
Dec. 21, 1940	Milwaukee	30	40
Dec. 6, 1941	Madison	35	34
Dec. 20, 1941	Milwaukee	36	25
Dec. 5, 1942	Madison	45	36
Dec. 19, 1942	Milwaukee	50	38
Dec. 4, 1943	Madison	43	51
Dec. 18, 1943		40	37
Dec. 9, 1944	Madison	45	40
Dec. 23, 1944	Milwaukee	46	39
Dec. 8, 1945	Madison	42	32
Dec. 22, 1945	Milwaukee	41	62
Dec. 7, 1946	Madison	65	51
Dec. 21, 1946	Milwaukee	47	55
Dec. 6, 1947	Madison	57	50
Dec. 31, 1947	Milwaukee	67	60
Dec. 4, 1948	Madison*	67	63
Dec. 31, 1948	Milwaukee	60	34
Dec. 3, 1949	Madison	63	48
Dec. 17, 1949	Milwaukee	62	45
Dec. 2, 1950	Madison	49	42
Dec. 16, 1950	Milwaukee	58	61
Dec. 1, 1951	Madison	48	46
Dec. 22, 1951	Milwaukee	47	51
Dec. 5, 1952	Madison	76	55
Dec. 4, 1953	Milwaukee	64	56
Dec. 2, 1958	Madison	47	76
Dec. 19, 1959	Milwaukee	66	84
Dec. 10, 1960	Madison	55	51
Dec. 20, 1961	Milwaukee	75	92
Dec. 19, 1962	Madison	76	58
Dec. 29, 1962	Milwaukee	70	56

<sup>\*\*</sup>Double Overtime

			100000000000000000000000000000000000000
Date	Place	Wis.	Opp.
Jan. 28, 1963	Milwaukee	72	68
Dec. 20, 1964	Milwaukee	61	62
Jan. 13, 1965	Madison	58	59
Jan. 3, 1966	Milwaukee	73	72
Jan. 4, 1967	Madison	60	66
Dec. 16, 1967	Milwaukee	70	62
Jan. 11, 1968	Milwaukee	56	71
Dec. 28, 1968	Milwaukee*	56	59
Jan. 28, 1969	Madison	56	50
Dec. 27, 1969	Milwaukee	43	64
Jan. 27, 1970	Milwaukee	51	60
Dec. 30, 1970	Milwaukee	69	72
Feb. 2, 1971	Madison	75	89
Jan. 3, 1962	Milwaukee	60	72
Dec. 30, 1972	Milwaukee**	73	75
Feb. 6, 1973	Madison	58	64
Dec. 29, 1973	Milwaukee*	48	49
Feb. 5, 1974	Milwaukee	58	59
Feb. 4, 1975	Madison	63	69
Dec. 16, 1975	Milwaukee	54	78
Dec. 30, 1975	Milwaukee	66	82
Dec. 28, 1976	Milwaukee	57	64
Feb. 21, 1977	Madison	58	73
Feb. 14, 1978	Milwaukee	64	75
Dec.23, 1978	Madison	65	52
Dec. 15, 1979	Milwaukee	57	56

Wisconsin	Won	45	Lost	41
441200112111	AAOII	40,	LUST	71

<sup>\*</sup>Overtime

### Highlights of Wisconsin-Marquette Series

Longest Winning Streak: by Wisconsin—At Madison 9, Dec. 9, 1944 to Dec. 5, 1952. At Milwaukee, 5, Dec. 18, 1920 to Feb. 13, 1930. By Marquette—At Madison 4, Feb. 2, 1971 through Feb. 21. 1977; At Milwaukee 14, Jan. 11, 1968 through Feb. 14, 1978.

**Longest Winning Streak at Home and Away:** by Wisconsin—7, Dec 6, 1947 to Dec. 16, 1950. By Marquette 15, Dec. 27, 1969 to Feb. 14, 1978.

Most Points by One Team, One Game: 92, by Marquette, Dec. 20, 1961.

Most Points by Both Teams, One Game: 167, Dec. 20, 1961 (Marguette 92, Wisconsin 75).

Largest Victory Margin: 29, Marquette, Dec. 2, 1958. 26, Wisconsin, Dec. 31, 1948.

#### INDIVIDUAL SCORING

For Wisconsin—28, by Ron Jackson, Dec. 20, 1961 (at Milwaukee).

For Marquette—31, by Jim Chones, January 3, 1972 (at Milwaukee).

### **WISCONSIN HOME BASKETBALL ATTENDANCE SINCE 1946-47**

Year	Games	Attendance	Average	Year	Games	Attendance	Average
1947	11	124,700	11,336	1964	10	69,873	6,987
1948	10	130,900	13,090	1965	10	63,823	6,382
1949	12	150,000	12,500	1966	12	85,199	7,100
1950	- 11	139,500	12,681	1967	11	116,855	10,623
1951	11	130,550	11,868	1968	11	104,346	9,486
1952	11	132,000	12,000	1969	11	112,949	10,268
1953	11	129,726	11,793	1970	11	97,686	8,881
1954	11	108,192	9,836	1971	12	81,051	6,754
1955	11	92,150	8,377	1972	12	79,922	6,660
1956	11	66,100	6,009	1973	11	84,242	7,658
1957	11	57,529	5,230	1974	13	98,346	7,565
1958	11	61,448	5,586	1975	15	82,981	5,532
1959	11	58,527	5,321	1976	14	72,996	5,214
1960	12	75,216	6,268	1977	13	90,609	6,970
1961	10	65,685	6,569	1978	14	122,075	8,720
1962	13	88,681	6,822	1979	14	114,945	8,210
1963	13	88,905	6,839	1980	15	115,960	7,731

<sup>\*\*</sup>Double Overtime

## WISCONSIN BASKETBALL COACHES RECORDS

			Ov	erall			Big	Ten	
Coach	Years	G	Won	Lost	Pct	G	Won	Lost	Pct
James C. Elsom	6	38	24	14	632	8 -	_	2-40	-
Emmett D. Angell	4	58	43	15	741	25	19	6+	760
Haskell Noyes	3	41	26	15	634	33	18	15	545
Walter E. Meanwell	20	346*	246	99	712	238	158	80	660
Guy Lowman	3	53	34	19	559	36	19	17	528
Harold E. Foster	25	532	265	267	498	325	143	182	440
John E. Erickson	9	214	100	114	467	126	52	74	413
John D. Powless	8	196	88	108	449	120	42	78	350
William L. Cofield	4	110	46	64	418	72	24	48	333
Totals	82	1588	872	715	549	975	475	500	487

<sup>\*</sup>Tie game with DePauw in 1925 by 25-25 score in three overtimes.

## Table of Championships Won in Big Ten Play

Angell-1907

Meanwell — 1912, 1913, 1914, 1916, 1921, 1923 (t), 1924 (t), 1929 (t)

Lowman-1918

Foster-1935, 1941, 1947

Note: 1941 Wisconsin Big Ten Championship won NCAA title

## **PAST WISCONSIN COACHES**



James C. Elsom 1899-1904



Emmett D. Angell 1905-1908



Haskell Noyes 1909-1911



Dr. Walter Meanwell 1912-1917, 1921-1934



Guy S. Lowman 1918-1920



Harold E. Foster 1935-1959



John E. Erickson 1960-1968



John D. Powless 1969-1976

## LARGEST CROWDS EVER TO SEE BADGERS PLAY IN FIELDHOUSE

Date	Score	Attendance
March 11, 1941	Wisconsin 36, Pittsburgh 30	14,000
March 17, 1942	Wisconsin 62, Iowa 45	14,000
January 11, 1943	Illinois, 52, Wisconsin 40	14,000
Fabruary 13, 1943	Indiana 51, Wisconsin 44	14,000
Feburary 19, 1944	Purdue 52, Wisconsin 50 (ot)	14,000
February 16, 1946	Iowa 44. Wisconsin 39	14,000

<sup>+</sup> Includes play-off game for 1908 conference championship won by Chicago 18-16.

#### **WISCONSIN'S TOP TWENTY CAREER SCORING LEADERS**

	Seasons			Big Ten Games			All Games Played			
Player	No.	Years	G	FG	FT	Pts.	G	FG	FT	Pts.
Clarence Sherrod	3	1968-71	42	316	254	886	72	500	408	1408
Wes Matthews	3	1977-80	41	279	177	735	69	489	273	1251
Joe Franklin	3	1965-68	42	274	191	739	72	459	297	1215
Dale Koehler	4	1972-76	51	306	166	778	78	478	244	1200
Claude Gregory	3	1977-80	54	300	183	783	83	457	281	1195
Dick Cable	4	1951-55	60	290	230	810	82	432	316	1180
Joe Chrnelich	4	1976-80	72	299	163	761	109	465	241	1171
Don Rehfeldt	0914	1945-50	44	254	167	675	81	451	267	1169
Leon Howard	3	1970-73	40	256	189	701	70	433	299	1165
James Johnson	3	1966-69	42	258	167	683	72	423	301	1147
Ken Siebel	3	1960-63	42	271	196	738	71	401	282	1084
Chuck Nagle	3	1966-69	42	262	121	645	72	438	188	1064
Ab Nicholas	3	1949-52	40	212	181	605	66	352	278	982
Kim Hughes	3	1971-74	42	241	87	569	72	412	155	979
Bob Litzow	3	1955-58	42	281	77	639	66	418	102	938
Ken Gustafson	3	1963-66	42	198	106	502	70	363	195	921
Paul Morrow	3	1951-54	46	197	224	618	66	299	307	905
Mark Zubor	3	1963-66	42	195	100	490	70	348	205	901
Bob Cook	3	1945-48	35	195	112	502	62	323	201	847
Tom Hughbanks	3	1959-62	42	218	88	524	71	347	152	846

#### **WISCONSIN'S TOP TWENTY CAREER REBOUNDING LEADERS\***

Name	No.	Years	Reb.	Name	No.	Years	Reb.
Joe Franklin	3	1965-68	858	Kerry Hughes	3	1971-74	540
Joe Chrnelich	4	1976-80	841	Tom Hughbanks	3	1959-62	533
Kim Hughes	3	1971-74	806	James Johnson	3	1966-69	529
Dale Koehler	4	1972-76	680	Leon Howard	3	1970-73	529
Claude Gregory	3	1977-80	655	Mark Zubor	3	1963-66	518
Paul Morrow	3	1951-54	648**	Clarence Sherrod	3	1968-71	518
Tom Gwyn	3	1960-63	641	Ken Gustafson	3	1963-66	496
Jack Brens	3	1961-64	574	Larry Petty	3	1977-80	486
Bill Pearson	4	1974-78	549	Al Henry	3	1967-70	462
Ken Siebel	3	1960-63	543	Ab Nicholas	2	1950-52	461*

<sup>\*</sup>Rebounding totals since 1950-51 season. Totals not kept prior to then.

#### NOTE:

Badgers played 22 game schedule from 1949-50 through 1958-59 and also in 1964-65.

Badgers played 24 game schedule from 1959-60 through 1963-64 and also from 1965-66 through 1973-74.

Badgers played 26 games in 1974–75 and 1975–76; 27 games from 1976–77 through 1978–79; and 29 games in 1979–80.

Badgers played 12 Big Ten games in 1949-50.

Badgers played 14 game Big Ten schedule from 1950–51 through 1973–74, except for 18 game schedule in 1952–53. Since 1973–74 season, Badgers have played 18 game schedule.

<sup>\*\*</sup>Rebound totals for 1952-53 season do not include road game totals.

### FIFI D HOUSE RECORDS

Team Records—Single Game

Most points scored by one team-120, by Wisconsin (vs. SMU, Dec. 9, 1967). For Big Ten game—113, by Wisconsin (vs. Iowa, February 9, 1974).

Most points scored by both teams - 204 (Wisconsin 103, Illinois 101, Feb. 19, 1962) and (Wisconsin 110, Northwestern 94, Feb. 21, 1967). For Non-Conference game-202 (Wis. 120, SMU 82, Dec. 9, 1967).

Most field goals scored-48, by Wisconsin (vs. Gonzaga, Dec. 17, 1963) and (vs. SMU, Dec. 9, 1967). For Big Ten game-45, by Ohio State (vs. Wisconsin, Feb. 8, 1960. and again on January 4, 1964). For Wisconsin—43 (vs. Illinois, February 19, 1962).

Most field goals scored, both teams, single game-85 (Wisconsin 43, Illinois 42, February 19, 1962).

Most free throws scored-40, by Wisconsin vs. Minnesota, Jan. 12, 1953.

Most free throws attempted - 48 by Wis. vs. Minnesota, Jan. 12, 1953.

Best Free Throw Percentage by Both Teams-1,000 (Purdue made 25 of 25 free

throws and Wisconsin made 22 of 22 on February 7, 1976).

Best field goal shooting average — .625 by Wisconsin (vs. Michigan State, January 20, 1973). For Opponent -. 644 by Northwestern (vs. Wisconsin 29 of 45 attempts, January 3, 1980). 1967).

Most personal fouls by one team -39 by Marquette vs. Wisconsin, Dec. 4, 1949. For Big Ten game-35 by Purdue, Jan. 5, 1952; for Wisconsin 33 vs. Notre Dame, December 4, 1965; for Wisconsin in Big Ten game, 30 vs. Illinois, January 1, 1951, and vs. Illinois, January 19, 1974.

Individual Records—Single Game

Most points scored-50, by Terry Dischinger, Purdue (17 FG, 16 FT), Jan. 27, 1962. For Wisconsin—42 by Ken Barnes, Wisconsin, vs. Indiana, March 8, 1965 (15 FG, 2

Most field goals scored—17, by Terry Dischinger, Purdue (vs. Wisconsin), January 27, 1962. For Wisconsin player — 16, by Bob Litzow (vs. Indiana), February 10, 1958.

Most Free Throws Scored-17, by Dale Koehler, Wisconsin vs. Loyola (III.), December 6, 1975; For Big Ten game-16, by Terry Dischinger, Purdue vs. Wisconsin, January 27, 1962.

Most Free Throws Attempted-23, by Dale Koehler, Wisconsin vs. Loyola (III.), December 6, 1975; (made 17) For Big Ten game-20, by Don Nelson, lowa vs.

Wisconsin, January 4, 1960 (made 14).

Best field goal percentage-1.000 by Joe Chrnelich vs. Loyola (8 of 8 attempts), December 9, 1978; For Big Ten game - . 923 by Albert Henry vs. Minnesota (12 of 13 attempts), January 13, 1970. For Opponent -. 929 by Quinn Buckner, Indiana vs. Wisconsin (13 of 14 attempts), January 20, 1975.

Best free throw percentage-1.000 by Clarence Sherrod, Wisconsin vs. Ohio State, (12 of 12 attempts) Feb. 24, 1970; 1.000 by Claude Gregory, Wisconsin vs.

Northwestern (10 of 10 attempts), Jan. 11, 1979.

## WISCONSIN SINGLE GAME SUPERLATIVES

#### MOST FIELD GOALS

- 16 Bob Litzow vs. Indiana 2/10/58
- 15 Ken Barnes vs. Indiana 3/8/65
- 15 Joe Franklin vs. Michigan 1/6/68
- 15 Joe Franklin vs. Mich. State 1/16/68
- 15 Clarence Sherrod vs. Eastern III. 12/1/70
- 15 Dale Koehler vs. lowa 2/1/75
- 15 Dale Koehler vs. Michigan 2/2/76

#### MOST FIELD GOAL ATTEMPTS

- 37 Don Rehfeldt vs. Iowa 2/28/49
- 32 Don Rehfeldt vs. Iowa 2/18/50
- 32 Bob Litzow vs. Indiana 2/10/58
- 31 Don Rehfeldt vs. UCLA 12/23/48
- 30 Bob Litzow vs. Ohio State 1/21/56

## BEST FIELD GOAL PERCENTAGE (10 + Att.)

.923 Al Henry vs. Minnesota (12–13) 1/13/70 .900 Larry Petty vs. Illinois (9-10) 1/18/79 .875 Leon Howard vs. Mich. St. (14–16)

1/20/73

.846 Walter Holt vs. Rice (11–13) 12/16/57 .846 Wes Matthews vs. Morgan St. (11–13) 12/23/79

#### MOST REBOUNDS

30 Paul Morrow vs. Purdue 1/3/53

27 Joe Franklin vs. Purdue 3/2/68

26 Mark Zubor vs. Gonzaga 12/17/63

25 Joe Chrnelich vs. St. Mary (CA) 12/2/76

23 Curt Mueller vs. Northwestern 3/3/56

23 Jack Brens vs. St. John 1/26/63

23 Ken Barnes vs. Indiana 3/8/65

23 Joe Franklin vs. Illinois 12/19/66

#### MOST ASSISTS

13 Wes Matthews vs. Army 12/30/79

11 Dick Cable vs. California 12/20/52

11 Jim Smith vs. Northwestern 2/19/77

11 Joe Chrnelich vs. Canisius 12/3/77

11 Wes Matthews vs. Northwestern 2/24/79

#### MOST POINTS

195 Wes Matthews

42 Ken Barnes vs. Indiana 3/8/65

38 Joe Franklin vs. Michigan State 1/16/68

38 Dale Koehler vs. lowa 2/1/75

37 Chuck Nagle vs. Michigan 3/4/67

36 Dale Koehler vs. Michigan 2/2/76

#### MOST FREE THROWS

17 Dale Koehler vs. Loyola (Chi.) 12/6/75

15 Paul Morrow vs. Michigan 2/21/53

15 Bill Pearson vs. Northwestern 2/18/78

14 Clarence Sherrod vs. Tulane 12/19/70

13 Joe Franklin vs. Michigan 1/10/67

13 Leon Howard vs. Illinois 2/10/73

#### MOST FREE THROW ATTEMPTS

24 Paul Morrow vs. Michigan 2/21/53

23 Dale Koehler vs. Loyola (Chi.) 12/6/75

19 Joe Franklin vs. Michigan 1/10/67

18 Joe Franklin vs. Northwestern 3/9/68

17 Ron Jackson vs. lowa 1/6/62

17 Jack Brens vs. Indiana 2/12/62

17 Ken Siebel vs. Indiana 2/12/62

17 Leon Howard vs. Illinois 2/10/73

## BEST FREE THROW PERCENTAGE (10 + Att.)

1.000 Dick Miller vs. Illinois (12-12) 1/9/56

1.000 Clarence Sherrod vs. Ohio St. (12–12) 2/24/70

1.000 Clarence Sherrod vs. Illinois (11-11) 2/23/71

1.000 Leon Howard vs. lowa (11-11) 2/27/71

1.000 Clarence Sherrod vs. Minnesota (11–11) 3/4/71

1.000 Wes Matthews vs. Cleveland St. (11–11) 12/22/79

## WISCONSIN SINGLE SEASON SUPERLATIVES

GAMES PLAYED		BIG	TEN	
29 Joe Chrnelich	1979-80	135	Dale Koehler	1975-76
29 Larry Petty	1979-80	131	Clarence Sherrod	1970-71
29 Claude Gregory	1979-80	130	Wes Matthews	1978-79
29 Keith Mitchell	1979-80	122	Chuck Nagle	1966-67
28 Wes Matthews	1979-80	122	Joe Franklin	1967-68
GAMES STARTED		МО	ST FIELD GOAL ATT	EMPTS
29 Joe Chrnelich	1979-80	519	Clarence Sherrod	1970-71
28 Claude Gregory	1979-80	505	Don Rehfeldt	1949-50
27 Bob Falk	1976-77	468	Bob Litzow	1956-57
27 Arnold Gaines	1976-77	438	Clarence Sherrod	1969-70
27 James Gregory	1976-77	437	Dale Koehler	1975-76
27 Joe Chrnelich	1977-78			
27 Larry Petty	1978-79	BIG	TEN	
27 Wes Matthews	1978-79	330	Clarence Sherrod	1970-71
		318	Dale Koehler	1975-76
MOST FIELD GOALS		303	Bob Litzow	1956-57
211 Clarence Sherrod	1970-71	292	Bob Litzow	1957-58
211 Wes Matthews	1979-80	287	Chuck Nagle	1966-67
202 Joe Franklin	1967-68			
197 Claude Gregory	1979-80			

1978-79

BEST FIELD GOAL PER	RCENTAGE	MOST PERSONAL FOULS				
(200 + Att.)		106 Claude Gregory	1979-80			
.537 Joe Chrnelich	1976-77	98 Jim Clinton	1950-51			
.535 Joe Chrnelich	1979-80	97 Claude Gregory	1978-79			
.520 Larry Petty	1978-79	97 Larry Petty	1979-80			
.5121 Wes Matthews		95 Joe Chrnelich				
	1979-80	95 Jue Gill Helich	1978-79			
.5118 Bill Pearson	1977-78	DIO TEN				
		BIG TEN				
BIG TEN (100 + Att.)		79 Paul Morrow	1952-53			
.577 Al Rudd	1975-76	75 Tony Stracka	1952-53			
.538 Joe Chrnelich	1979-80	71 Claude Gregory	1979-80			
.530 Al Henry	1969-70	68 Joe Chrnelich	1978-79			
.519 Larry Petty	1978-79	67 Bill Pearson	1977-78			
.516 Kerry Hughes	1972-73					
enter sensitive	water that	MOST ASSISTS				
MOST FREE THROWS		118 Wes Matthews	1979-80			
168 Clarence Sherrod	1969-70	106 Wes Matthews	1978-79			
148 Clarence Sherrod		99 Marshall Markham				
	1970-71		1950-51			
145 Dick Miller	1955-56	96 Arnold Gaines	1978-79			
140 Joe Franklin	1967-68	93 Bob Falk	1976-77			
140 Claude Gregory	1979-80	1848				
		BIG TEN				
BIG TEN		83 Marshall Markham	1950-51			
115 Clarence Sherrod	1969-70	72 Wes Matthews	1978-79			
98 Joe Franklin	1967-68	64 Arnold Gaines	1977-78			
96 Dick Miller	1955-56	63 Arnold Gaines	1978-79			
91 Paul Morrow	1952-53	60 Arnold Gaines	1976-77			
90 Dale Koehler	1975-76	oo minala aamaa	1010 11			
50 Bule Reemer	1010 10	MOST STEALS				
MOST FREE THROW A	TTEMPTS	53 Wes Matthews	1079 70			
210 Joe Franklin		45 Claude Gregory	1978-79			
	1967-68		1978-79			
202 Clarence Sherrod	1969-70	42 Wes Matthews	1979-80			
200 Clarence Sherrod	1970-71	29 Arnold Gaines	1978-79			
192 James Johnson	1968-69	28 Arnold Gaines	1977-78			
189 Claude Gregory	1979-80					
		BIG TEN				
BIG TEN		30 Wes Matthews	1978-79			
146 Joe Franklin	1967-68	29 Claude Gregory	1978-79			
136 Paul Morrow	1952-53	24 Arnold Gaines	1977-78			
136 Clarence Sherrod	1969-70	23 Wes Matthews	1979-80			
116 Dick Miller	1955-56	22 Joe Chrnelich	1977-78			
116 Clarence Sherrod	1970-71					
TO SIGNOTION STITLING	1010 11	MOST POINTS				
BEST FREE THROW P	FRCENTAGE	570 Clarence Sherrod	1970-71			
(100 + Att.)	LITOLITIAGE	549 Wes Matthews				
	4070 00		1979-80			
.888 Wes Matthews	1979-80	544 Joe Franklin	1967-68			
.832 Clarence Sherrod	1969-70	538 Clarence Sherrod	1969-70			
.801 Dick Miller	1955-56	534 Claude Gregory	1979-80			
.798 Dick Miller	1954-55					
.792 Lee Oler	1971-72	BIG TEN				
		360 Dale Koehler	1975-76			
BIG TEN (75 + Att.)		347 Clarence Sherrod	1969-70			
.863 Wes Matthews	1979-80	345 Clarence Sherrod	1970-71			
.853 Bill Pearson	1977-78	342 Joe Franklin	1967-68			
.846 Clarence Sherrod	1969-70	338 Wes Matthews	1978-79			
		JJO WES MALLIEWS	1910-19			
.828 Dick Miller	1955-56					
.813 Walter Holt	1957-58					

MOST REBOUNDS		BIG TEN	
344 Jim Clinton	1950-51	222 Jim Clinton	1950-51
334 Joe Franklin	1967-68	194 Joe Franklin	1967-68
306 Jack Brens	1962-63	191 Joe Franklin	1966-67
301 Kim Hughes	1972-73	177 Jack Brens	1962-63
290 Paul Morrow	1951-52	176 Dale Koehler	1975-76

200 Tuurimonon		Tro Balo Roomer	ske lie er re
WI	SCONSIN CAREE	R SUPERLATIVES	
GAMES PLAYED 109 Joe Chrnelich 103 Arnold Gaines 103 Bill Pearson 83 Larry Petty 83 Claude Gregory	SCONOIN CARLE	IN OUT ENEATIVEO	
GAMES PLAYED		BIG TEN (300 + Att.)	
109 Joe Chrnelich	1976-80	.509 Al Henry .502 Joe Chrnelich	1967-70
103 Arnold Gaines	1976-80	.502 Joe Chrnelich	1976-80
103 Bill Pearson	1974-78	.488 Kerry Hughes	1971-74
83 Larry Petty	1977-80	.4703 Lee Öler	1969-72
83 Claude Gregory	1977-80	.4698 Kim Hughes	1971-74
GAMES STARTED		MOST FREE THROWS	
08 Joe Chrnelich	1976-80	408 Clarence Sherrod	1968-71
75 Arnold Gaines	1976-80	316 Dick Cable	1951-55
72 Larry Petty	1977-80	307 Paul Morrow	1951-54
71 Dale Koehler	1972-76	301 James Johnson	1966-69
64 Wes Matthews	1976-80 1976-80 1977-80 1972-76 1977-80	408 Clarence Sherrod 316 Dick Cable 307 Paul Morrow 301 James Johnson 299 Leon Howard	1970-73
MOST FIELD GOALS		BIG TEN	
500 Clarence Sherrod	1968-71	254 Clarence Sherrod	1968-71
189 Wes Matthews	1977-80	230 Dick Cable 224 Paul Morrow	1951-55
478 Dale Koehler	1972-76	224 Paul Morrow	1951-54
165 Joe Chrnelich	1976-80	196 Ken Siebel	1960-63
159 Joe Franklin	1968-71 1977-80 1972-76 1976-80 1965-68	191 Joe Franklin	1965-68
BIG TEN		MOST FREE THROW	ATTEMPTS
316 Clarence Sherrod	1968-71	522 Clarence Sherrod	1968-71
306 Dale Koehler	1968-71 1972-76	476 Joe Franklin	1965-68
306 Dale Koehler 300 Claude Gregory 299 Joe Chrnelich 290 Dick Cable	1977-80	449 Paul Morrow	1951-54
299 Ine Chrnelich	1976-80	429 James Johnson	1966-69
200 Dick Cable	1051-55	423 Dick Cable	1951-55
		476 Joe Franklin 449 Paul Morrow 429 James Johnson 423 Dick Cable 423 Leon Howard	1970-73
MOST FIELD GOAL A 1230 Clarence Sherrod		BIG TEN	
1230 Clarence Sherrou	1968-71	325 Clarence Sherrod	1069_71
1218 Bob Litzow 1082 Dick Cable 1054 Claude Gregory 1028 Dale Koehler	1900-08	312 Diek Cable	1061 55
1062 DICK GADIE	1931-33	312 Dick Cable	1005 60
1054 Claude Gregory	1977-80	305 Joe Franklin 285 Ken Siebel	1900-08
1028 Dale Koehler	19/2-/6	272 Leon Howard	1960-63
BIG TEN	1055 50	BEST FREE THROW	
846 BOD LITZOW	1955-58	(200 + A++)	LACENTAC
787 DICK CADIE	1951-55	017 Was Matthews	1077 00
7846 Bob Litzow 787 Dick Cable 776 Clarence Sherrod 723 Claude Gregory 670 Dale Koehler	1968-71	(200 + Att.) .817 Wes Matthews	19/7-80
723 Claude Gregory	1977-80	.804 Mike Carlin .801 Dick Miller .785 Lee Oler	1965-68
670 Dale Koehler	1972-76	.801 DICK Miller	1953-56
		.785 Lee Oler .782 Clarence Sherrod	1969-72 1968-71
(500 + Att.)			
.512 Joe Chrnelich	1976-80	BIG TEN (150 + Att.)	1050 50
.477 Wes Matthews	1977-80	.824 DICK Miller	1953-56
.474 Kim Hughes	1971-74	.823 Wes Matthews	1977-80
		700 Claranca Charrad	1060 71
.467 Kerry Hughes	1971-74	.762 Clarence Sherrou	1900-71
<b>BEST FIELD GOAL PI</b> (500 + Att.) 512 Joe Chrnelich 477 Wes Matthews 474 Kim Hughes 467 Kerry Hughes 465 Dale Koehler	1976-80 1977-80 1971-74 1971-74 1972-76	.824 Dick Miller .823 Wes Matthews .782 Clarence Sherrod .766 Bill Pearson .756 Chuck Nagle	1974-78

MOST PERSONAL F	OULS	BIG TEN	
341 Joe Chrnelich	1976-80	62 Claude Gregory	1977-80
287 Bill Pearson	1974-78	61 Wes Matthews	1977-80
282 Claude Gregory	1977-80	52 Joe Chrnelich	1976-80
270 Larry Petty	1977-80	49 Arnold Gaines	1976-80
263 Paul Morrow	1951-54	25 Dan Hastings	1977-80
263 Arnold Gaines	1976-80	25 Dail Hastings	1977-00
200 / iiiiola daiiioo	1370 00	MOST POINTS	
BIG TEN		1408 Clarence Sherrod	1000 71
236 Joe Chrnelich	1976-80	1251 Wes Matthews	1968-71
205 Bill Pearson	1974-78		1977-80
202 Arnold Gaines	1976-80	1215 Joe Franklin	1965-68
187 Claude Gregory	1970-80	1200 Dale Koehler	1972-76
186 Paul Morrow	1977-60	1195 Claude Gregory	1977-80
100 Faul Mollow	1951-54	DIO TEN	
MOST ASSISTS		BIG TEN	
290 Arnold Gaines	1076 00	886 Clarence Sherrod	1968-71
255 Wes Matthews	1976-80	810 Dick Cable	1951-55
	1977-80	783 Claude Gregory	1977-80
195 Bob Falk	1974-77	778 Dale Koehler	1972-76
194 James Smith	1975-78	759 Joe Chrnelich	1976-80
191 Joe Chrnelich	1976-80		
DIO TEN		MOST REBOUNDS	
BIG TEN	70.2202.000	858 Joe Franklin	1965-68
202 Arnold Gaines	1976-80	841 Joe Chrnelich	1976-80
131 Wes Matthews	1977-80	806 Kim Hughes	1971-74
122 James Smith	1975–78	680 Dale Koehler	1972-76
112 Bob Falk	1974-77	655 Claude Gregory	1977-80
108 Joe Chrnelich	1976-80		
		BIG TEN	
MOST STEALS		539 Joe Chrnelich	1976-80
113 Wes Matthews	1977-80	526 Joe Franklin	1965-68
94 Claude Gregory	1977-80	471 Kim Hughes	1971-74
75 Joe Chrnelich	1976-80	440 Claude Gregory	1977-80
62 Arnold Gaines	1976-80	438 Dale Koehler	1972-76
43 Dan Hastings	1977-80		181 11 184

## WISCONSIN TEAM SINGLE GAME SUPERLATIVES

## **MOST FIELD GOALS**

48 vs. Gonzaga 12/17/63

48 vs. Southern Methodist 12/9/67

44 vs. West Virginia 12/18/65

44 vs. Illinois 3/11/67

44 vs. Eastern Illinois 12/1/70

## MOST FIELD GOAL ATTEMPTS

113 vs. Michigan State 1/6/64

111 vs. Michigan Tech 12/5/70

102 vs. South Dakota 12/9/72

99 vs. Northern Michigan 12/11/71

97 vs. West Virginia 12/18/65

## **BEST FIELD GOAL PERCENTAGE**

.744 vs. Army (32-43) 12/30/79

.625 vs. Michigan State (40-64) 1/20/73

.620 vs. Northwestern (31-50) 1/11/79

.613 vs. Utah (38-62) 12/28/62

.613 vs. Bowling Green (38-62) 12/24/64

## MOST FREE THROWS

41 vs. Illinois 1/1/55

40 vs. Minnesota 1/12/53

37 vs. Michigan 2/21/53

34 vs. Arizona 12/30/66

33 vs. Illinois 2/19/55

33 vs. lowa 1/6/62

33 vs. Indiana 2/12/62

## MOST FREE THROW ATTEMPTS

61 vs. Michigan 2/21/53

54 vs. Illinois 1/1/55

50 vs. Indiana 2/12/62

48 vs. Minnesota 1/12/53

48 vs. Michigan State 3/9/53

## **BEST FREE THROW PERCENTAGE**

1.000 vs. Purdue (22-22) 2/7/76

.950 vs. Michigan State (19-20) 2/27/65

.947 vs. Michigan State (18-19) 2/19/66

.941 vs. Ohio University (16-17) 12/15/70

.935 vs. Michigan State (29-31) 3/1/54

## MOST REBOUNDS

79 vs. Michigan Tech 12/5/70

74 vs. South Dakota 12/9/72

74 vs. Washington (St. Louis) 12/11/61

74 vs. Gonzaga 12/17/63

74 vs. Iowa 2/6/-71

74 vs. DePauw 12/15/73

## MOST POINTS

120 vs. Southern Methodist 12/9/67

115 vs. Gonzaga 12/17/63

114 vs. Michigan Tech 12/5/70

113 vs. lowa 2/9/74

110 vs. Northwestern 2/21/67

## WISCONSIN TEAM SINGLE SEASON SUPERLATIVES

## MOST FIELD GOALS

793 in 1961-62

792 in 1970-71

783 in 1975-76

783 in 1979-80

780 in 1963-64

## **BIG TEN**

535 in 1975-76

519 in 1974-75

506 in 1976-77

495 in 1978-79 487 in 1977-78

## MOST FIELD GOAL ATTEMPTS

1915 in 1963-64

1831 in 1970-71

1818 in 1974-75

1812 in 1961-62

1808 in 1975-76

## **BIG TEN**

1258 in 1975-76

1253 in 1974-75

1231 in 1952-53

1184 in 1976-77

1154 in 1963-64

## **BEST FIELD GOAL PERCENTAGE**

.470 in 1979-80

.456 in 1973-74

.445 in 1967-68

.4401 in 1962-63

.4398 in 1978-79

## **BIG TEN**

.473 in 1973-74

451 in 1972-73 .447 in 1971-72

.446 in 1965-66

.444 in 1978-79

## MOST FREE THROWS

495 in 1954-55

486 in 1953-54

473 in 1952-53

463 in 1970-71

457 in 1966-67

457 in 1979-80

## **BIG TEN**

378 in 1952-53

345 in 1954-55

324 in 1953-54

291 in 1966-67

291 in 1977-78

## MOST FREE THROW ATTEMPTS

717 in 1952-53

695 in 1953-54

693 in 1954-55

666 in 1961-62

658 in 1966-67 658 in 1970-71

## BIG TEN

565 in 1952-53

479 in 1954-55

456 in 1953-54

419 in 1977-78

418 in 1955-56

## **BEST FREE THROW PERCENTAGE**

.718 in 1975-76

.716 in 1979-80

714 in 1954-55

.7044 in 1969-70

.7036 in 1970-71

## BIG TEN

.738 in 1973-74

.736 in 1969-70

.722 in 1954-55

.716 in 1979-80

.715 in 1966-67

## MOST REBOUNDS

1268 in 1970-71

1245 in 1972-73

1207 in 1966-67

1196 in 1962-63

1177 in 1961-62

## BIG TEN

776 in 1975-76

775 in 1974-75

741 in 1976-77

722 in 1970-71 714 in 1962-63

BEST REBOUND AVERAGE	BIG TEN
52.8 in 1970-71	84.8 in 1966-67
51.9 in 1972-73	84.1 in 1970-71
50.3 in 1966-67	83.6 in 1961-62
50.0 in 1950-51	81.6 in 1969-70
49.8 in 1962–63	78.6 in 1963–64
BIG TEN	BEST DEFENSIVE SCORING AVERAGE
51.6 in 1970-71	52.6 in 1949-50
51.0 in 1962-63	56.9 in 1950-51
50.1 in 1966-67	60.0 in 1951-52
48.8 in 1961-62	61.9 in 1952-53
47.5 in 1963–64	63.3 in 1953–54
MOST POINTS	BIG TEN
2047 in 1970-71	55.0 in 1949-50
2032 in 1961-62	57.4 in 1950-51
2023 in 1979-80	60.3 in 1951-52
1997 in 1975-76	62.4 in 1952-53
1967 in 1963–64	65.3 in 1979–80
BIG TEN	BEST DEFENSIVE REBOUND AVERAGE
1338 in 1975-76	31.8 in 1979-80
1265 in 1977-78	33.5 in 1954-55
1264 in 1976-77	36.8 in 1978-79
1260 in 1974-75	37.4 in 1977-78
1237 in 1978–79	38.1 in 1973-74
BEST OFFENSIVE SCORING AVERAGE	BIG TEN
86.3 in 1970–71	31.9 in 1979-80
84.7 in 1961–62	33.6 in 1978-79
81.9 in 1963–64	35.1 in 1954-55

## MISCELLANEOUS RECORDS

36.7 in 1977-78

37.1 in 1973-74

#### TEAM

81.8 in 1966-67

80.1 in 1967-68

MOST CONSECUTIVE FREE THROWS SINGLE GAME—23 vs. Michigan State 3/1/54
MOST ASSISTS SINGLE GAME—33 vs. Northwestern 3/7/53
MOST FOULS COMMITTED SINGLE GAME—33 vs. Notre Dame 12/4/65
LARGEST MARGIN OF VICTORY—70 vs. Beloit (80–10) 1/7/05
LARGEST MARGIN OF DEFEAT—53 vs. Indiana (114–61) 1/31/76
LONGEST WINNING STREAK—29 games (15–0 in 1911–12 and first 14 in 1912–13)
LONGEST WINNING STREAK AT HOME—32 games (March 8, 1911 to January 8, 1915)
LONGEST LOSING STREAK—14 games (January 8, 1976 to February 26, 1976)
LARGEST ATTENDANCE SINGLE GAME—23,266 at Lexington, KY 11/27/76 (vs. Kentucky)
LARGEST HOME ATTENDANCE—14,000 vs. Pittsburgh 3/22/41 (equalled five other times)
LARGEST HOME SEASON ATTENDANCE—150,000 in 1948–49 (12 games)
LARGEST TOTAL SEASON ATTENDANCE—257,820 in 1978–79 (27 games)

#### INDIVIDUAL

BEST SCORING AVERAGE ENTIRE CAREER—19.6 by Clarence Sherrod 1968–71
BEST SCORING AVERAGE BIG TEN CAREER—21.1 by Clarence Sherrod 1968–71
BEST SCORING AVERAGE SINGLE SEASON—23.8 by Clarence Sherrod 1970–71
BEST SCORING AVERAGE BIG TEN SEASON—24.8 by Clarence Sherrod 1970–71
CONSECUTIVE FREE THROWS (ANY GAMES)—35 by Wes Matthews 12/12/79–1/5/80
CONSECUTIVE FREE THROWS (BIG TEN)—29 by Dick Miller 1955–56
CONSECUTIVE FREE THROWS START OF CAREER—14 by Martin Gharrity 1959–60

CONSECUTIVE FREE THROWS START OF CAREER—14 by Martin Gharrity 1939-0

## WISCONSIN'S ALL-AMERICAN PLAYERS



1905 Chris Steinmetz



1916 George Levis, forward



1930 Harold (Bud) Foster, guard



1941 Gene Englund, forward



1942 John Kotz, forward



1950 Don Rehfeldt, center

## WISCONSIN AWARDS

## WISCONSIN ALL-**CONFERENCE PLAYERS**

1907—Charles Scribner, forward\* 1907-Arthur Frank, guard\*

1908-Hugh Harper, guard\*

1908-Helfner Swenholt, forward\*

1911-Wallie Scoville, quard

1912-Wallie Scoville, quard 1912-Otto Stangel, forward

1913-John Van Riper, quard\*

1913-Gene Van Ghent, center\*

1913-Carl Harper, quard\*

1913-Allen Johnson, forward\*

1914-Gene Van Ghent, center\*

1914—Carl Harper, guard\*

1915-George Levis, forward

1916-George Levis, forward 1916-William Chandler, center

1916-Harold Olson, quard

1917-William Chandler, center

1917—Harold Olson, guard

1917-Paul Meyers, guard

1923-Gus Tebell, quard

1923-Rollie Williams, quard 1924-Marshall Diebold, guard

1925-Marshall Diebold, guard

1928-George Hotchkiss, quard

1929-Harold E. Foster, center\*

1929-Ed Chmielewski, quard\* 1930-Harold E. Foster, center\*

1930-Ed Chmielewski, guard

1934-Rolf "Chub" Poser, guard

1935-Rolf "Chub" Poser, guard

1935-Gil McDonald, guard

1938-Hod Powell, forward

1940-Gene Englund, center 1941-Gene Englund, center

1941-John Kotz, forward

1942-John Kotz, forward

1943-Ray Patterson, center (2nd)

1944—Ray Patterson, center (2nd) 1944—Russ Wendland, guard (2nd)

1946—Bobby Cook, forward (hm)

1947-Glen Selbo, guard

1947-Walt Lautenbach, guard

1947-Bob Cook, forward

1948-Bob Cook, forward

1949-Don Rehfeldt, center 1950-Don Rehfeldt, center

1951—Ab Nicholas, guard

1952—Ab Nicholas, guard

1954-Paul Morrow, center

1968-Joe Franklin, forward

+ Sophomores when named.

\*Also All-Western choice.

## Osman "Oz" Fox Memorial Trophy Most Valuable Player (Gyro Club)

1941-Gene Englund, center\*

1942-John Kotz, forward\*

1943-Bob Sullivan, forward 1944-Ray Patterson, center

1945-Ray Patterson, center

1946-Robert Cook, forward

1947-Glen Selbo, guard\*

1948-Robert Cook, forward

1949-Don Rehfeldt, center

1950-Don Rehfeldt, center\*

1951-Ab Nicholas, guard

1952-Ab Nicholas, guard 1953-Charles Siefert, quard

1954-Paul Morrow, center

1955-Richard Cable, forward

1956-Dick Miller, guard

1957—Bob Litzow, forward

1958-Walter Holt, quard

1959-Bob Barneson, forward 1960-Fred Clow, center

1961-Ken Siebel, forward\*

1962-Ken Siebel, forward

1963-Ken Siebel, forward

1964-Ken Gustafson, forward+

1965-Jim Bohen, quard

1966-Paul Morenz, guard 1967-Joe Franklin, forward

1968-Joe Franklin, forward

1969—James Johnson, forward

1970-Albert Henry, center 1971-Glen Richaels, center

1972-Leon Howard, forward

1973-Leon Howard, forward and Kim Hughes, center

1974-Gary Anderson, guard and Kim Hughes, center

1975-Dale Koehler, forward

1976-Dale Koehler, forward

1977-Bob Falk, quard

1978-Arnold Gaines, guard

1979—Wes Matthews, guard 1980—Joe Chrnelich, forward

## All Conference Academic

1967-Chuck Nagle

1970—Clarence Sherrod

1972-Lee Oler

1974-Gary Anderson

1978—Bill Pearson

Condman	Dunthaus	Dehaunding	Tanaha
Goodman	promers	Rebounding	iroonv

1966—Joe Franklin, forward	235
1967—Joe Franklin, forward	289
1968—Joe Franklin, forward	334
1969—James Johnson, forward	210
1970—Al Henry, center	265
1971—Glen Richgels, center	254
1972—Kim Hughes, center	239
1973—Kim Hughes, center	301
1974—Kim Hughes, center	266
1975—Dale Koehler, forward-center	213
1976—Dale Koehler, forward	263
1977—James Gregory, forward	268
1978—Joe Chrnelich, forward	182
1979—Claude Gregory, forward	236
1980—Claude Gregory, forward	254

#### Jimmy Demetral Free Throw Trophy

Jimmy Demetral Free	Throw Trophy
1965—Ken Barnes, forward	.738 (62 of 84)
1966—Mike Carlin, guard	.778 (70 of 90)
1967—Mike Carlin, guard	.852 (46 of 54)
1968—Mike Carlin, guard	.800 (56 of 70)
1969—Chuck Nagle, forward	.841 (53 of 63)
1970—Clarence Sherrod, guard	.832 (168 of 202*)
1971—Lee Oler, guard	.831 (49 of 59)
1972-Lee Oler, guard	.792 (84 of 106)
1973—Kerry Hughes, forward	.773 (51 of 66)
1974-Marcus McCoy, forward	.837 (41 of 49)
1975-Bruce McCauley, guard	.784 (98 of 125)
1976-Bill Pearson, forward	.833 (45 of 54)
1977—James Gregory, forward	.698 (97 of 139)
1978—Bill Pearson, forward	.779 (64 of 75)
1979-Wes Matthews, guard	.784 (109 of 139)
1980-Wes Matthews, guard	.888 (127 of 143)

## Ed Schmitz Freshman Achievement Award

1966—Tom Mitchell, guard	
1967—Dave Zink, forward	
1968-Jim DeCremer, center	
1969-Lee Oler, forward-center	eı
1970-Leon Howard, forward	
1971-Gary Anderson, guard	
1972—Tim Paterick, guard	
1973—Dale Koehler, forward	
1974—Pete Brey, forward	
1975—Bill Pearson, forward	
1976-Mark Newburg, center	
1977-Joe Chrnelich, forward	
1978-Claude Gregory, forwar	rc
1979—James Smith, forward	
1980-Greg Dandridge, guard	1

<sup>\*</sup>Also Won Big Ten Trophy

## LEADING WISCONSIN SCORERS OF LAST 35 YEARS

	All	Big
	Games	Ten
1946—Bob Cook	289	169*
1947—Bob Cook	323	187*
1948—Bob Cook	235	146*
1949—Don Rehfeldt	381	229*
1950—Don Rehfeldt	436	265*
1951—Ab Nicholas 1952—Ab Nicholas	366	266
1952—Ab Nicholas	361	235
1953—Paul Morrow	352	275**
1954—Dick Cable	301	203
1955—Dick Cable	442	257
1956—Dick Miller	429	290
1957—Bob Litzow 1958—Bob Litzow	355	239
	324	209
1959—Bob Barneson	259	158
1960—Marty Gharrity	312	167
1960—Tom Hughbanks	312	189
1961—Tom Hughbanks	301	172
1962—Ken Siebel	392	282
1963—Jack Brens	425	245
1964—Ken Gustafson	359	174
1965—Mark Zubor	345	206
1966—Ken Gustafson	333	185
1967—Chuck Nagle	463	304
1968—Joe Franklin	544	342
1969—James Johnson	462	255
1970—Clarence Sherrod	538	347
1971—Clarence Sherrod	570	345
1972—Leon Howard	378	242
1973—Leon Howard	431	263
1974—Kim Hughes	367	201
1974—Gary Anderson 1975—Bruce McCauley	325	214
1975—Bruce McCauley	418	300
1976—Dale Koehler	505	360
1977—James Gregory	429	312
1978—Arnold Gaines	294	260
1979—Wes Matthews	499	338
1980—Wes Matthews	549	316
1980—Claude Gregory	534	319

<sup>\*12</sup> games \*\*18 games

## WISCONSIN INVITATIONAL ALL-TOURNAMENT TEAMS

1978—Wesley Matthews, g, Wisconsin Jim Glass, g, St. Louis University Claude Gregory, f, Wisconsin Mark Rohde, f, St. Louis University Larry Downing, f, Robert Morris 1979—Wesley Matthews, g, Wisconsin Ernie Hill, g, Oklahoma City Claude Gregory, f, Wisconsin Jim Smith, c, East Tennessee State Larry Petty, c, Wisconsin

## ALL-TIME CONFERENCE STANDINGS 1905 through 1980

	Won	Lost	Pct.	Years	Games
Purdue	544	415	.567	75	959
Indiana	521	404	.563	73a	925
Illinois	543	433	.556	75	976
Ohio State	461	427	.519	68b	888
Michigan	427	413	.508	63c	840
Minnesota	*490	*477	.507	73	967
lowa	434	449	.492	68d	883
Wisconsin	473	501	.486	75	974
Michigan State	217	231	.484	29e	448
Northwestern	347	579	.374	72f	926
Chicago	168	296	.362	40g	464
Totals:	4,625	4,625	.500	75	

a-Missed 1906-07 season

## Big Ten Playoff Games (not included in above totals):

1908—Chicago 18, Wisconsin 16 (played at Wisconsin, 1,500 att.)

1968—Ohio State 85, Iowa 81 (played at Purdue, 4,812 att.)

1974—Michigan 75, Indiana 67 (played at Illinois, 15,109 att.)

# BIG TEN PAST CHAMPIONS (MODERN ERA, 1939-40 to Present)

1939-40—Purdue (16-4, BT 10-2) 1940-41—Wisconsin (20-3, BT 11-1)	1962-63—Ohio State (20-4, BT 11-3)
1941–42—Illinois (18–5, BT 13–2)	1963–64—Michigan (23–5, BT 11–3) and Ohio State (16–8, BT 11–3)
1942-43Illinois (17-1, BT 12-0)	1964-65-Michigan (24-4, BT 13-1)
1943-44—Ohio State (14-7, BT 10-2)	1965-66-Michigan (18-8, BT 11-3)
1944–45—lowa (17–1, BT 11–1)	1966-67—Indiana (18-8, BT 10-4)
1945–46—Ohio State (16–5, BT 10–2)	1967-68—Ohio State (21-8, BT 10-4) and
1946–47—Wisconsin (16–6, BT 9–3)	lowa (16–9, BT 10–4)
1947–48 — Michigan (15–5, BT 10–2)	1968-69—Purdue (23-5, BT 13-1)
1948–49—Illinois (21–4, BT 10–2)	1969-70—Iowa (20-6, BT 14-0)
1949–50—Ohio State (22–4, BT 11–1)	1970-71—Ohio State (20-6, BT 13-1)
1950–51—Illinois (22–5, BT 13–1)	1971-72—Minnesota (18-7, BT 11-3)
1951–52—Illinois (22–4, BT 12–2)	1972-73—Indiana (22-6, BT 11-3)
1952–53—Indiana (23–3, BT 17–1)	1973-74—Michigan (22-5, BT 12-2) and
1953–54—Indiana (20–4, BT 12–2)	Indiana (23–5, BT 12–2)
1954–55—lowa (19–7, BT 11–3)	1974-75—Indiana (31-1, BT 18-0)
1955–56—lowa (20–6, BT 13–1)	1975-76—Indiana (32-0, BT 18-0)
1956–57—Indiana (14–8, BT 10–4)	1976-77—Michigan (24-3, BT 16-2)
1957–58—Indiana (13–11, BT 10–4)	1977-78-Michigan State (24-4, BT 15-3)
1958–59 — Michigan State (19–4, BT 12–2)	1978–79—Michigan State (26–6, BT 13–5)
1959-60—Ohio State (25-3, BT 13-1)	Purdue (27–8, BT 13–5) and
1960-61—Ohio State (27-1, BT 14-0)	Iowa (20–8, BT 13–5)
1961–62—Ohio State (26–2, BT 13–1)	1979-80—Indiana (21-8, BT 13-5)

b-Joined Conference in 1912-13 season

c-Started basketball competition in 1917-18

d-Missed 1905, 1906, 1907 and 1929 seasons

e-Joined Conference in 1950-51 season

f-Missed 1905, 1906 and 1907 season

g—Didn't compete in 1944–45 seasons, dropped out of Conference after 1945–46 season

<sup>\*</sup>Minnesota's forfeit to 0-27 in 1976-77 not reflected in above totals.

## **BIG TEN INDIVIDUAL RECORDS**

Most Points Scored in Single Season	552	Rick Mount (Purdue) 1970 (14 Games)
Most Points Scored in Single Game	61	Rick Mount (Purdue) vs. Iowa 2-28-1970
Most Field Goals in Single Season	221	Rick Mount (Purdue) 1970 (14 Games)
Most Field Goals in Single Game	27	Rick Mount (Purdue) vs. Iowa 2-28-1970
Most Free Throws in Single Season	179	Terry Dischinger (Purdue) 1962 (14 Games)
Most Free Throws in Single Game	25	Don Schlundt (Indiana) vs. Ohio State 3-5-1955
Best Field Goal Percentage in Single Season (100 or more attempts)	678	Jerry Lucas (Ohio State)1962 (122 of 180)
Best Field Goal Percentage in Single Game (12 or more attempts)	1.000	George Faerber (Purdue) vs. Iowa 3-13-1971 (12 of 12) Ron Charles (MSU) vs. Michigan 1-24-80 (12 of 12)
Best Free Throw Percentage in Single Season (35 or more attempts)	.923	Jon McGlocklin (Indiana) 1965 (36 of 39) Rick Ford (Indiana) 1970 (60 of 65)
Best Free Throw Percentage in Single Game (16 or more attempts)	1.000	Larry Siegfried (Ohio State) vs. Purdue 3-7-1959 (16 of 16)
Most Consecutive Free Throws	34	Glenn Vidnovic (Iowa) 1969 Jerry Sichting (Purdue) 1978–79 (28 in 1979)
Most Free Throw Attempts in Single Season	215	Terry Dischinger (Purdue) 1962 (14 Games)
Most Free Throw Attempts in Single Game	30	Don Schlundt (Indiana) vs. Ohio state 3-5-1955
Most Field Goal Attempts in Single Season	435	Rick Mount (Purdue) 1970 (14 Games)
Most Field Goal Attempts in Single Game	48	Jimmy Rayl (Indiana) vs. Michigan State 2-23-1963
Most Personal Fouls in Single Season	64	Jim Clinton (Wisconsin) 1951 (14 Games)
Most Rebounds in Single Season	256	Horace Walker (Michigan State) 1960 (14 Games)
Most Points in College Career (20 or more games)	1477	Mychal Thompson (Minnesota) 1975-78



Mike Kreklow drives the baseline.

## **BIG TEN TEAM RECORDS**

Most Points Single Season	1441	lowa, 1969-70 (14 Games)
Most Points Single Game	128	Michigan vs. Purdue (Feb. 19, 1966)
Most Points Losing Team Single Game	111	Purdue vs. Iowa (Feb. 11, 1974)
Most Points by Two Teams Single Game	223	lowa (112) vs. Purdue (111)
Most Field Goals Single Season	559	lowa 1970 (14 Games)
Most Field Goals Single Game	52	Michigan vs. Purdue (Feb. 19, 1966)
Most Field Goals by Two Teams Single Game	90	Purdue (48) vs. Mighican (42) (Jan. 31, 1970)
Most Free Throws Single Season	376	Ohio State 1956 (14 Games)
Most Free Throws Single Game	43	Indiana vs. Michigan (Jan. 3, 1955)
Most Free Throws by Two Teams Single Game	73	Indiana (42) vs. Purdue (31) (Jan. 19, 1953)
Best Field Goal Percentage Single Season	.547	Ohio State 1970 (490 of 896)
Best Field Goal Percentage Single Game	.723	Minnesota vs. Iowa (34 of 47) (Jan. 25, 1960)
Most Field Goal Attempts Single Season	1230	Michigan State 1964 (14 Games)
Most Field Goal Attempts Single Game	114	Indiana vs. Purdue (Feb. 23, 1953)
Most Field Goal Attempts by Two Teams Single Game	207	Wisconsin (113) vs. Michigan St. (94) (Jan. 6, 1964)
Best Free Throw Percentage Single Season	.806	Purdue 1969 (307 of 381)
Best Free Throw Percentage Single Game	1.000	Purdue vs. Wisconsin (25 of 25) (Feb. 7, 1976) Northwestern vs. Michigan State (24 of 24) (Jan. 27, 1977) Wisconsin vs. Purdue (22 of 22) (Feb. 7, 1976) Minnesota vs. Ohio State (21 of 21) (Jan. 19, 1974) Northwestern vs. Ohio State (16 of 16) (Feb. 2, 1974)
Most Free Throw Attempts Single Season	549	Minnesota 1954 (14 Games)
Most Free Throw Attempts Single Game	65	Purdue vs. Michigan (Mar. 2, 1953)
Most Free Throw Attempts by Two Teams Single Game	106	Purdue (65) vs. Michigan (41) (Mar. 2, 1953)
Most Personal Fouls Single Season	403	Indiana 1952 (14 Games)
Most Personal Fouls Single Game	41	Michigan State vs. Northwestern (Feb. 2, 1952)
Most Consecutive Victories (Conference)	37	Indiana (1-1974, 18-1975, 18-1976)
Most Consecutive Victories (All Games)	34	Indiana (3-1974, 31-1975)



Greg Dandridge controls the offense.

## 1980-81 BIG TEN NON-CONFERENCE BASKETBALL SCHEDULE

## **NOVEMBER**

28—Chicago Circle at NORTHWESTERN

29—Loyola (CA) at ILLINOIS
Ball State at INDIANA
IOWA at Northern Illinois
Eastern Michigan at MICHIGAN
North Dakota State at MINNESOTA
Cleveland State at 0HIO STATE
Colorado State at PURDUF

#### **DECEMBER**

1—Murray State at INDIANA
Detroit at IOWA
Colorado State at NORTHWESTERN
Loyola (CA) at PURDUE
WISCONSIN at Alabama

2-Florida State at MINNESOTA

3—MICHIGAN at Kansas OHIO STATE at Kentucky

4-MICHIGAN STATE at Long Beach State

5-MINNESOTA at Loyola (Chi.) Cornell at NORTHWESTERN

6—Texas Christian at ILLINOIS
Kentucky at INDIANA
Arkansas at MICHIGAN
MICHIGAN STATE at Fullerton State
Colgate at OHIO STATE
PURDUE at Tennessee

8—Kent State at MICHIGAN PURDUE at Butler

9—INDIANA at Notre Dame Nevada-Reno at IOWA Ball State at WISCONSIN

10—ILLINOIS at Missouri

11-Oklahoma at PURDUE

12—Eastern Michigan at MICHIGAN STATE

·13—ILLINOIS at Marquette
IOWA at Drake
MICHIGAN at Dayton
SIU-Edwardsville at NORTHWESTERN
PURDUE at Providence

15-Oral Roberts at INDIANA

16—MICHIGAN STATE at Brigham Young South Alabama at OHIO STATE

17-Marquette at MINNESOTA

20—INDIANA at North Carolina Iowa State at IOWA Western Michigan at MICHIGAN OHIO STATE at Arizona State

22—MINNESOTA at Louisville
PURDUE at Tulsa
Texas Southern at WISCONSIN

23—INDIANA at Kansas State Princeton at OHIO STATE

27-St. Joseph's at MICHIGAN STATE

30—Northern Iowa at IOWA MICHIGAN at Detroit West Virginia at OHIO STATE

31—Central Michigan at WISCONSIN

## **JANUARY**

3—SIU-Edwardsville at ILLINOIS
Wisconsin-Eau Claire at IOWA
MICHIGAN vs. Northern Michigan (at
Detroit)

19—Bowling Green at OHIO STATE

25-0HIO STATE at Virginia

## MARCH

10-Marquette at WISCONSIN

## 1980-81 BIG TEN TOURNAMENT BASKETBALL SCHEDULE

#### NOVEMBER

28-29 SPARTAN TIP-0FF
Central Michigan, Detroit
Michigan State, Western Michigan

## **DECEMBER**

5-6 WISCONSIN INVITATIONAL Eastern Michigan, Kentucky State Wisconsin, Wisconsin-Green Bay

12–13 FIRST UNION INVITATIONAL
Davidson, North Carolina Charlotte
Texas A&M, Wisconsin
INDIANA CLASSIC
Alcorn State, Baylor, California, Indiana

19-20 VOLUNTEER CLASSIC
Brigham Young, Illinois, Iona
Tennessee
CHICAGOLAND CAGE CLASSIC
DePaul, Loyola (Chi.), Northern
Illinois, Northwestern
INDUSTRIAL NATIONAL CLASSIC
Michigan State, Providence

Utah State, Washington

26-27 GATOR BOWL

Florida, Georgia Tech Jacksonville, Purdue ILLINI CLASSIC Bradley, Illinois, Ohio University Oklahoma PILLSBURY CLASSIC Minnesota, Texas Tech Yale, Washington

27-29 FAR WEST CLASSIC
Cal State-Fullerton, Drake
Northwestern, Oregon, Oregon State
Princeton, Rhode Island, Utah

27-30 RAINBOW CLASSIC Clemson, Hawaii, Indiana Louisiana Tech, Loyola (CA), Marquette Pan American, Rutgers

29-30 WINSTON TIRE CLASSIC Louisville, Minnesota North Carolina, Southern California

2200-3K1A007-80

## 1981 BIG TEN BASKETBALL SCHEDULE

(Conference Games Only)

#### JANUARY 8

Illinois at Northwestern Michigan at Purdue Michigan State at Indiana Ohio State at Iowa Wisconsin at Minnesota

## **JANUARY 10**

Illinois at Indiana Michigan at Minnesota Michigan State at Iowa Ohio State at Purdue Wisconsin at Northwestern

## **JANUARY 15**

Indiana at Michigan Iowa at Wisconsin Minnesota at Michigan State Northwestern at Ohio State Purdue at Illinois

## **JANUARY 17**

Indiana at Ohio State Iowa at Michigan Minnesota at Illinois Northwestern at Michigan State Purdue at Wisconsin

#### JANUARY 22

Illinois at Michigan Iowa at Indiana Michigan State at Wisconsin Northwestern at Purdue Ohio State at Minnesota

## **JANUARY 24**

Indiana at Northwestern Michigan at Ohio State Michigan State at Purdue Minnesota at Iowa Wisconsin at Illinois

## JANUARY 29

Illinois at Michigan State Indiana at Minnesota Michigan at Northwestern Purdue at Iowa Wisconsin at Ohio State

## **JANUARY 31**

Iowa at Illinois Michigan at Wisconsin Northwestern at Minnesota Ohio State at Michigan State Purdue at Indiana

## **FEBRUARY 5**

Iowa at Northwestern Michigan State at Michigan Minnesota at Purdue Ohio State at Illinois Wisconsin at Indiana

## **FEBRUARY 7**

Illinois at Iowa Indiana at Purdue Michigan State at Ohio State Minnesota at Northwestern Wisconsin at Michigan

#### **FEBRUARY 12**

Illinois at Wisconsin Iowa at Minnesota Northwestern at Indiana Ohio State at Michigan Purdue at Michigan State

## **FEBRUARY 14**

Illinois at Ohio State Indiana at Wisconsin Michigan at Michigan State Northwestern at Iowa Purdue at Minnesota

## **FEBRUARY 19**

Indiana at Iowa Michigan at Illinois Minnesota at Ohio State Purdue at Northwestern Wisconsin at Michigan State

#### **FEBRUARY 21**

Iowa at Purdue Michigan State at Illinois Minnesota at Indiana Northwestern at Michigan Ohio State at Wisconsin

## **FERRUARY 26**

Illinois at Minnesota Michigan at Iowa Michigan State at Northwestern Ohio State at Indiana Wisconsin at Purdue

## **FEBRUARY 28**

Illinois at Purdue Michigan at Indiana Michigan State at Minnesota Ohio State at Northwestern Wisconsin at Iowa

## MARCH 5

Indiana at Illinois Iowa at Michigan State Minnesota at Michigan Northwestern at Wisconsin Purdue at Ohio State

## MARCH 7

Indiana at Michigan State Iowa at Ohio State Minnesota at Wisconsin Northwestern at Illinois Purdue at Michigan

## 1980-81 WISCONSIN BASKETBALL SCHEDULE

Day	Date		Opponent	Time	
Monday	December		at Alabama	7:30 p.m.	
Friday	December	5	Wisconsin Invitational vs.		
			Kentucky State	9:00 p.m.	
Saturday	December	6	Wisconsin Invitational vs. UW-		
			Green Bay or Eastern	7:00 or	
			Michigan	9:00 p.m.	
Tuesday	December	9	Ball State	7:35 p.m.	
Friday	December	12	at First Union Invitational vs.		
			Davidson	6:00 p.m.	
Saturday	December	13	at First Union Invitational vs.		
			North Carolina Charlotte or	6:00 or	
			Texas A & M	8:00 p.m.	
Monday	December	22	Texas Southern	7:35 p.m.	
Wednesday	December	31	Central Michigan	7:35 p.m.	
Thursday	January	8		8:05 p.m.	
Saturday	January	10	at Northwestern	7:35 p.m.	
Thursday	January	15	lowa	7:35 p.m.	
Saturday	January	17	Purdue	1:35 p.m.	
Thursday	January	22	Michigan State	7:35 p.m.	
Saturday	January	24	at Illinois	3:05 p.m.	
Thursday	January	29		7:10 p.m.	
Saturday	January	31	Michigan	1:35 p.m.	
Thursday	February	5	at Indiana	6:35 p.m.	
Saturday	February	7	at Michigan	3:05 p.m.	
Thursday	February	12	Illinois	7:35 p.m.	
Saturday	February	14		1:35 p.m.	
Thursday	February	19		7:05 p.m.	
Saturday	February	21	Ohio State	1:35 p.m.	
Thursday	February	26		6:35 p.m.	
Saturday	February	28	at Iowa	3:05 p.m.	
Thursday	March	5	Northwestern	7:35 p.m.	
Saturday	March	7	Minnesota	1:35 p.m.	
Tuesday	March	10		7:35 p.m.	
Thursday	March	12			
Friday	March	13			
Saturday	March	14			
Sunday	March	15			
Thursday	March	19			
Friday	March	20			
Saturday	March	21	Regional Finals of NCAA Tournament		
Saturday	March	28	NCAA Championship Semifinals at		
			Philadelphia, PA		
Monday	March	30	NCAA Championship Finals at Ph	iladelphia, PA	

All Game Times Listed at Central Standard Time Home Games in Red